# Monthly NTA statement



## Acorn Capital Investment Fund

#### Key company details

- ASX Code: ACQ/ACQO
- Listing Date: 1 May 2014
- Shares on issue: 50,820,001
- Options on issue: 50,820,000

#### Objective

The Objective is to create a diversified portfolio of listed microcap companies and then to invest opportunistically in unlisted entities that offer better relative value. The performance objective for ACQ is to outperform the S&P/ASX Small Ordinaries Accumulation Index over the medium to long term.

#### Investment philosophy

The investment philosophy is based on a belief that there are pricing inefficiencies amongst microcap companies due to a lack of readily available external research conducted on such entities.

Acorn Capital believes that through a research driven investment process the pricing inefficiencies that exist in both listed microcaps and unlisted microcaps can be exploited to earn returns superior to those available in the broader market.

Unlisted microcap opportunities must be of better relative value on a risk-adjusted basis to displace existing listed portfolio investments in the corresponding sector.

#### Strategy

- Research-driven stock selection
- Economic sector diversified
- Style agnostic
- Long term investor
- Create diversified portfolios to reduce volatility

#### **Company profile**

Acorn Capital Investment Fund Limited provides investors with an opportunity to invest in a diversified portfolio of listed and unlisted microcap companies.

#### Manager profile

Established in 1998 Acorn Capital is a specialist Australian microcap manager.

## Net Tangible Asset Backing Per Ordinary Share (all figures unaudited)

NTA before any tax effect	0.9112
NTA after tax excluding tax liability on unrealised gains	0.9200
NTA after tax	0.9330

NTA does not include the impact of any exercise of the 50,820,000 outstanding ACQO options.

#### Performance (April 2015) (all figures unaudited)

In April ACQ recorded performance of 0.56%<sup>1</sup>. The ACQ share price increased from \$0.76 to \$0.77. The exchange traded options, ACQO last traded in April at \$0.001.

Period	1 month	3 months	6 months	FY15	Since inception <sup>2</sup>
ACQ <sup>1</sup>	+0.56%	+7.63%	-2.65%	-6.44%	-5.05%
Acorn Capital / SIRCA Microcap Acc Index <sup>3</sup>	+1.94%	+7.90%	+3.32%	+2.73%	+1.32%
S&P/ASX Small Ords Acc Index	+1.66%	+8.10%	+5.41%	+6.40%	+5.31%
All Ords Acc Index	-1.47%	+5.39%	+7.14%	+11.06%	+10.16%

1. Portfolio performance is post all operating expenses, excluding management fees, taxes and initial IPO and placement commissions. Performance has not been grossed up for franking credits received by shareholders

2. Inception is 1 May 2014

3. Acorn Capital / SIRCA Microcap Accumulation Index data is verified 3 months in arrears by SIRCA ('Securities Industry Research Centre of Asia-Pacific')



S&P/ASX Small Ords Acc Index

All Ords Acc Index

#### **Contact Details**

Acorn Capital Investment Fund Limited ACN 167 595 897

#### Address

Level 12, 90 Collins Street Melbourne 3000 VIC Australia Website acorncapital.com.au/acq.html Email info@acorncapital.com.au Telephone +61 3 9639 0522 Facsimile +61 3 9639 0515

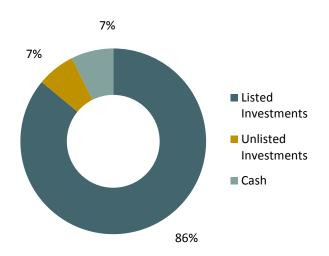
Important Notice: Acorn Capital Investment Fund Limited ACN 167 595 897 (ACQ) has prepared the information in this announcement. This announcement has been prepared for the purposes of providing general information only and does not constitute an offer, invitation, solicitation or recommendation with respect to the purchase or sale of any securities in ACQ, nor does it constitute financial product or investment advice nor take into account your investment objectives, taxation situation, financial situation or needs. An investor must not act on the basis of any matter contained in this announcement in making an investment decision but must make its own assessment of ACQ and conduct its own investigations and analysis. Past performance is not a reliable indicator of future performance.

## Month in Review

During this month Acorn Capital has had over 93 meetings with the management of microcap companies.

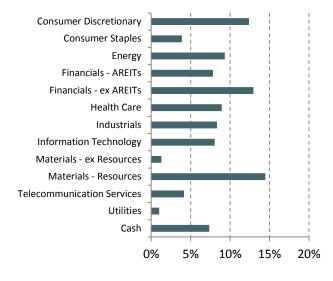
## **Portfolio Profile**

As at 30 April 2015 ACQ had 86%, 7% and 7% in listed investments, unlisted investments and cash, respectively.



## **Industry Weight**

As at 30 April 2015, the ACQ investment portfolio had the following industry weights:



#### **Top 10 Stocks**

The ACQ Investment Portfolio held 90 stocks as at 30 April 2015. Top 10 largest stock holdings within the ACQ Investment Portfolio are:

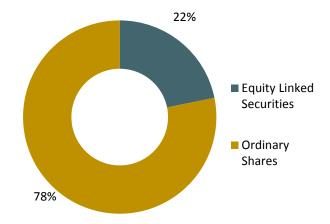
Company	Portfolio Weight as at 30 April 2015
1. Servcorp	4.94%
2. Amaysim Australia	3.36%
3. Capitol Health	2.47%
4. Generation Healthcare	2.45%
5. Orocobre	2.10%
6. Nimble Money	2.03%
7. Shine Corporate	2.00%
8. IMF Bentham	1.99%
9. Drillsearch Energy	1.89%
10. iProperty Group	1.82%

## **Further Information**

Benchmark	S&P/ASX Small Ords Accumulation Index
ACQ Market Capitalisation (30 April 2015)	\$39.1 million
Options on issue	50,820,000
Exercise price of Options	\$1.00
Last date options can be exercised	24 October 2015

#### **Investment Instrument**

Unlisted investments can be classified by the type of investment instrument as follows:



1. Equity Linked Securities include convertible debt, debt with attaching warrants, options or shares and such similar instruments

Listed and unlisted investments are revalued in accordance with policies adopted by the Board of ACQ.



## **Corporate Directory**

Directors

John Steven (Chairman)

David Trude

Judith Smith

Robert Brown

Barry Fairley

## **Company Secretary**

Matthew Sheehan

Manager Investment Team	anager Investment Team	
Robert Routley	David Ransom	
Matthew Sheehan	Karina Bader	
Tony Pearce	Kylie Molinaro	
Robert Bruce	Cameron Petricevic	
Xing Zhang	Ben Dalling	

## **Investment Manager**

Acorn Capital Limited

Level 12, 90 Collins Street

Melbourne VIC 3000

AFSL: 227605

Telephone: (03) 9639 0522

Facsimile: (03) 9369 0515

## Share Registry

Computershare Investor Services Pty Ltd

Yarra Falls, 452 Johnston Street

Abbotsford VIC 3067

Telephone: 1300 850 505

Facsimile: 03 9473 2500

## Auditor

Ernst & Young Level 23, 8 Exhibition Street Melbourne VIC 3000

## **Registered Office**

Level 12, 90 Collins Street Melbourne VIC 3000 Telephone: (03) 9639 0522 Facsimile: (03) 9369 0515