Monthly NTA statement



Acorn Capital Investment Fund

Key company details

ASX Code: ACQ/ACQO Listing Date: 1 May 2014 Shares on issue: 50,820,001 Options on issue: 50,820,000

Objective

The Objective is to create a diversified portfolio of listed microcap companies and then to invest opportunistically in unlisted entities that offer better relative value. The performance objective for ACQ is to outperform the S&P/ASX Small Ordinaries Accumulation Index over the medium to long term.

Investment philosophy

The investment philosophy is based on a belief that there are pricing inefficiencies amongst microcap companies due to a lack of readily available external research conducted on such

Acorn Capital believes that through a research driven investment process the pricing inefficiencies that exist in both listed microcaps and unlisted microcaps can be exploited to earn returns superior to those available in the broader market.

Unlisted microcap opportunities must be of better relative value on a risk-adjusted basis to displace existing listed portfolio investments in the corresponding sector.

Strategy

- Research-driven stock selection
- Economic sector diversified
- Style agnostic
- Long term investor
- Create diversified portfolios to reduce volatility

Company profile

Acorn Capital Investment Fund Limited provides investors with an opportunity to invest in a diversified portfolio of listed and unlisted microcap companies.

Manager profile

Established in 1998 Acorn Capital is a specialist Australian microcap manager.

Net Tangible Asset Backing Per Ordinary Share (all figures unaudited)

NTA before any tax effect	0.8981
NTA after tax excluding tax liability on unrealised gains	0.9116
NTA after tax	0.9280

NTA does not include the impact of any exercise of the 50,820,000 outstanding ACQO options.

Performance (July 2015)

(all figures unaudited)

In July ACQ recorded performance of 0.77% The ACQ share price increased from \$0.700 to \$0.740. The exchange traded options, ACQO last traded in July at \$0.001.

Period	1 month	3 months	6 months	FY16	Since inception ²
ACQ 1	+0.77%	-1.17%	+6.36%	+0.77%	-6.16%
Acorn Capital / SIRCA Microcap Acc Index ³	+1.68%	-0.48%	+7.38%	+1.68%	+0.83%
S&P/ASX Small Ords Acc Index	+1.56%	-4.13%	+3.63%	+1.56%	+0.95%
All Ords Acc Index	+4.23%	-0.82%	+4.53%	+4.23%	+9.25%

- 1. Portfolio performance is post all operating expenses, excluding management fees, taxes and initial IPO and placement commissions. Performance has not been grossed up for franking credits received by shareholders
- 2. Inception is 1 May 2014
- 3. Acorn Capital / SIRCA Microcap Accumulation Index data is verified 3 months in arrears by SIRCA ('Securities Industry Research Centre of Asia-Pacific')



■ ACQ

- Acorn Capital SIRCA Microcap Acc Index
- S&P/ASX Small Ords Acc Index
- All Ords Acc Index

Contact Details

Acorn Capital Investment Fund Limited ACN 167 595 897

Address

Level 12, 90 Collins Street Melbourne 3000 VIC Australia Website

acorncapital.com.au/acq.html **Email**

+61 3 9639 0522

Telephone

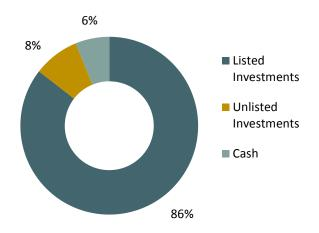
Facsimile info@acorncapital.com.au +61 3 9639 0515

Month in Review

During this month Acorn Capital has had over 171 meetings with the management of microcap companies.

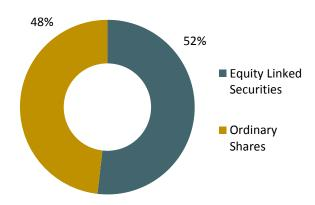
Portfolio Profile

As at 31 July 2015 ACQ had 86%, 8% and 6% in listed investments, unlisted investments and cash, respectively.



Investment Instrument

Unlisted investments can be classified by the type of investment instrument as follows:

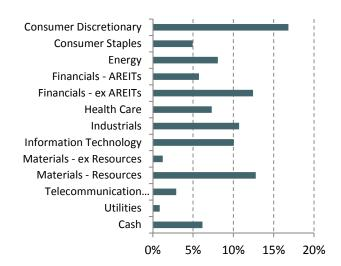


1. Equity Linked Securities include convertible debt, debt with attaching warrants, options or shares and such similar instruments

Listed and unlisted investments are revalued in accordance with policies adopted by the Board of ACQ.

Industry Weight

As at 31 July 2015, the ACQ investment portfolio had the following industry weights:



Top 10 Stocks

The ACQ Investment Portfolio held 93 stocks as at 31 July 2015. Top 10 largest stock holdings within the ACQ Investment Portfolio are:

Company	Portfolio Weight as at 31 July 2015
1. Servcorp	4.42%
2. RedBubble	4.13%
3. Burson Group	2.52%
4. Hub24	2.14%
5. SUB161	1.94%
6. Orocobre	1.93%
7. QMS Media	1.90%
8. Generation Healthcare	1.87%
9. IMF Bentham	1.76%
10. Freedom Foods Group	1.71%

Further Information

Benchmark	S&P/ASX Small Ords Accumulation Index		
ACQ Market Capitalisation (31 July 2015)	\$37.6 million		
Options on issue	50,820,000		
Exercise price of Options	\$1.00		
Last date options can be exercised	24 October 2015		



Corporate Directory

Directors

John Steven (Chairman)

David Trude
Judith Smith
Robert Brown

Barry Fairley

Company Secretary

Matthew Sheehan

Manager Investment Team

Robert Routley David Ransom

Matthew Sheehan Karina Bader

Tony Pearce Kylie Molinaro

Cameron Petricevic

Xing Zhang Ben Dalling

Investment Manager

Robert Bruce

Acorn Capital Limited

Level 12, 90 Collins Street

Melbourne VIC 3000

AFSL: 227605

Telephone: (03) 9639 0522 Facsimile: (03) 9369 0515 **Share Registry**

Computershare Investor Services Pty Ltd

Yarra Falls, 452 Johnston Street

Abbotsford VIC 3067

Telephone: 1300 850 505 Facsimile: 03 9473 2500

Auditor

Ernst & Young

Level 23, 8 Exhibition Street

Melbourne VIC 3000

Registered Office

Level 12, 90 Collins Street

Melbourne VIC 3000

Telephone: (03) 9639 0522

Facsimile: (03) 9369 0515