

Brookfield Capital Management Limited ABN 32 094 936 866 Level 22, 135 King Street Sydney NSW 2000

Brookfield Prime Property Fund ARSN 110 096 663 GPO Box 172 Sydney NSW 2001 Tel +61 2 9322 2000 Fax +61 2 9322 2001 www.au.brookfield.com

ASX Announcement

24 February 2016

Brookfield Prime Property Fund (ASX: BPA) Half Year Results 2016

Brookfield Capital Management Limited (BCML) as Responsible Entity for Brookfield Prime Property Fund (the Fund) announces the Fund's interim results for the six month period to 31 December 2015.

During the period, the Fund took advantage of demand in the Melbourne property market to sell its 25% interest in Southern Cross East Tower and 50% interest in Southern Cross West Tower for prices well above book value.

This enabled the Fund to pay a special distribution to investors of \$2.50 per unit or 35% of the Fund's 30 June 2015 net asset value, partially repay its senior debt facility and repay in full its subordinated debt facility.

Key financial results include:

- net profit of \$111.1 million (31 December 2014: \$3.4 million);
- net assets of \$345.9 million (30 June 2015: \$352.9 million) or \$7.06 per unit (30 June 2015: \$7.20);
- total revenue and other income of \$145.3 million (31 December 2014: \$37.0 million);
- earnings per unit of \$2.27 (31 December 2014: 6.88 cents);
- cash and cash equivalents of \$76.9 million (30 June 2015: \$17.1 million);
- portfolio value of \$622.5 million (30 June 2015: \$950.2 million or \$615.0 million excluding Southern Cross East Tower and Southern Cross West Tower); and
- loan (total debt) to value ratio of 51% (30 June 2015: 60%)

Portfolio update

As at 31 December 2015, three properties remain in the portfolio. All three properties were externally valued as at 31 December 2015 resulting in an increase in value of the property portfolio of 1.2% from \$615.0 million to \$622.5 million. Occupancy for the three remaining properties was 92% (30 June 2015: 92%) and weighted average lease expiry (WALE) by ownership and income was 3.4 years (30 June 2015: 4.0 years)

The Fund's property portfolio has benefited from yield compression during the period for quality assets.

Brookfield

A summary of the property valuations as at 31 December 2015 is as follows:

PROPERTY	LOCATION	FUND SHARE %	VALUATION TYPE	VALUE AT 31 DECEMBER 2015 \$M	VALUE AT 30 JUNE 2015 \$M
Ernst & Young Centre and 50 Goulburn Street	Sydney	50	External	292.5	287.0
American Express House	Sydney	100	External	165.0	158.0
108 St Georges Terrace	Perth	50	External	165.0	170.0
Total				622.5	615.0

Debt facility

BCML continues discussions with senior lenders to amend the existing debt facility. If agreed, it is proposed to use part of the Fund's current cash reserves to lower the senior facility and have the capacity to re-draw on the facility in future years to part fund capital expenditure if BCML considers it appropriate at the time.

Outlook and capital management

BCML presently intends to retain the remaining properties in Sydney and Perth. These properties have current or short term leasing risk and capital expenditure requirements. BCML is of the view that further value can be added through re-leasing and maximising operating performance; and will continue to reassess the properties and opportunities for the Fund.

Capital expenditure for the properties will be met from cash reserves, cash drawn from the debt facility and ongoing operating cashflow.

BCML believes that this strategy should facilitate an increase in distributions above current levels. Distributions are subject to amending the existing senior debt facility, the performance of the properties and market conditions. BCML will periodically assess potential distribution levels and advise unitholders accordingly.

Further information


Further information regarding the Fund's interim results is available in the 2016 Interim Report. Additionally, the financial report for the six month period to 31 December 2015 is available at www.au.brookfield.com. It is recommended that investors review these documents.

-ends-

Brookfield Customer Service

Ph: 1800 570 000





BROOKFIELD PRIME PROPERTY FUND

ARSN 110 096 663

Interim Report 2016

Responsible Entity Brookfield Capital Management Limited ACN 094 936 866 AFSL 223809

- Message from the Chairman Half Year Review Portfolio Analysis 1

- Property Analysis
 Condensed Consolidated Interim Statement
 of Profit or Loss and Other Comprehensive Income
 Condensed Consolidated Interim Statement of Financial Position
 Corporate Directory 9 10

Message from the Chairman

On behalf of the Board of Brookfield Capital Management Limited (BCML), enclosed is the Brookfield Prime Property Fund (Fund) interim financial results for the six month period to 31 December 2015.

During the period, the Fund took advantage of demand in the Melbourne property market to sell its 25% interest in Southern Cross East Tower and 50% interest in Southern Cross West Tower for prices well above book value.

This enabled the Fund to pay a special distribution to investors of \$2.50 per unit or 35% of the Fund's 30 June 2015 net asset value (NAV), partially repay its senior debt facility and repay in full its subordinated debt facility.

FINANCIAL RESULTS

The Fund reported a net profit of \$111.1 million for the period, compared to a net profit of \$3.4 million for the same period last year. The increase was largely due to the gain from the sale of the Fund's interests in Southern Cross East Tower and Southern Cross West Tower.

Key financial results as at 31 December 2015 include:

- net assets of \$345.9 million (30 June 2015: \$352.9 million);
- net assets per unit of \$7.06 per unit (30 June 2015: \$7.20);
- cash and cash equivalents of \$76.9 million (30 June 2015: \$17.1 million);
- portfolio value of \$622.5 million (30 June 2015: \$950.2 million or \$615.0 million excluding Southern Cross East Tower and Southern Cross West Tower); and
- loan (total debt) to value ratio of 51% (30 June 2015: 60%).

Increases in total revenue and other income of \$145.3 million (31 December 2014: \$37.0 million) and earnings per unit of\$2.27 (31 December 2014: 6.88 cents) were largely attributed to gains from the property sales.

PROPERTY PORTFOLIO

As at 31 December 2015 three properties remain in the portfolio. All three properties were externally valued as at 31 December 2015, resulting in an increase in value of 1.2% from \$615.0 million to \$622.5 million. Occupancy for the three remaining properties was 92% (30 June 2015: 92%) and weighted average lease expiry (WALE) by ownership and income was 3.4 years (30 June 2015: 4.0 years).

DEBT

During the period, the full balance of Brookfield's subordinated debt facility of \$60.3 million was repaid and the senior bank debt facility was partially repaid by \$201.1 million. As at 31 December 2015, the senior debt facility balance was \$317.5 million.

BCML is in discussions with senior lenders to amend the existing facility. If agreed, it is proposed to lower the senior debt facility and to have the capacity to re-draw on the facility in future years to part fund capital expenditure requirements should BCML consider that to be appropriate at the time.

BCML will advise further if and when amendments to the senior debt facility have been agreed.

OUTLOOK AND CAPITAL MANAGEMENT


BCML presently intends to retain the remaining properties in Sydney and Perth. These properties have current or short term leasing risk and capital expenditure requirements and BCML is of the view that further value can be added through re-leasing and maximising operating performance. BCML will continue to re-assess the properties and opportunities for the Fund.

Capital expenditure for the properties will be met from cash reserves, cash drawn from the debt facility and ongoing operating cashflow.

BCML believes that this strategy should facilitate an increase in distributions above recent levels. Distributions will be subject to amending the existing senior debt facility, the performance of the properties and market conditions. BCML will periodically assess potential distribution levels and advise unitholders accordingly.

On behalf of the Board, thank you for your ongoing support.

F. Allan McDonald, Independent Chairman



Half Year in Review

Brookfield Capital Management Limited (BCML), the Responsible Entity of Brookfield Prime Property Fund (Fund) provides a review of the half year ended 31 December 2015.

MOVEMENT IN NET ASSETS

Underlying net assets of the Fund was \$7.06 per unit at 31 December 2015 compared to \$7.20 per unit at 30 June 2015.

EARNINGS

Net profit for the current period was \$111.1 million (31 December 2014: \$3.4 million) and reflects the gain on sale of the Fund's 25% share in Southern Cross East Tower and 50% share in Southern Cross West Tower.

DISTRIBUTIONS

During the period, the Fund paid \$123.6 million in distributions including a cash distribution of \$122.6 million or \$2.50 per unit from net sale proceeds paid on 30 December 2015.

PROPERTY PORTFOLIO

As at 31 December 2015, three properties remain in the Fund's portfolio. All three properties were externally valued at 31 December 2015 resulting in an increase in portfolio value from 30 June 2015 of 1.2%.

In arriving at an opinion of value, the external valuations considered both the discounted cash flow (DCF) approach and capitalisation analysis. The DCF approach discounts the property's forecast net cash flow over a ten year investment period at a pre-selected hurdle rate of return. The methodology involves forward projection of a number of assumptions including capitalisation rates, discount rates, future rental rates, rental growth and time required to lease up vacant space.

The capitalisation analysis estimates the net income of the property on a fully leased basis and capitalises the net income in perpetuity at a capitalisation rate that reflects the nature, location and tenancy profile of the property compared to current market investment criteria. Adjustments are then made to the capital value of the property to allow for the costs required to lease existing and upcoming vacant space.

The Fund's property portfolio has benefited from the continued tightening of capitalisation rates for quality properties during the six month period to 31 December 2015. Recent comparable market transactions provide evidence that strong competition for quality properties combined with a low interest rate environment has lead to further yield compression for prime assets.

SUMMARY

PROPERTY	LOCATION	FUND SHARE %	VALUATION TYPE AT 31 DECEMBER 2015	VALUE AT 31 DECEMBER 2015 \$M	VALUE AT 30 JUNE 2015 \$M	% CHANGE 6 MTHS
Ernst & Young Centre and 50 Goulburn Street	Sydney	50	External	292.5	287.0	1.9
American Express House	Sydney	100	External	165.0	158.0	4.4
108 St Georges Terrace	Perth	50	External	165.0	170.0	-2.9
Total				622.5	615.0	1.2

In the six month period from 30 June 2015, portfolio occupancy for the three remaining properties was unchanged at 92%. The portfolio's vacancy rate is attributed to the 24% of vacant space at 108 St Georges Terrace, Perth.

The portfolio weighted average lease expiry (by ownership and income) for the three remaining properties declined from 4.0 to 3.4 years and reflects upcoming major lease expiries at the Ernst & Young Centre in December 2016 and American Express House in December 2018.

Ernst & Young Centre and 50 Goulburn Street, Sydney

During the period, the Ernst & Young Centre and 50 Goulburn Street properties recorded an increase of 1.9% in their combined value. Despite the upcoming risk associated with the major tenant's lease expiry in December 2016, the increase in value is due to continued capitalisation rate compression during the period as demand for quality assets from domestic and offshore capital continues.

Ernst & Young have provided their targeted staged vacate dates in 2016. This will facilitate ongoing discussions with prospective tenants about the early re-leasing of space. Extensive capital expenditure and incentives have been factored into the valuation of the property. The bulk of this expenditure will be incurred over the next three calendar years and will ensure that the property remains competitive in the leasing market.

During the period, the Fund paid \$123.6 million in distributions.

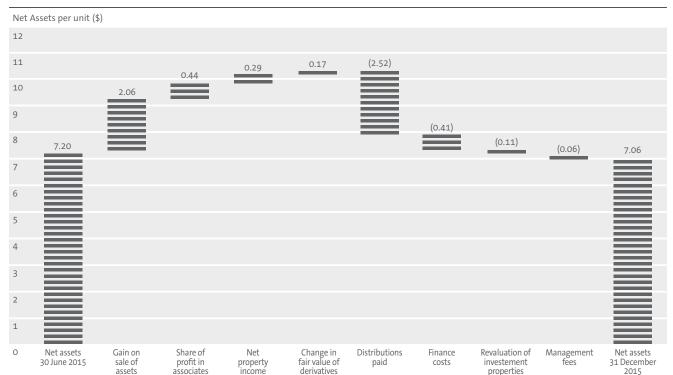
American Express House, Sydney

During the period, the value of American Express House increased by 4.4% as a result of continued capitalisation rate compression. The continued influence of overseas investors in the market competing with domestic capital and constrained net supply over the short to medium term has seen the continued increase in capital values for quality stock within the Sydney CBD market. The imminent cashflow risk from the near term expiry of the American Express lease in December 2018 has been captured within the December 2015 valuation of the asset.

108 St Georges Terrace, Perth

The global search for high yielding investments has extended to Perth with yields for Perth CBD properties' with strong lease profiles either stabilising or tightening over the period. Softer market rents and a more difficult leasing market has however applied downward pressure on the capital values for assets with shorter WALEs and/or existing vacancies.

NET ASSETS RECONCILIATION



Half Year in Review

108 St Georges Terrace offers investors a desirable WALE of 5.4 years and current passing rents at a rate that exceeds current market rents. The 2.9% decline in value over the period for 108 St Georges Terrace reflects the property's existing leasing risk associated with its current vacant space and upcoming lease expiries.

A comprehensive capital expenditure program and ongoing floor refurbishment will ensure the property remains competitive in a tighter leasing market. This will position the property to take advantage of tenants seeking to upgrade to higher grade space within the Perth CBD core. During the period, proactive leasing initiatives achieved a successful lease of 1,000 square metres of space for a 10 year term.

SUBORDINATED DEBT

The full balance of the Brookfield subordinated debt facility of \$60.3 million was repaid from net sale proceeds from Southern Cross East Tower and Southern Cross West Tower.

SENIOR DEBT

During the period, the senior bank debt facility was partially repaid by \$201.1 million. The senior debt facility balance as at 31 December 2015 was \$317.5 million. The senior debt facility is subject to a margin of 1.75% above average bid rate on Reuters BBSY (BBR).

BCML continues discussions with senior lenders to amend the existing facility. If agreed, it is proposed to lower the senior debt facility and have the capacity to re-draw on the facility to fund future capital expenditure requirements should BCML consider that to be appropriate at the time.

SWAPS

The Fund continues to pay a fixed rate of 5.88% on \$433.4 million under an interest rate swap until July 2016. BCML considered closing out the swap prior to July 2016 but is currently of the view that this is not in the best interests of investors.

FUND SNAPSHOT (as at 31 December 2015)

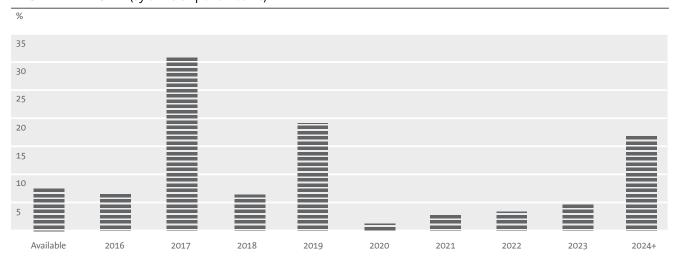
Market capitalisation	\$269.7 million
Funds under management	\$701.0 million
Listing date	15 September 2006
NTA per unit	\$7.06
Portfolio occupancy	92%
Portfolio weighted average lease term by income	3.4
Loan to value ratio	51%
Management fee	0.65% p.a. (excluding GST) of gross asset value
Performance fee	Tier 1–5%, Tier 2–15% (excluding GST) of benchmark¹ outperformance

Note:

1 UBS Commercial Property Accumulation (200) index.

Portfolio Analysis

LEASE EXPIRY PROFILE (by ownership and income)



GEOGRAPHIC ALLOCATION (by value)

73% New South Wales O 27% Western Australia



TENANCY MIX (by income)

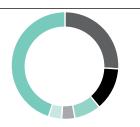
O 26% Ernst & Young **O** 13% American Express

8% South 32

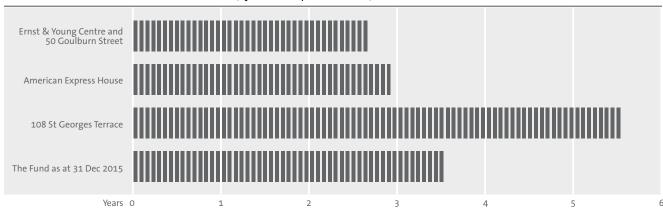
4% Link Market Services

4% Tabcorp

O 45% Other



WEIGHTED AVERAGE LEASE EXPIRY PROFILE (by ownership and income)



Property Analysis

PROPERTY DESCRIPTION

Ernst & Young Centre is a landmark commercial office tower within the southern periphery of the midtown precinct of the Sydney CBD. The property comprises a substantial lobby with two retail areas and 36 upper levels of office accommodation incorporating low, mid, high and sky rise. Surrounding the property is World Square Shopping Centre and public transport facilities.

50 Goulburn Street is an A-grade commercial building situated on the corner of George Street and Goulburn Street, incorporating ground floor, four levels of office accommodation, a small rooftop terrace and car parking for 28 vehicles. The property's services are integrated with the Ernst & Young Centre.

KEY FEATURES

Ownership (%)	50
Net lettable area – whole building (sqm)	67,810
Occupancy (%)	100
Weighted average lease expiry	
(years by income)	2.6
Acquisition date	May 2006

SUSTAINABILITY CREDENTIALS

NABERS Energy	\star	\star	\star	\star	1
NABERS Water		*	*	*	*
NABERS Indoor Environment Quality	\star	*	*	\star	*

VALUATION SUMMARY

External valuation (50%)	\$292.5 million
External valuation date	31 December 2015

TENANCY MIX (by income)

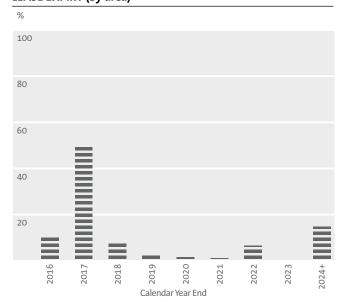
		Ernst & Young Link Market Services
0	7%	Tabcorp
0	5%	Austereo
	-01	D . I I CC

5% Parsons Brinckerhoff

O 28% Other



LEASE EXPIRY (by area)



Ernst & Young Centre and 50 Goulburn Street, Sydney



PROPERTY DESCRIPTION

American Express House is an A-grade commercial office building completed in late 2007. The property comprises 10 levels of commercial office, fully occupied by American Express, with ground floor retail and underground parking for 69 vehicles.

The property is located within the western corridor precinct of the Sydney CBD with frontage on Shelley Street. American Express House is proximate to Wynyard Railway Station and Bus Interchange, King Street Wharf public ferry terminal, and the retail and restaurants at King Street Wharf.

KEY FEATURES

Ownership (%)	100
Net lettable area – whole building (sqm)	14,969
Occupancy (%)	100
Weighted average lease expiry (years by income)	3.0
Acquisition date	December 2007*
*Date Practical Completion achieved.	

SUSTAINABILITY CREDENTIALS

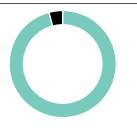
NABERS Energy	****
NABERS Water	****
NABERS Indoor Environment Quality	****

VALUATION SUMMARY

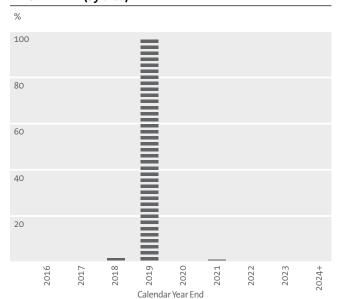
External Valuation (100%)	\$165.0 million
External Valuation date	31 December 2015

TENANCY MIX (by income)

95% American Express5% Other



LEASE EXPIRY (by area)



Note: The American Express lease expires on 31 December 2018.



American Express House, Sydney

Property Analysis

PROPERTY DESCRIPTION

108 St Georges Terrace is an A-grade, 52-level commercial office tower and includes the four-level heritage listed Palace building, comprising ground floor banking chamber with associated offices on the upper levels.

The property is prominently located on the corner of St Georges Terrace and William Street in the core of the Perth CBD and has expansive city views from the upper floors.

KEY FEATURES

Ownership (%)	50
Net lettable area – whole building (sqm)	38,548
Occupancy (%)	75.8
Weighted average lease expiry	
(years by income)	5.4
Acquisition date	July 2011

SUSTAINABILITY CREDENTIALS

NABERS Energy	**
NABERS Water	**
*The many and building our and in liberate a picture	

*The proposed building upgrade is likely to achieve a NABERS Energy Rating of 4.5 Stars to 5.0 Stars.

VALUATION SUMMARY

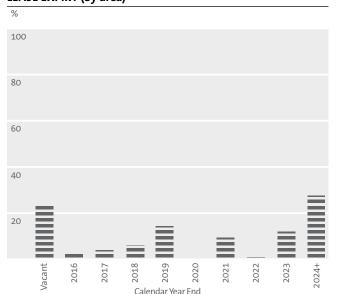
External Valuation (50%) \$165.0 million External Valuation date 31 December 2015

TENANCY MIX (by income)

27% South 3211% Quadrant Energy9% Norton Rose53% Other



LEASE EXPIRY (by area)



108 St Georges Terrace, Perth

Condensed Consolidated Interim Statement of Profit or Loss and Other Comprehensive Income

For the half year ended 31 December 2015

	CONSOLIDATED HALF YEAR ENDED 31 DECEMBER 2015 \$'000	CONSOLIDATED HALF YEAR ENDED 31 DECEMBER 2014 \$'000
Revenue and other income		
Property rental income	19,875	20,701
Share of net profit of investments accounted for using the equity method	21,384	16,006
Net gain on sale of assets	100,922	-
Net gain on revaluation of financial derivatives	2,997	-
Interest income	161	337
Other income	3	3
Total revenue and other income	145,342	37,047
Expenses		
Property expenses	5,812	5,564
Finance costs	20,289	20,898
Net loss on revaluation of investment properties	5,151	3,874
Management fees	2,811	3,104
Other expenses	196	235
Total expenses	34,259	33,675
Net profit for the period	111,083	3,372
Other comprehensive income		
Items that may be reclassified subsequently to profit or loss		
Change in cash flow hedge reserve	5,465	4,240
Change in fair value of available for sale financial assets	3	10
Other comprehensive income for the period	5,468	4,250
Total comprehensive income for the period	116,551	7,622
Net profit attributable to ordinary unitholders	111,083	3,372
Total comprehensive income attributable to ordinary unitholders	116,551	7,622
Earnings per unit		
Basic and diluted earnings per ordinary unit (cents)	226.57	6.88

The Condensed Consolidated Interim Statement of Profit or Loss and Other Comprehensive Income should be read in conjunction with the Notes to the Condensed Consolidated Interim Financial Statements, available at www.au.brookfield.com.

Condensed Consolidated Interim Statement of Financial Position

As at 31 December 2015

	CONSOLIDATED 31 DECEMBER 2015 \$'000	CONSOLIDATED 30 JUNE 2015 \$'000
Assets		
Current assets		
Cash and cash equivalents	76,884	17,117
Trade and other receivables	808	3,315
Total current assets	77,692	20,432
Non-current assets		
Investments properties	330,000	482,300
Investments accounted for using the equity method	293,356	463,758
Total non-current assets	623,356	946,058
Total assets	701,048	966,490
Liabilities		
Current liabilities		
Trade and other payables	28,085	24,722
Fair value of financial derivatives	9,500	17,962
Total current liabilities	37,585	42,684
Non-current liabilities		
Interest bearing liabilities	317,536	570,876
Total non-current liabilities	317,536	570,876
Total liabilities	355,121	613,560
Net assets	345,927	352,930
Equity		
Units on issue	179,474	302,047
Reserves	5,179	(289)
Undistributed losses	161,274	51,172
Total equity	345,927	352,930

The Condensed Consolidated Interim Statement of Financial Position should be read in conjunction with the Notes to the Condensed Consolidated Interim Financial Statements, available at www.au.brookfield.com.

Corporate Directory

Responsible Entity

Brookfield Capital Management Limited Level 22 135 King Street Sydney NSW 2000

Telephone: (02) 9322 2000 Facsimile: (02) 9322 2001

Directors

F. Allan McDonald Barbara Ward Shane Ross

Company Secretary

Neil Olofsson

Registered Office

Level 22 135 King Street Sydney NSW 2000 Telephone: (02) 9322 2000

Facsimile: (02) 9322 2001

Custodian

Brookfield Funds Management Limited Level 22 135 King Street Sydney NSW 2000

Stock Exchange

The Fund is listed on the Australian Securities Exchange (ASX Code: BPA). The Home Exchange is Sydney.

Auditor

Deloitte Touche Tohmatsu Grosvenor Place 225 George Street Sydney NSW 2000 Telephone: (02) 9322 7000 Facsimile: (02) 9322 7001

www.au.brookfield.com