

ASX Announcement Friday, 15 April 2016

March 2016 Quarterly Operations Report

1.0 Operations Review

1.1 Kangaluwi Copper Project

1.1.1 Court Case

The Company has received no further update regarding the written judgement on the appeal which was expected to be handed down on the 28th April 2015.

Court Case Background

The appeal hearing in the High Court of Lusaka referred to above is the appeal lodged by certain Zambian conservation groups against a decision of the Minister of Lands, Natural Resources and Environmental Protection on 17 January 2014 to allow the Company to develop its 100% owned Kangaluwi Copper Project in the Lower Zambezi National Park in Zambia. In the appeal the Zambian Government is the first respondent and Mwembeshi Resources Ltd, a wholly owned subsidiary of Zambezi, is the second respondent.

The decision of the Minister effectively allowed the Company to proceed with the developments of its 100% owned Kangaluwi Copper Project located in the Lower Zambezi National Park in Zambia.

On 6 February 2014 at the request of the Appellants, the Lusaka High Court granted an order, on an ex parte basis, for a stay of execution of the decision of the Minister to allow Zambezi to develop its Kangaluwi Copper Project.

The stay of execution remains in place pending the outcome of the appeal against the Minister's decision.

BERMUDA TRINITY HALL 43 CEDAR AVENUE HAMILTON HM12 BERMUDA

PLOT 5697 BEU CRESCENT KALUNDU LUSAKA

ZAMBIA



1.1.2 Project Background

Zambezi Resources Limited ("the Company") is an ASX listed Copper Exploration and Development Company focused on its 100% owned Kangaluwi Copper Project, 180 km east of Lusaka, Zambia. The project is covered by a 245 km² Mining Licence (ML 15547), issued on 16 March 2011 and valid for 25 years.

The project covers the copper deposits of Kangaluwi, Chisawa and Kalulu. Drilling carried out at these prospects lead to estimation and reporting of Mineral Resource estimates in July 2012 (Table 1). The Mineral Resource estimates were classified and reported in accordance with the JORC Code.

Table 1: Kangaluwi Copper Project Mineral Resource at 0.3% Cu Cut-off Grade

Resource Category	Tonnes (Mt)	Cu (%)
Indicated	18	0.58
Inferred	28	0.72
Total	46	0.67

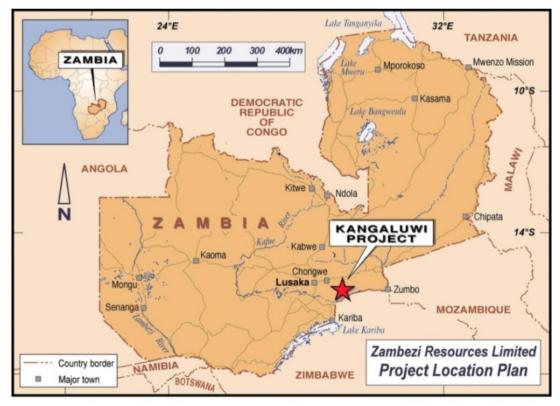


Figure 1: Kangaluwi Project Location Map



2.0 Corporate

2.1 Annual General Meeting

The Company held its 2015 Annual General Meeting on the 12th February 2016. All resolutions before the meeting were passed.

2.1 Change of Board

As announced by the Company on 4th March 2016, Mr Frank Vanspeybroeck resigned from the Company for personal reasons. He has been replaced by Mr Greg Bittar as Non-Executive Director and Mr Marinko Vidovich has been appointed as Managing Director.

3.0 Tenements

- 3.1 Mwembeshi Resources (a wholly owned Subsidiary of Zambezi Resources Limited)
 - Large Scale Mining Licence Kangaluwi 15547-HQ-LML for a period of 25 years.

3.2 Cheowa Resources (Incorporated Joint Venture – Zambezi 49% and Glencore 51%)

There are three licences held under Cheowa Resources:

- Chalimbana 13170-HQ-LPL
- Chayinda 13171-HQ-LPL
- Cheowa 8573-HQ-LPL



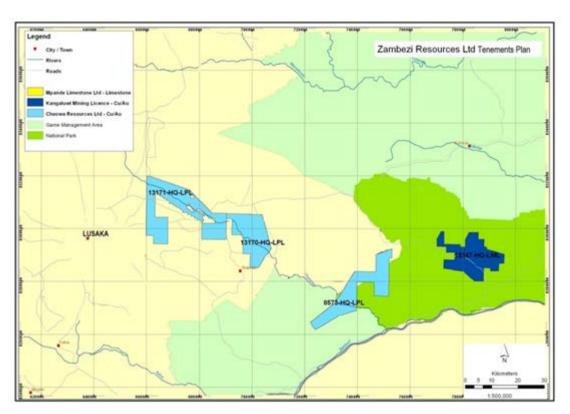


Figure 2: Tenement Map

4.0 Competent Persons Statement

The information in this report relating to Mineral Resources was compiled by Mr Dean Carville who is a Member of the Australasian Institute of Mining and Metallurgy. Mr Carville is a full-time employee of AMC Consultants Pty Ltd and has sufficient experience relevant to the style of mineralisation and type of deposit under consideration and to the activity which he is undertaking to qualify as a Competent Person as defined by the 2012 Australasian Code for the reporting of Exploration Results, Mineral Resources and Ore Reserves (JORC Code) 2012 Edition. Mr Carville consents to the inclusion of this information in the form and context in which it appears.

The information in this announcement that relates to Exploration Results is based on information compiled by Robert McPherson, Consultant – Geology, Zambia. Robert McPherson is contracted as a Geologist for Zambezi Resources and is also a member of the Australasian Institute of Mining and Metallurgy and has sufficient experience which is relevant to the style of mineralisation and type of deposit under consideration and to the activity which he is undertaking to qualify as a Competent Person as defined by the 2012 Australasian Code for the reporting of Exploration Results, Mineral Resources and Ore Reserves (JORC Code) 2012 Edition. Robert McPherson consents to the inclusion in the report of the matters based on his information in the form and context in which it appears.

Zambezi Resources Limited Tel: +61 8 6555 1879 Email: info@zambeziresources.com

Rule 5.5

Quarter ended ("current quarter")

Appendix 5B

Mining exploration entity and oil and gas exploration entity quarterly report

Introduced 01/07/96 Origin Appendix 8 Amended 01/07/97, 01/07/98, 30/09/01, 01/06/10, 17/12/10, 01/05/2013

Name of entity

ARBN

ZAMBEZI RESOURCES LIMITED

124 462 826 (Foreign Company)		31 MARCH 2016		
Со	nsolidated statement of cash flows			
Cash	flows related to operating activities	Current quarter \$A'ooo	Year to date (12 months) \$A'ooo	
1.1	Receipts from product sales and related debtors	-		
1.2	Payments for (a) exploration & evaluation (b) development (c) production	(139) - -	(854	
	(d) admin/corporate	(95)	(705	
1.3 1.4	Dividends received Interest and other items of a similar nature received	-		
1.5	Interest and other costs of finance paid	-		
ı.6	Income taxes paid	-		
1.7	Other (VAT & GST Refunds)	-		
	Net Operating Cash Flows	(234)	(1559	
1.8	Cash flows related to investing activities Payment for purchases of: (a) prospects (b) equity investments (c) other fixed assets	-		
.9	Proceeds from sale of: (a) prospects (b) equity investments (c) other fixed assets	-	111	
.10	Loans to other entities	-		
.11	Loans repaid by other entities	-		
.12	Other (provide details if material)	-		
	Net investing cash flows	-	111	
1.13	Total operating and investing cash flows (carried forward)	(234)	(445	

+ See chapter 19 for defined terms.

Appendix 5B Mining exploration entity and oil and gas exploration entity quarterly report

1.13	Total operating and investing cash flows		
	(brought forward)	(234)	(445)
	Cash flows related to financing activities		
1.14	Proceeds from issues of shares, options, etc.	-	132
1.15	Proceeds from sale of forfeited shares	-	-
1.16	Proceeds from borrowings	-	200
1.17	Repayment of borrowings	-	-
1.18	Dividends paid	-	-
1.19	Other (provide details if material)	12	147
	Net financing cash flows	12	479
	Net increase (decrease) in cash held	(222)	34
		()	JΤ
1.20	Cash at beginning of quarter/year to date	408	152
1.21	Exchange rate adjustments to item 1.20	-	-
1.22	Cash at end of quarter	186	186

Payments to directors of the entity, associates of the directors, related entities of the entity and associates of the related entities

	Current quarter \$A'ooo
1.23 Aggregate amount of payments to the parties included in item 1.2	48
1.24 Aggregate amount of loans to the parties included in item 1.10	-

1.25 <u>Explanation necessary for an understanding of the transactions</u>

N/A

Non-cash financing and investing activities

2.1 Details of financing and investing transactions which have had a material effect on consolidated assets and liabilities but did not involve cash flows

N/A

2.2 Details of outlays made by other entities to establish or increase their share in projects in which the reporting entity has an interest

N/A

⁺ See chapter 19 for defined terms.

Financing facilities available

Add notes as necessary for an understanding of the position.

		Amount available	Amount used
		\$A'000	\$A'ooo
3.1	Loan facilities	-	-
3.2	Credit standby arrangements	-	-

Estimated cash outflows for next quarter

		\$A'ooo
4.1	Exploration and evaluation	50
4.2	Development	-
4.3	Production	-
4.4	Administration	50
	Total	100

Reconciliation of cash

show	nciliation of cash at the end of the quarter (as m in the consolidated statement of cash flows) e related items in the accounts is as follows.	Current quarter \$A'ooo	Previous quarter \$A'ooo
5.1	Cash on hand and at bank	186	408
5.2	Deposits at call	-	-
5.3	Bank overdraft	-	-
5.4	Other (provide details)	-	-
	Total: cash at end of quarter (item 1.22)	186	408

⁺ See chapter 19 for defined terms.

		Tenement reference and location	Nature of interest (note (2)	Interest at beginning of quarter	Interest at end of quarter
6.1	Interests in mining tenements and petroleum tenements relinquished, reduced or lapsed	N/A			
6.2	Interests in mining tenements and petroleum tenements acquired or increased	N/A			

Changes in interests in mining tenements and petroleum tenements

Issued and quoted securities at end of current quarter

Description includes rate of interest and any redemption or conversion rights together with prices and dates.

		Total number	Number quoted	Issue price per security (see note 3) (cents)	Amount paid up per security (see note 3) (cents)
7.1	Preference +securities (description)				
7.2	Changes during quarter (a) Increases through issues (b) Decreases through returns of capital, buy- backs, redemptions				
7.3	+Ordinary securities	41,290,103	41,290,103		
7.4	Changes during quarter				
	(a) Increases through issues(b) Decreases through returns of capital, buy-				
7.5	backs *Convertible debt securities (description)				

⁺ See chapter 19 for defined terms.


Appendix 5B Mining exploration entity and oil and gas exploration entity quarterly report

			-	-	
		Total number	Number quoted	Issue price per	Amount paid up
				security (see	per security (see
				note 3) (cents)	note 3) (cents)
7.6	Changes during quarter (a) Increases through issues (b) Decreases through securities matured, converted				
7.7	Options			Exercise Price	Expiry Date
	(description and				
	conversion	5,000,000	5,000,000	The lower of	31 December 2020
	factor)			A\$0.04/sh and	
				the lowest	
				porice at which	
				ZRL raises	
				capital via	
				placement	
				and/or pro-rata entitlement	
				from the date	
				the options are	
				issued until the	
				applicable	
				exercise date of	
				the options.	
7.8	Issued during			F	
,	quarter	5,000,000	5,000,000	A\$150,000	-
7.9	Exercised	-	-	-	-
• •	during quarter				
7.10	Expired during	-	-	-	-
	quarter				
7.11	Debentures	-	-		
	(totals only)				
7.12	Unsecured	-	-		
	notes (totals				
	only)				
				J	

⁺ See chapter 19 for defined terms.

Compliance statement

- This statement has been prepared under accounting policies which comply with 1 accounting standards as defined in the Corporations Act or other standards acceptable to ASX (see note 5).
- This statement does /does not* (delete one) give a true and fair view of the 2 matters disclosed.



Sign here:

Print name: Marinko Vidovich

Notes

- The quarterly report provides a basis for informing the market how the entity's 1 activities have been financed for the past quarter and the effect on its cash position. An entity wanting to disclose additional information is encouraged to do so, in a note or notes attached to this report.
- The "Nature of interest" (items 6.1 and 6.2) includes options in respect of 2 interests in mining tenements and petroleum tenements acquired, exercised or lapsed during the reporting period. If the entity is involved in a joint venture agreement and there are conditions precedent which will change its percentage interest in a mining tenement or petroleum tenement, it should disclose the change of percentage interest and conditions precedent in the list required for items 6.1 and 6.2.
- **Issued and guoted securities** The issue price and amount paid up is not 3 required in items 7.1 and 7.3 for fully paid securities.
- The definitions in, and provisions of, AASB 6: Exploration for and Evaluation of 4 Mineral Resources and AASB 107: Statement of Cash Flows apply to this report.
- Accounting Standards ASX will accept, for example, the use of International 5 Financial Reporting Standards for foreign entities. If the standards used do not address a topic, the Australian standard on that topic (if any) must be complied with.

== == == == ==

⁺ See chapter 19 for defined terms.