

ACORN CAPITAL INVESTMENT FUND LIMITED MARCH 2016 QUARTER INVESTOR UPDATE

ASX: ACQ

APRIL 2016

DISCLAIMER AND IMPORTANT NOTICES

This presentation has been prepared by Acorn Capital Investment Fund Limited ACN 167 595 897 (ACQ). The information in this presentation is only intended for Australian residents. The purpose of this presentation is to provide information only and the contents of the presentation does not purport to provide investment advice. We strongly suggest that investors consult a financial adviser prior to making any investment decision. The presentation does not take into account the investment objectives, financial situation or particular needs of any person and should not be used as the basis for making investment, financial or other decisions. The information is selective and may not be complete or accurate for your particular purposes and should not be construed as a recommendation to invest in any particular investment or security, or fund/company offered by ACQ or Acorn Capital Limited (Acorn Capital).

The information provided in the presentation is given in good faith and is believed to be accurate at the time of compilation. Neither Acorn Capital, ACQ, nor its directors or employees make any representation or warranty as to the accuracy, reliability, timeliness or completeness of the information.

To the extent permissible by law, Acorn Capital, ACQ and its respective officers, employees agents and advisers give no warranty, representation or guarantee as to the accuracy, completeness or reliability of the information contained in this presentation. Further neither ACQ nor Acorn Capital, or its respective officers, employees, agents and advisors accept, to the extent permitted by law, responsibility for any loss, claim, damages, costs or expenses arising out of or in connection with the information contained in this presentation. Any recipients of this presentation should independently satisfy themselves as to the accuracy of all information contained herein.



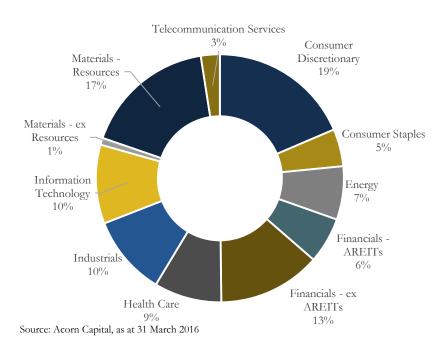
Key Highlights

- ACQ Pre-Tax NTA for the financial year to 31 March 2016 increased +10.2%⁽¹⁾ versus +8.1% and -1.9% for the S&P/ASX Small Ordinaries and All Ordinaries Accumulation Indices respectively
- Best contributing sectors within the ACQ investment portfolio for the March 2016 Quarter were Resources, Information Technology and Energy
- Unlisted portfolio weight finished the quarter at approximately 15%
- During the quarter as a part of the ongoing share buy back ACQ purchased 422,699 shares at a VWAP of \$0.8038

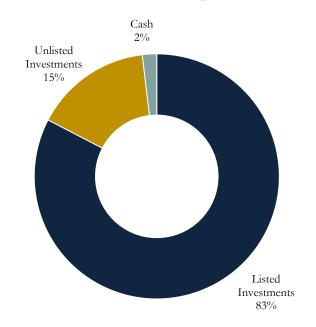


ACQ provides investors with a diversified exposure to Australian Emerging Growth Companies

ACQ Sector Diversification

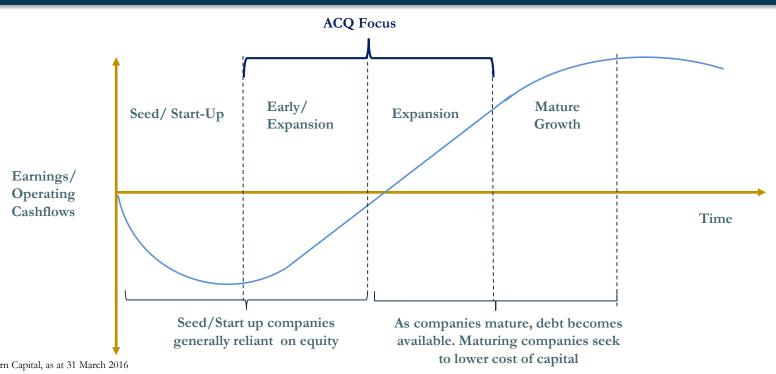


ACQ Portfolio Composition



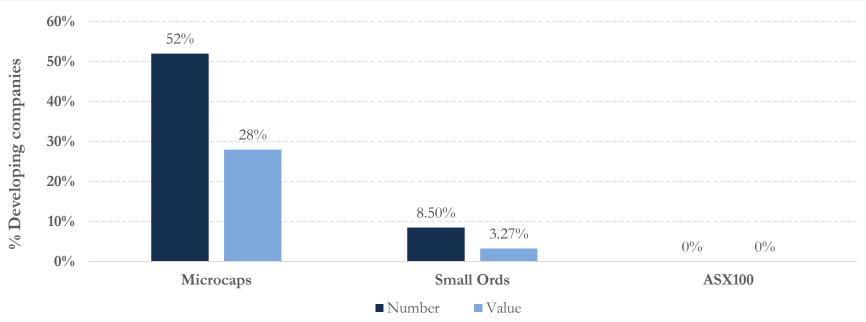


ACQ provides investors with access to innovation and entrepreneurialism through developing companies





Many Emerging Growth Companies or Microcaps⁽¹⁾ listed on the ASX are developing⁽²⁾ companies with no real exposure to banks



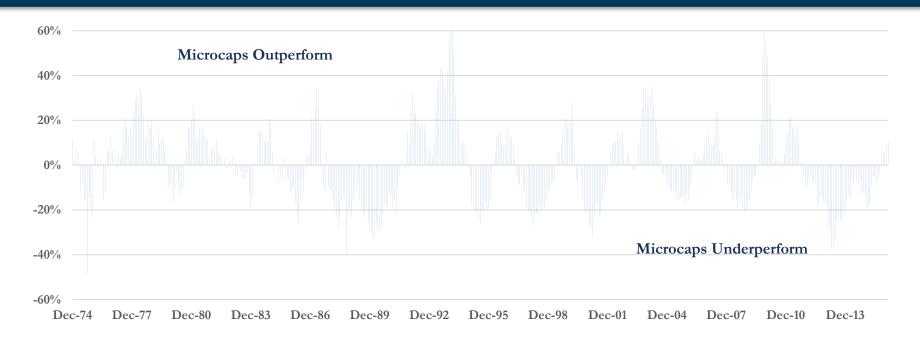
Source: Acorn Capital, as at 31 March 2016

⁽¹⁾ Defined by Acorn Capital as companies ex-ASX250

⁽²⁾ Defined as having revenues less than 10% of their market capitalisation



Microcap Sector has materially outperformed the All Ordinaries Accumulation Index over the past 12 months, returning +2.60% versus -8.05%





7

Acorn Capital searches for attractively valued companies that have a sustainable advantage in a growing market

Current Positive Themes⁽¹⁾

Lithium/Energy Storage

Fintech

Online Marketplaces

Consumer Staples with Providence

Innovative Manufacture

Digital Outdoor Media

Tourism

Examples in Portfolio

Galaxy, Orocobre

HUB24, Class, Touchcorp

Redbubble

Murray River Organics, Mareterram

PWR, Genea, Carbon Revolution, Paftec

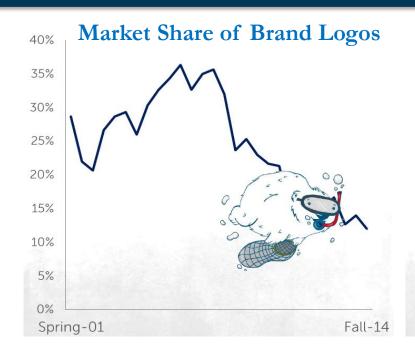
Ooh!, QMS

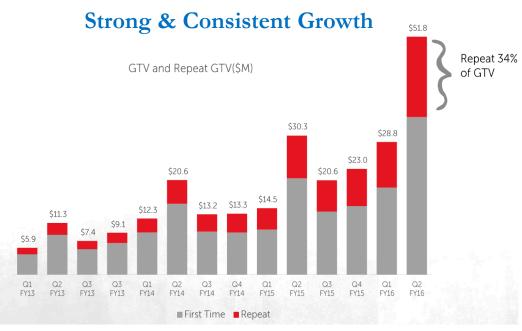
Sealink, Indoor Skydive

(1.) Acorn Capital classifications



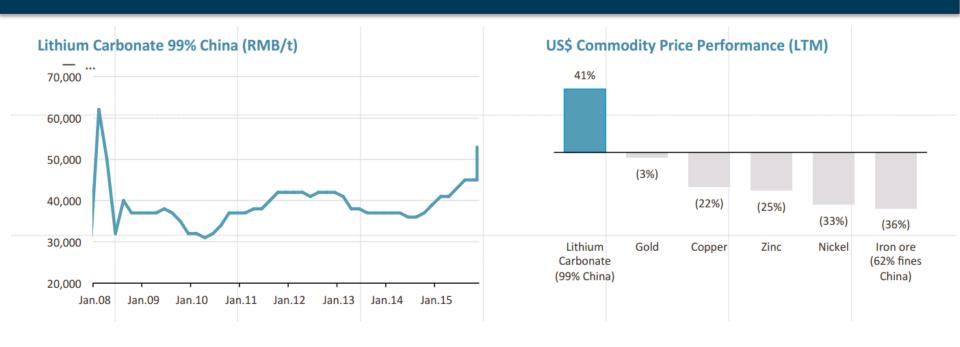
Redbubble marketplace growth is fuelled by the emergence of individualism in consumer behaviour and on-demand manufacturing





Lithium is being driven by electric vehicle production and energy storage batteries.

Galaxy Resources is a key lithium exposure in the portfolio which has benefited from its ability to move into production quickly





ACQ portfolio has exposure to innovative manufacturing businesses supported by intellectual property



















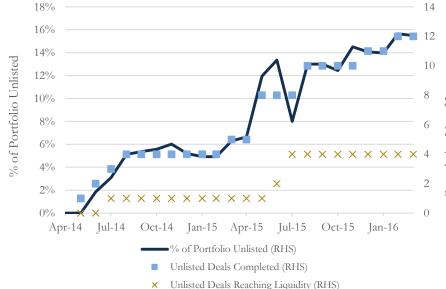
ACQ investment portfolio has increased in concentration as it has matured

| Top 10 Holdings | % of ACQ Gross Portfolio Assets as at 31 March 2016 |
|--------------------------|---|
| 1. RedBubble (UL) | 5.94% |
| 2. Hub24 | 5.39% |
| 3. Servcorp | 3.89% |
| 4. Galaxy Resources | 3.41% |
| 5. Genea (UL) | 3.20% |
| 6. Orocobre | 2.86% |
| 7. Burson Group | 2.61% |
| 8. Generation Healthcare | 2.10% |
| 9. St Barbara | 1.90% |
| 10. Nick Scali | 1.79% |
| Top 10 Positions | 33.09% |

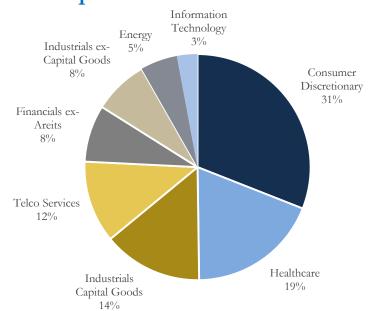


ACQ has invested \$9.30m in 12 unlisted opportunities⁽¹⁾, 4 of which have reached liquidity events

Unlisted Investment Rate



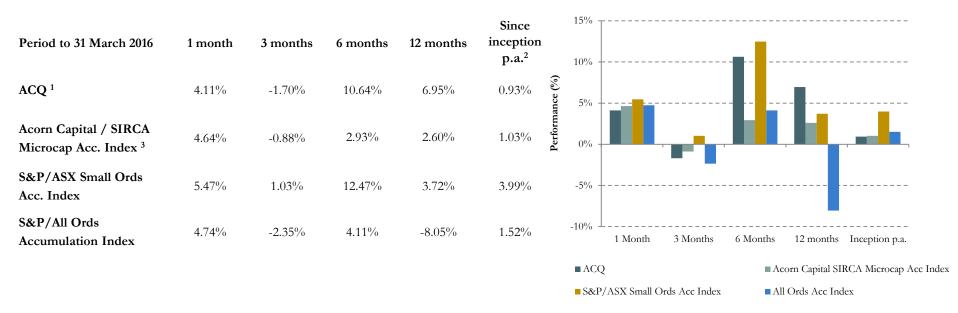
Sector Composition of Unlisted Investments



Source: Acorn Capital estimates as at 31 March 2016 (1) Since ACQ listing on ASX in May 2014



Over past 12 months ACQ has outperformed all relevant indices



^{1.} Portfolio performance is unaudited and post all operating expenses but before management fees, taxes and initial IPO and placement commissions. Performance has not been grossed up for franking credits received by shareholders. All figures are unaudited, and unlisted valuations are performed by Acorn Capital in accordance with ACQ Board approved policies.

Inception is 1 May 2014

^{3.} Acorn Capital / SIRCA Microcap Accumulation Index data is verified 3 months in arrears by SIRCA ('Securities Industry Research Centre of Asia-Pacific')



ACQ provides long term investors an efficient platform to allocate capital to an alternate asset strategy

