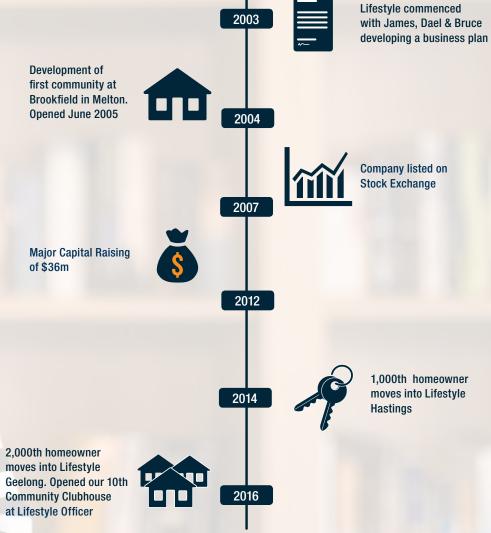


### Making a difference. **Morgans Aged Care & Retirement Conference** 30th November 2016





### The Lifestyle Communities Story





### The Lifestyle Communities Model

- Builds affordable highly desirable master planned communities;
- Provides facilities that exceed the expectations of our target customer by:
  - Selling houses at 75-80% of the median house price
  - Minimising ongoing maintenance
  - Designed to promote community engagement
  - Setting a sustainable rental at less than 25% of the Pension, balancing the needs of homeowners with returns for shareholders





### Why do we create Lifestyle Communities?

- To enable over 50's to downsize and enrich their lives
- To provide financial freedom for our homeowners
- To give homeowners a choice to mix/participate to the extent that's right for them
- To change the mindset of what over 50's can offer
- To provide a secure and predictable return to our shareholders



## **Making A Difference**

13 years later - how do we know if we are achieving this?

- Over 2,100 homeowners call a Lifestyle Community home
- 94% of homeowners would recommend us to friends and family<sup>(1)</sup>
- Approximately one in three new home sales come from referrals
- Pre-sales on new communities are increasing
- We have wait lists on all existing communities

Notes: (1)2016 Lifestyle Communities homeowner survey





# "it's changed our lives."

We've never been happier in our entire life, ever! Ever, ever, ever! Julie & Rod





We wanted to downsize, there's more to life than working, getting stressed and doing housework best decision we've ever made. Helen & Ted









## **Financial Model**

**Creates a win-win for homeowners and shareholders** 

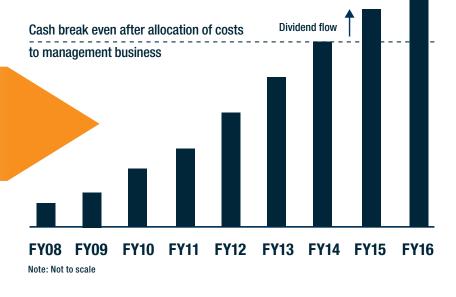
#### **CREATING COMMUNITIES**



Completed communities building a long term sustainable income stream

#### **MANAGING COMMUNITIES**

#### Total annuities at year end



- Organic growth through recycling capital not raising capital
- Pricing homes at 80% of average surrounding home values which:
  - ✓ Increases sales rates
  - ✓ Helps mitigate property cycle risk
- Conservatively geared to mitigate financial risk

- Rentals increase at CPI or 3.5% whichever if the greater
- DMF of 20% after 5 years on the resale price of the home

As at 31 October 2016 the gross rental annualised at \$13.2 million per annum



# **Community Overview**

How does the Lifestyle Communities model of living work?



Lifestyle

# **Financial Overview**

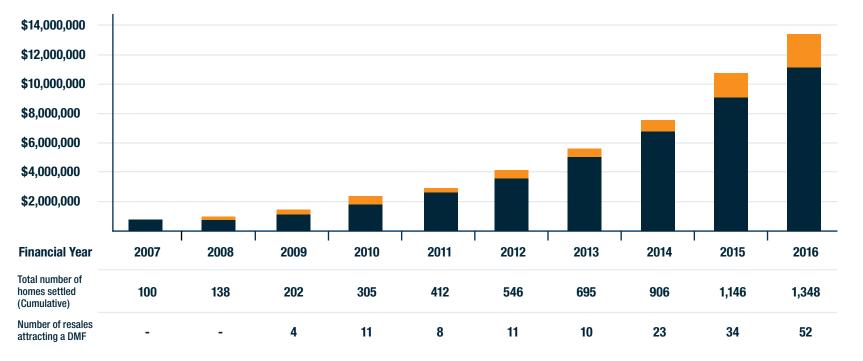
### **Growing annuity income streams**

Financial Summary	FY2016 (\$ Million)	FY2015 (\$ Million)
Net profit after tax attributable to shareholders	\$19.3	\$16.7
Underlying net profit after tax attributable to shareholders	\$16.9	\$16.7
Total assets	\$222.5	\$179.6
Equity	\$131.3	\$113.8
Dividends (interim and final)	2.5 cents per share	1.5 cents per share
Net debt	\$45.2	\$23.6
Net debt to equity ratio	25.6%	17.2%

Site Rental Fees (gross)

**Deferred Management Fee (cash)** 

#### 11 years of growing annuity income streams





# **Portfolio Overview**

### 13 communities in planning, development or under management

Community	Homes	Settled
Brookfield at Melton	228	100%
Seasons at Tarneit	136	100%
Casey Fields at Cranbourne	217	100%
Chelsea Heights	186	100%
Warragul	182	100%
Hastings	141	100%
Shepparton	268	62%
Lyndarum at Wollert	154	41%
Geelong	164	31%
Officer	151	46%
Berwick Waters	220	-
Bittern <sup>(1)</sup>	208	-
Ocean Grove <sup>(1)</sup>	190	-
	<b>2,445</b> <sup>(2)</sup>	<b>59%</b>

Correct as at 31 October 2016

Focus remains in Victoria

- Favourable planning legislation
- Better access to zoned, flat land for development
- Low saturation of land lease communities
- Balanced state legislation for the management of communities



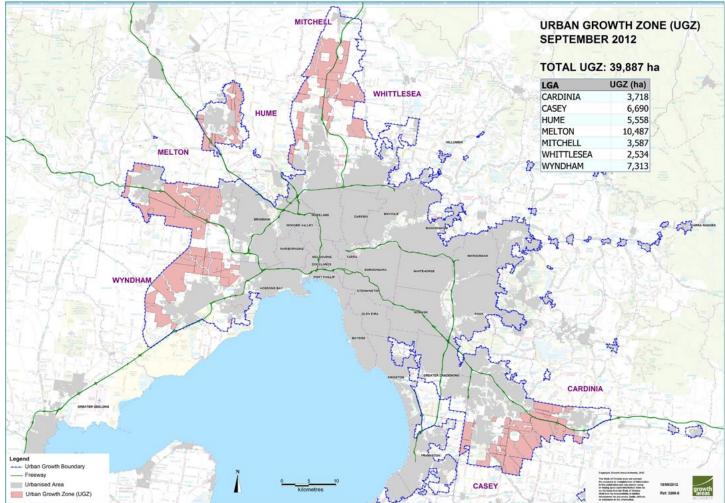
Notes: <sup>(1)</sup> Commencement of construction subject to planning approval and the contract becoming unconditional. <sup>(2)</sup> Represents gross numbers not adjusted for joint venture interests at Cranbourne and Chelsea Heights.

# **Acquisition Strategy**

#### Focused on Melbourne and Geelong's growth corridors

- Looking for zoned land in Melbourne and Geelong's growth corridors
- Increasing opportunities to buy superlots from land developers
- Melbourne has strategic benefits of flat topography increasing site choice
- Multiple communities can be built in each growth corridor

#### **Melbourne's Growth Corridors**



Looking to acquire at least one new site every 12 months



## **Key Thematics**

Two key emerging trends come together to create the Lifestyle business model

#### Affordability

- Opportunity to create a more affordable model
- Rents sustainable for pensioners
- Ability to free up equity
- High quality offer



```
BUSINESS MODEL
```

#### **Baby Boomers**


- Want to maintain control
- Want to own their home
- Want to free up equity
- Looking to be empowered
- Looking for a bigger life

**Current housing solutions are not satisfying the new emerging customer** 



# **Market Overview**

**Victorian Population Growth** 



As at 30 June 2013 there were over 574,000 Victorians aged over 70 and over 906,000 aged between 55 and 69 Lifestyle Communities is well positioned to meet the needs of the baby boomer age wave

Source: ABS 2014 Catalogue 3235.0 Notes: <sup>(1)</sup>As at 30 June 2016

# **Customer Touchpoints**

**Every touchpoint drives customer referral** 

- Implemented a focused strategy to try and lift the number of homeowner referrals for new sales
- Have developed an action plan for each of the 32 touchpoints we have with our homeowners
- Want to ensure that we surprise and delight the homeowner at every touchpoint





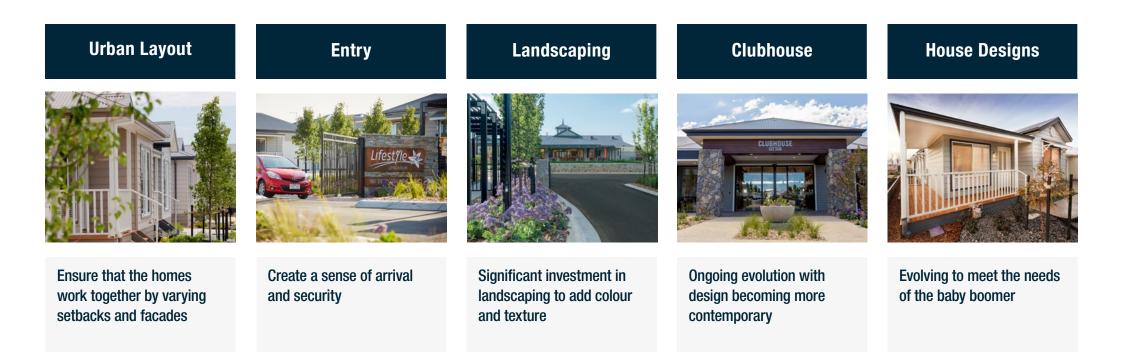
Set organisational goal to increase referral rate



Notes: <sup>(1)</sup>For FY2016 settlements

# **Community Designs**

Every facet of our product has evolved




### Never get a second chance at a first impression



## **Lifestyle Officer**

### Each community is better than the last as we keep evolving



## **Sales Rates**

"Proof is in the pudding" increasing the sales rate

- Lifestyle Communities' focus has shifted to improve pre-sales. This reduces risk by supporting a more aggressive construction program which enables a quicker recycling of capital
- Evolution in the sales launch of communities has provided improved pre-sale rates at Officer and Berwick Waters
- Officer achieved 66 sales in the first year from launch compared to an average across all projects of 40 sales, 109 sales have been achieved in total to 31 October 2016
- Berwick Waters launched on 7 April 2016 and achieved 55 pre-sales to 31 October 2016



The higher the sales rate, the faster we recycle capital



# **Latest Community**

### Lifestyle Berwick Waters: A promising start

- Civil works commenced in September 2016
- First homes targeted to be completed in May/June 2017
- 55 homes are already pre-sold up until 31 October 2016
- 47% of sales came from homeowner referrals



## **Settlement Goals - New Sales**

Settlements growing with increased sales rates and new projects

	FY2016 settlements (actual)	FY2017 settlement range	FY2018 settlement range
TOTAL	202	250-270	260-290
Warragul	1	-	-
Casey Fields <sup>(1)</sup>	2	-	-
Shepparton	51	40-55	40-55
Chelsea Heights(1)	27	-	-
Hastings	14	-	-
Lyndarum	43	50-60	45-55
Geelong	36	40-50	45-55
Officer	27	85-100	20-30
Berwick Waters <sup>(2)</sup>	-	10-25	60-80
Bittern <sup>(2)(3)</sup>	-	-	20-40

The settlement ranges above constitute a forecast for FY2017 and a projection for FY2018 which is indicative only. They are dependent on construction commencement dates for sites not yet commenced at Berwick Waters and Bittern, planning approval for Bittern and market conditions.

Notes: <sup>(1)</sup>Gross numbers not adjusted for joint venture interests <sup>(2)</sup>Settlement goals dependent on construction commencement date <sup>(3)</sup>Subject to planning approval





## Summary

## Lifestyle Communities capitalises on the solid base established for future growth

- Emerging baby boomer driving increased customer interest
- Approximately one in three of sales are coming from customer referrals
- Settlements in FY2017 expected to be in the range of 250 to 270 settlements
- The increase in settlements, coupled with an expected increased contribution from community management, is expected to result in a material increase in profit in FY2017
- Expect that dividends in FY2017 will be higher than FY2016

Lifestyle Communities' model is driven by affordability, the aging population and the emerging baby boomer

Lifestyle

## Important notice and disclaimer

- This Presentation contains general background information about Lifestyle Communities Limited (LIC) and its activities current at 30 November 2016 unless otherwise stated.
- It is information in a summary form and does not purport to be complete. It should be read in conjunction with LICs other periodic and continuous disclosure announcements lodged with the Australian Securities Exchange, which are available at www.asx.com.au.
- This Presentation has been prepared by LIC on the information available. To the maximum extent permitted by law, no representation or warranty, express or implied, is made as to the fairness, accuracy, completeness or correctness of the information, opinions and conclusions in this presentation and LIC, its directors, officers, employees, agents and advisers disclaim all liability and responsibility (including for negligence) for any direct or indirect loss or damage which may be

suffered by any recipient through use or reliance on anything contained in or omitted from this presentation.

 Past performance information given in this Presentation is given for illustrative purposes only and should not be relied upon as (and is not) an indication of future performance.

•

This Presentation contains certain "forward-looking statements" and prospective financial information. These forward looking statements and information are based on the beliefs of LICs management as well as assumptions made by and information currently available to LICs management, and speak only as of the date of this presentation. All statements other than statements of historical facts included in this presentation, including without limitation, statements regarding LICs forecasts, business strategy, synergies, plans and objectives, are forward-looking statements. In addition, when used in this presentation, the

words "forecast", "estimate", "expect", "anticipated" and similar expressions are intended to identify forward looking statements. Such statements are subject to significant assumptions, risks and uncertainties, many of which are outside the control of LIC and are not reliably predictable, which could cause actual results to differ materially, in terms of quantum and timing, from those described herein. Readers are cautioned not to place undue reliance on forward-looking statements and LIC assumes no obligation to update such information.

- The information in this Presentation remains subject to change without notice.
- In receiving this Presentation, you agree to the foregoing restrictions and limitations. This Presentation is not for distribution or release in the United States or to, or for the account or benefit of, US persons.





### **DOWNSIZE TO A BIGGER LIFE**

LIFESTYLE COMMUNITIES LIMITED

Level 2, 25 Ross Street South Melbourne VIC 3205 Ph: (03) 9682 2249

www.lifestylecommunities.com.au