

DISCLAIMER

The material in this presentation ("material") is not and does not constitute an offer, invitation or recommendation to subscribe for, or purchase any security in Oklo Resources Limited ("OKU") nor does it form the basis of any contract or commitment. OKU makes no representation or warranty, express or implied, as to the accuracy, reliability or completeness of this material. OKU, its directors, employees, agents and consultants shall have no liability, including liability to any person by reason of negligence or negligent misstatement, for any statements, opinions, information or matters, express or implied, arising out of, contained in or derived from, or for any omissions from this material except liability under statute that cannot be excluded. Statements contained in this material, particularly those regarding possible or assumed future performance, costs, dividends, production levels or rates, prices, resources, reserves or potential growth of OKU, industry growth or other trend projections are, or may be, forward looking statements. Such statements relate to future events and expectations and, as such, involve known and unknown risks and uncertainties. Actual results and developments may differ materially from those expressed or implied by these forward looking statements depending on a variety of factors. OKU will not undertake any obligation to release publicly any revisions or updates to any forward looking statements to reflect events, circumstances or unanticipated events occurring after the date of this presentation except as required by law or by any appropriate regulatory authority.

This presentation is a visual aid and is not intended to be read as a stand alone document. The material contains selected and abbreviated summary information about OKU and its subsidiaries and their activities current as at the date of this presentation. The material is of general background and does not purport to be complete.

Competent Person's Declaration

The information in this presentation that relates to Exploration Results is based on information compiled by geologists employed by Africa Mining (a wholly owned subsidiary of Oklo Resources) and reviewed by Mr Simon Taylor, who is a member of the Australian Institute of Geoscientists. Mr Taylor is the Managing Director of Oklo Resources Limited. Mr Taylor is considered to have sufficient experience deemed relevant to the style of mineralisation and type of deposit under consideration, and to the activity that he is undertaking to qualify as a Competent person as defined in the 2012 edition of the "Australasian Code for Reporting of Exploration Results, Mineral Resources and Ore Reserves" (the 2012 JORC Code). Mr Taylor consents to the inclusion in this report of the matters based on this information in the form and context in which it appears.



DELIVERING ON PRIORITIES INVESTMENTS HIGHLIGHTS

UNDEREXPLORED MALI GOLD PROJECTS with

outstanding initial results:

▶ Dandoko Project

Located 30km east of B2Gold's 5.15Moz Fekola project. First pass drilling including:

Diabarou Prospect

29m at 10.42g/t gold 6m at 53.77g/t gold 3m at 110.3g/t gold 28m at 3.90g/t gold

Disse Prospect

21m at 5.67g/t gold 13m at 4.69g/t gold

Yanfolila Project

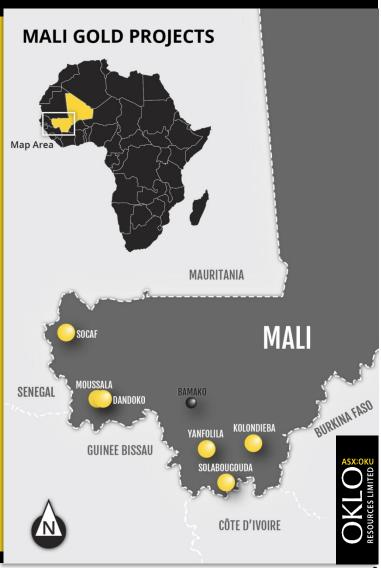
Located 35km east of Hummingbird's 1.8Moz project. Drilling including: **26.5m at 3.59g/t gold.**

FINANCED FOR SIGNIFICANT NEWS FLOW

Approx. \$8.2M in cash to support aggressive drilling program.

47,000m DRILL PROGRAM NEAR COMPLETION

led by experienced management team, involved in over 40Moz of gold discoveries in West Africa.



STRONG FOUNDATION CORPORATE OVERVIEW

BOARD AND MANAGEMENT

► MICHAEL FOTIOS NON-EXECUTIVE CHAIRMAN

Highly successful resource entrepreneur and company director. Proven track record through involvement in a number of recent transactions in the gold and lithium sectors.

► SIMON TAYLOR MANAGING DIRECTOR & CEO

Resource executive with over 25 years experience in geology, management at CEO and Board levels and in the finance sector.

▶ DR MADANI DIALLO DIRECTOR - COUNTRY MANAGER

Geochemist with outstanding track record as team member in the discovery of Sadiola (13Moz), Morila (8.5Moz), Syama (7.9Moz), Essakane (5.3Moz) and others. Strong relationship with Mali Govt, awarded a "Knighthood" as a pioneer to the Mali gold industry.

► ANDREW BOYD TECHNICAL CONSULTANT

Former GM – Geoscience for ASX companies Papillon Resources and Mantra Resources. Geophysicist with over 20 years of exploration and mining experience.

▶ DJIBRIL DIAKITE CHIEF GEOLOGIST

Over 15 years experience in exploration and mining at numerous multi-million ounce gold mines in Mali including Syama, Sadiola and Tabakoto.

► LARA LACUSSO CHIEF FINANCIAL OFFICER

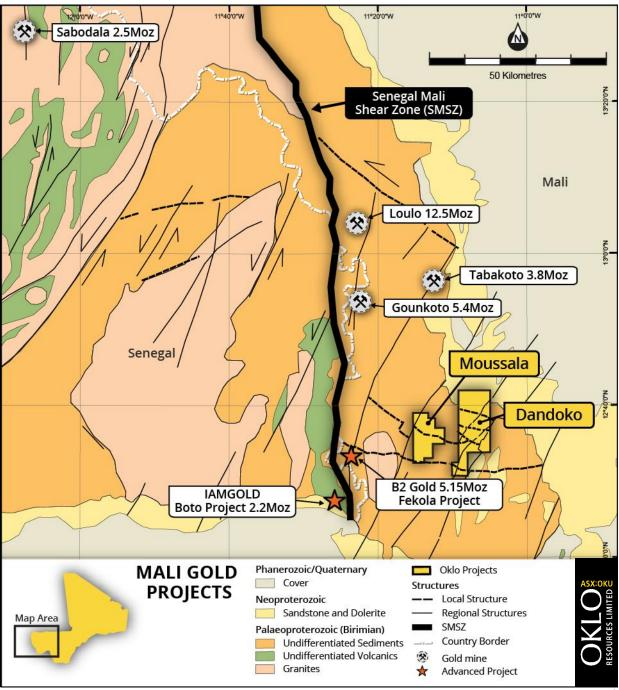
Accountant with 20+ years in financial advisory services and extensive experience in private and public companies operating in Mali.

CAPITAL STRUCTURE	
Shares on Issue (M)	240.2
Market Cap at A\$0.13/share (M)	A\$31.2
Cash Balance (Dec 2016) (M)	~A\$8.2
Enterprise Value (M)	~A\$23.0
Listed Options (M) - June 17 exercise A\$0.125	23.3
Unlisted Options (M) average exercise A\$0.21	25.0
MAJOR SHAREHOLDERS	
1832 Asset Management	8.78%
Ack Pty Ltd	6.28%
Terra Capital	6.26%
Hawkestone Group	5.25%
GP Securities Pty Ltd	4.16%
Top 20 Shareholders	53.26%
	Ju Ja

MALI'S GOLDEN TRIANGLE PROSPECTIVE LAND POSITIONS IN MAJOR GOLD REGION



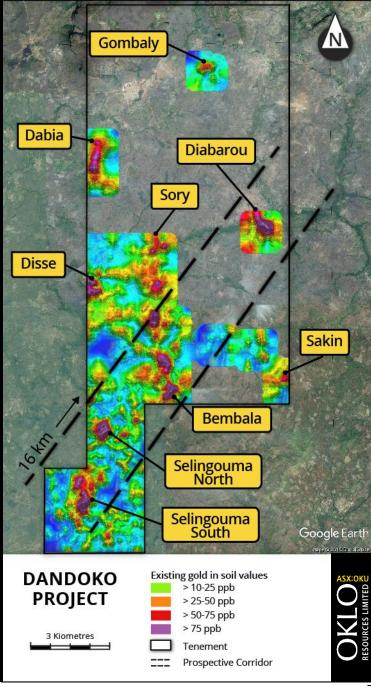
MULTI-MILLION OUNCE REGION DANDOKO & MOUSSALA PROJECTS



OUTSTANDING RESULTS TO DATE DANDOKO PROJECT

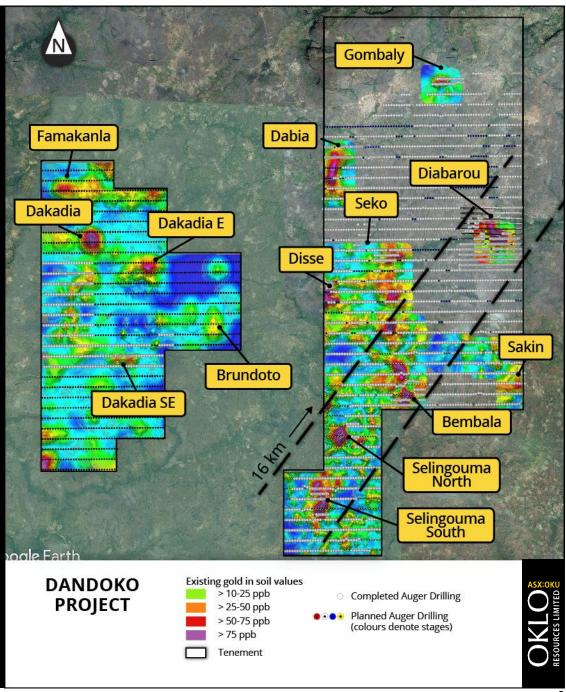
Multiple gold targets adjacent to 16km long NE structural trend largely untested by drilling.

- Diabarou gold-in-soil anomaly, significant drilling results including:
 - 29m at 10.42g/t gold
 - 6m at 53.77g/t gold
 - ▶ 28m at 3.9g/t gold
- Disse gold-in-soil anomaly, significant drilling results including:
 - 21m at 5.67g/t gold
 - ▶ 13m at 4.69g/t gold
- ➤ Selingouma large 6km long gold-in-soil trend.
 Significant shallow aircore drilling results including:
 - ▶ 18m at 1.75g/t gold
- ▶ Other highly prospective targets yet to be drilled
- Underexplored Large areas with no geochemical sampling - currently being auger drilled



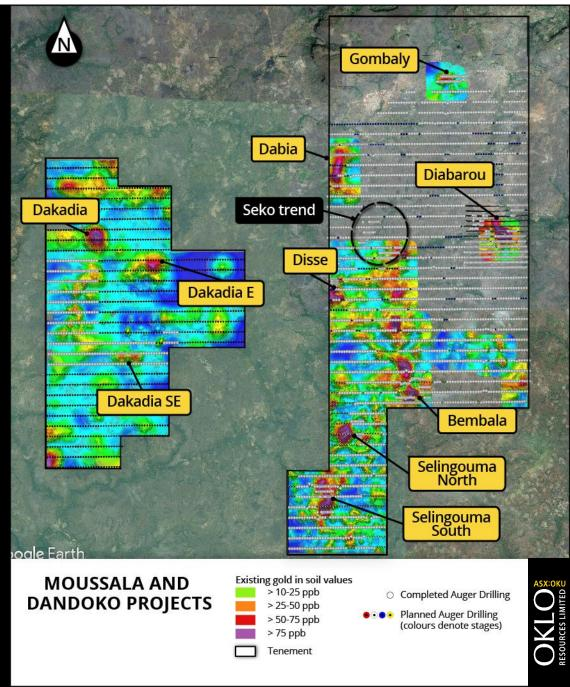
MULTIPLE DRILL READY TARGETS DANDOKO AND MOUSSALA PROJECTS

- Aggressive drilling programs underway.
- 36,989m of auger drilling completed to date and ongoing.
- > 7,946m of RC completed at Diabarou and Disse.
- All in cost for current drilling program A\$2.2M.
- Significant news flow expected.



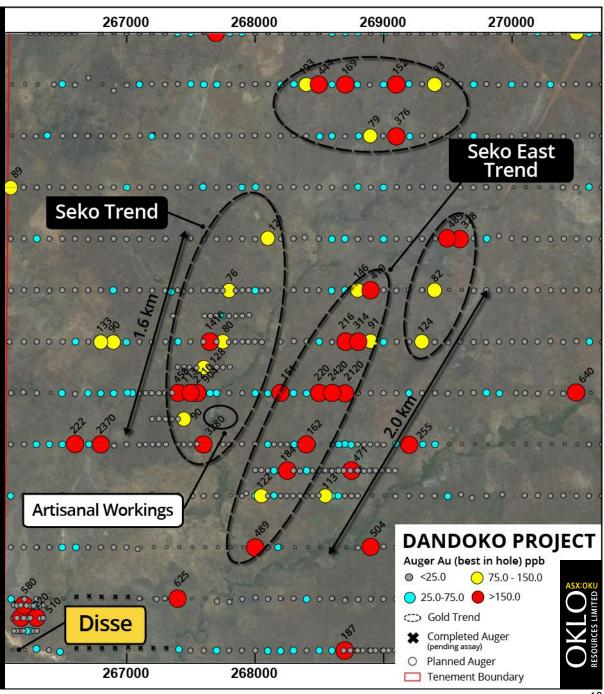
MULTIPLE DRILL READY TARGETS DANDOKO PROJECT

➤ First assay results from auger have delineated significant gold trends at Seko Prospect.



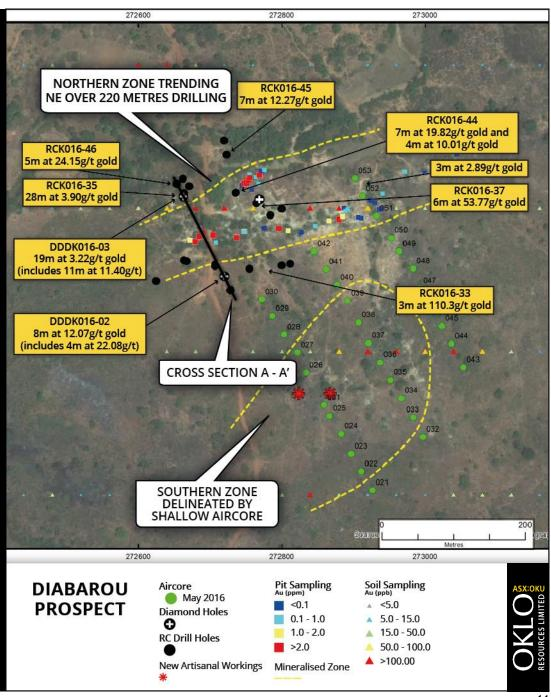
SEKO DISCOVERY NEW SIGNIFICANT GOLD TRENDS

- Seko East extends over2 km with grades up to2.42 g/t gold.
- Seko extends for 1.6 km with grades up to 3.28 g/t gold.
- Multiple further anomalies of over 800m in length.
- Infill auger drilling commenced.
- Aircore and RC drilling in late February.



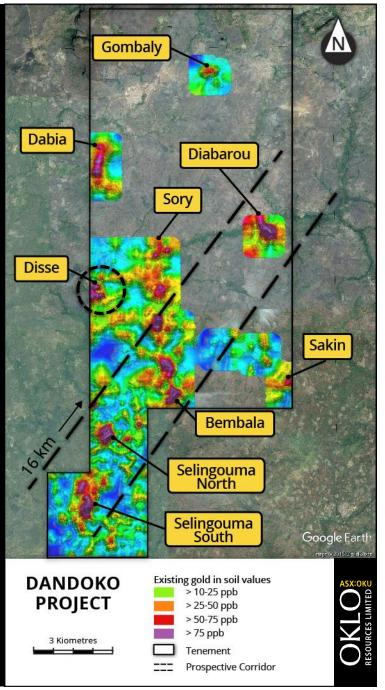
DIABAROU PROSPECT GOLD IN SOIL ANOMALY — NORTHERN ZONE DRILLING RESULTS

- ► Gold mineralisation open to the NE-SW and at depth.
- ➤ Alteration style similar to other large deposits in the region including Fekola and Gounkoto.
- New drilling has tested mineralised trend over a limited 220m length.
- RC drilling (6,596m) to test for extensions along trend and at depth completed with assays pending.



DISSE PROSPECT DRILLING RESULTS

- First diamond hole intersects significant gold within intensely altered sediments including:
 - ▶ 13m at 4.69g/t gold
- ► Shallow aircore, significant results including:
 - 21m at 5.67g/t gold
 - ▶ 3m at 12.80 gold
- Disse Prospect is located some 6km southwest of Diabaraou Prospect.
- RC drilling (1,350m) to test for extensions along trend and at depth completed with assays pending.



INFRASTRUCTURE ESTABLISHED REGION WITH MAJOR MINING OPERATIONS



BAMAKO TO DANDOKO PROJECT - FIVE HOURS ON SEALED ROAD

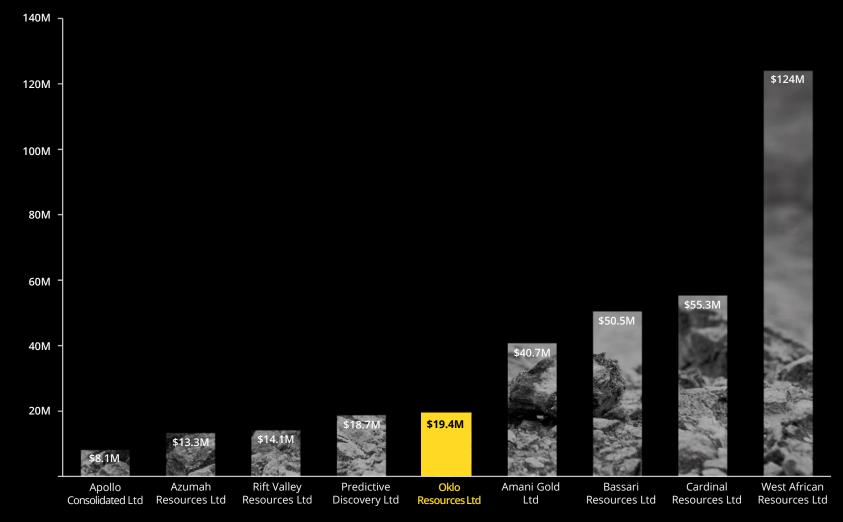


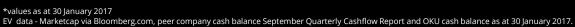
READILY ACCESSIBLE DRILL RIGS AND EQUIPMENT



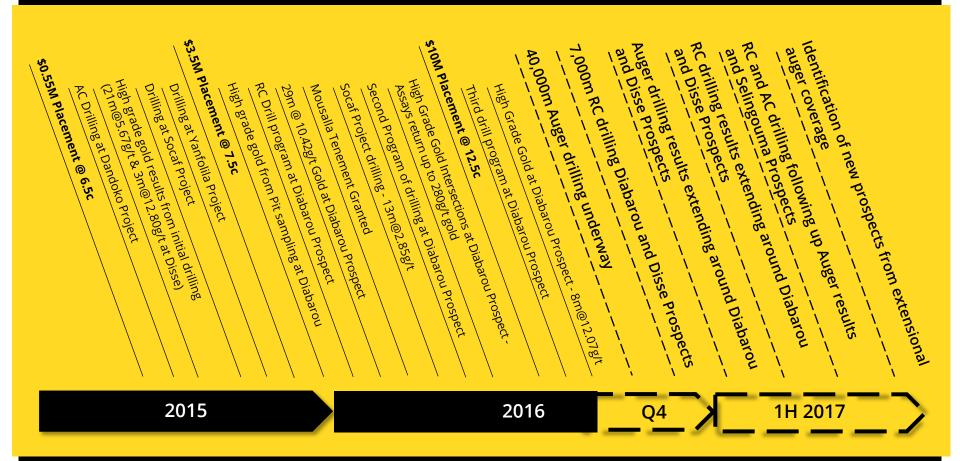
GOOD ACCESS TO ROADS, WATER AND POWER

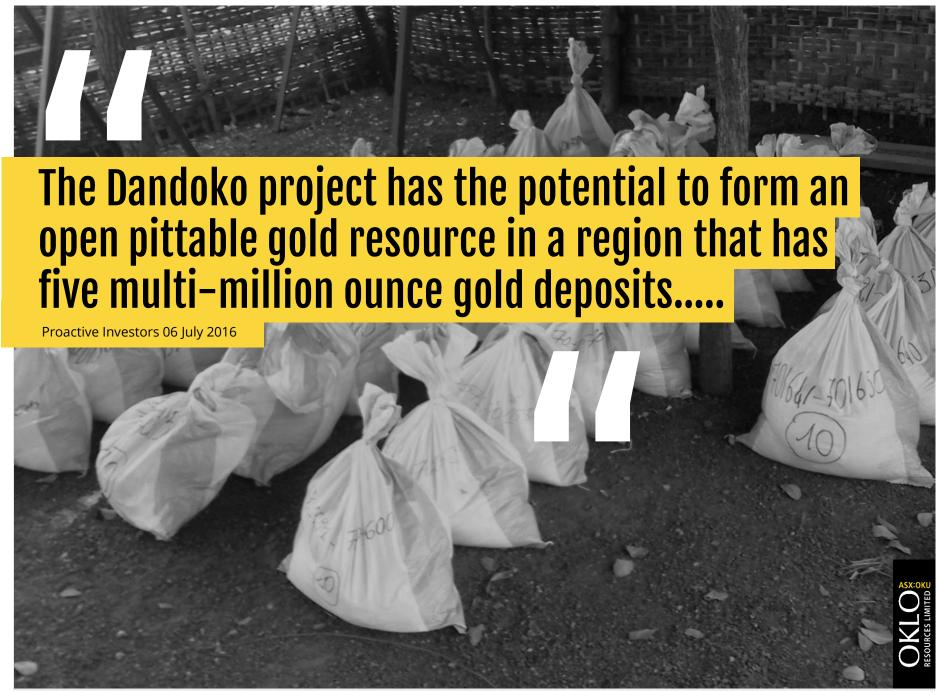
WEST AFRICAN PEER COMPARISON ENTERPRISE VALUE A\$M






AN EXCEPTIONAL GROWTH PATH ASPIRATIONAL TIMELINE WITH SIGNIFICANT NEWS FLOW





PURSUING OPPORTUNITY INVESTING IN OKLO RESOURCES



HIGHLY EXPERIENCED MANAGEMENT TEAM

involved in over 40Moz of gold discoveries in West Africa.

EXTENSIVE LAND POSITION IN MAJOR GOLD

REGION large landholding covering over 1,300 km² in Mali, West Africa with strong exploration potential.

KEY FOCUS TO OUTLINE RESOURCE at Dandoko, with continued advanced exploration over multiple targets.

EXCELLENT INITIAL FIRST PASS DRILLING

results from Dandoko Project - new discovery at Diabarou Prospect, resource definition drilling to continue.





ASX:OKU www.okloresources.com

Simon Taylor Managing Director T: + 61 2 8319 9233 M: + 61 409 367 460 E: staylor@okloresources.com

Phil Retter Investor Relations NWR Communications M: + 61 409 440 882

E: phil@nwrcommunications.com.au

Australian Office

Level 5, 56 Pitt St Sydney NSW 2000

Mali Office

Operating as Africa Mining Sarl Rue 841, Porte 57, BP 366 Faladje Sema Bamako



RECOVERABLE GOLD DANDOKO PROSPECT

- Check 2kg Bottle Roll Leach analysis regularly used to confirm gold grades against conventional 50g fire assay analysis.
- Bottle Roll Leach analyses regularly capture more gold over conventional fire assay analyses eg:

DRILL HOLE	WIDTH (m)	FIRE ASSAY GOLD (g/t)	BOTTLE ROLL GOLD (g/t)
RCDK015-28	29	5.62	10.41
RCDK016-35	21	4.37	4.83
RCDK016-32	21	1.74	2.00
DDDK016-03	19	3.22	3.49


- Increased capture shows gold that can be liberated with a simple grinding and leaching process. Roasting not required. Expectation of simple metallurgy.
- Presence of coarse nuggety gold that can be recovered by a simple gravity circuit.
- Regionally deposits have >90% gold recovery:
 - Randgold Luolo Gounkoto Complex 91.5% 1
 - B2Gold Fekola PFS 92.5%²



¹ http://www.randgoldresources.com/sites/randgoldresources/files/Loulo-Gounkoto%20Complex%20January%202016.pdf

² http://www.stocknessmonster.com/news-history?S=PIR&E=ASX&Year=2014

DIABAROU PROSPOECT DIAMOND DRILL CORE



Drill core from DDDK16-002.

Zone 1: Hangingwall, early phase sericite, silica, pyrite, hematitic carbonate alteration (inset A) with fault zone (FZ) showing breccia and fragments of footwall and hangingwall material.

<u>Zone 2:</u> later stage quartz veining with visible gold associated with later phase pyrite, arsenopyrite, albite and tourmaline (inset B). <u>Zone 3:</u> altered graphitic turbidites at faulted footwall contact with quartz lode. Inset C visible gold (circled) within fragments of graphitic unit included within later stage quartz veining.