

#### Annual Shareholder's Meeting 2017

28 September 2017






## chairman

Tony Carter



#### **Board of Directors**

Paul Bingham	e obeager	Dame Therese Walsh	Sir John Key

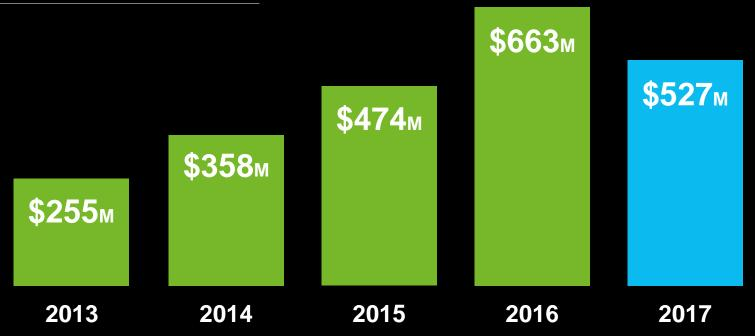


## Agenda

- Chairman's address
- CEO's address
- Questions on performance and outlook
- Resolutions
- General discussion and questions

## The second best result in our history

#### Earnings before taxation



2017 financial highlights **\$5.1b** Operating revenue

**\$527m** Earnings before taxation

**\$904m** Operating cash flow

<u>15.3</u>%

Pre-tax return on invested capital



## A robust balance sheet



**51.8%** Gearing

Baa2

Investment grade credit rating



## Delivering strong dividends

#### **Declared dividends (cps)** 25.0 Ordinary Special 21.0 10.0 20.0 16.0 10.0 **8.0** 2013 2014 2015 2016 2017

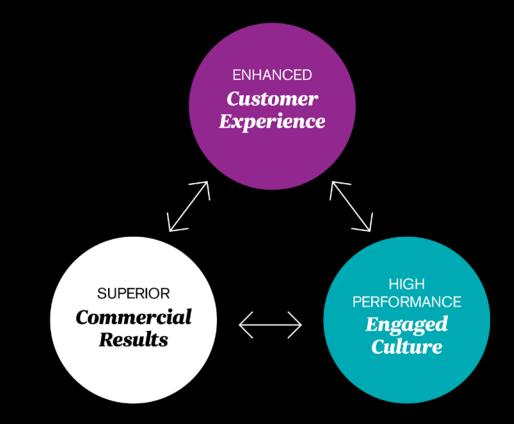
## 2018 Outlook



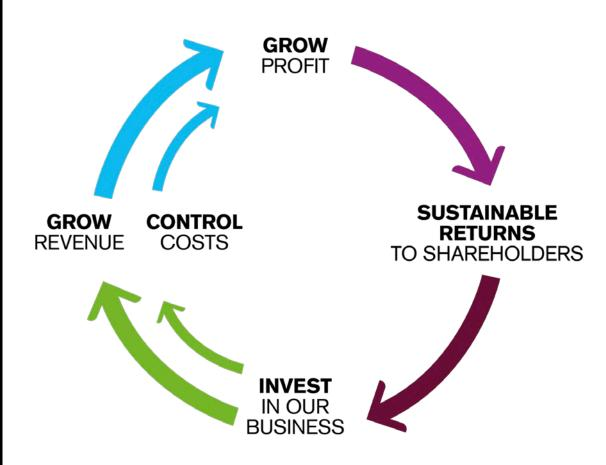
## chief executive officer

Christopher Luxon

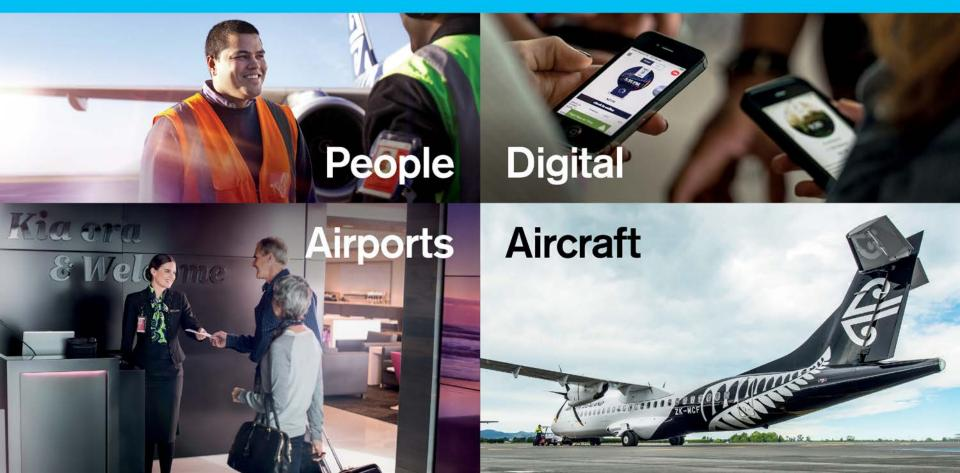
## Success measured on three dimensions



## Our virtuous circle

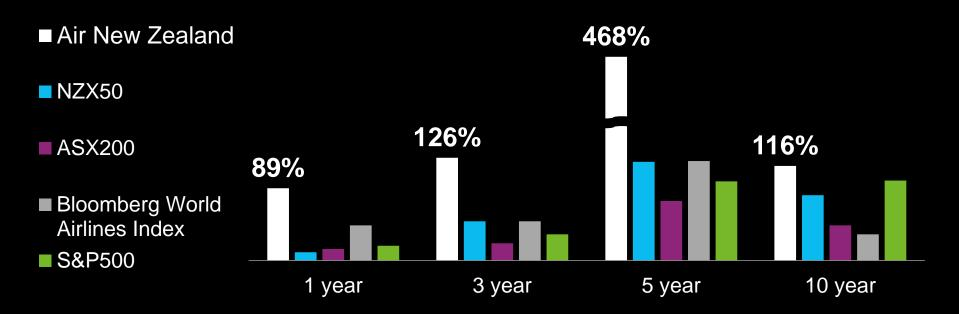


### **Reinvestment matters**



## Commercial results that outperform the market

#### **Total shareholder return**



Source: Bloomberg, period ended as at 30 June 2017.

### An enhanced customer experience

#1

2017 Top Corporate Reputation in New Zealand (from #1 in 2016) 2017 Top Corporate Reputation in Australia (from #6 in 2016)

#

Long-haul airline of Star Alliance for 2016



Short-haul airline of Star Alliance for 2016



Customer Satisfaction Improvement 2017 vs 2015



Sustainable Companies in New Zealand

\*Australian Centre for Corporate Social Responsibility

### An engaged and high performance culture

#### No.1 employer

top rated in New Zealand

#### Supreme award winner

NZI Sustainable Business Network Awards

#### 39%

of senior leadership positions held by woman; up from 16% in 2012

#### Supreme award winner

Māori Language Awards, for promoting increased usage of Te Reo

#### 15% improvement

2017 total recordable injuries



Improving market dynamics for the year ahead



## 2018 capacity will increase 4% to 6%





Domestic New Zealand

**1** 4%-6%

<sup>1</sup> Pacific Islands includes Bali and Honolulu.

## Expanding our core domestic business



### Targeted growth across the Tasman and Pacific Islands





## Building scale in our existing long-haul markets



## Loyalty programme continues to build strength



#### Frequent flyer programme reset and expansion



#### New card products

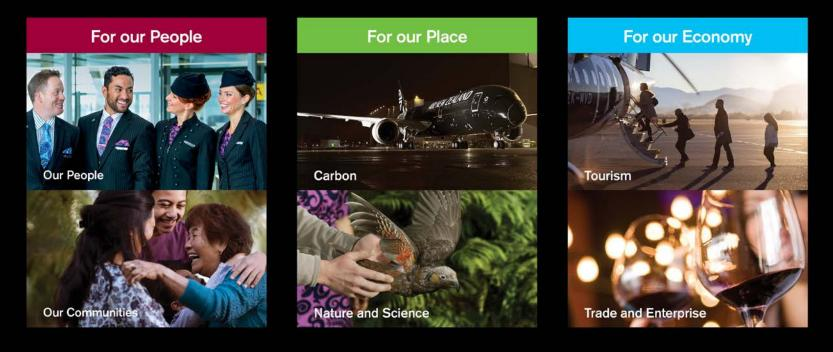
#### **Programme expansion**

#### **Retail coalition**



## Supercharging New Zealand's success

#### Socially, economically and environmentally





## Resolutions

## Proxies and postal votes received

(as at 27 September 2017)

	Proxy votes				Postal votes		
Resolution	For	Against	Abstain	Discretion	For	Against	Abstain
Resolution 1: Re-election of Linda Jenkinson	345,093,966	272,578	1,567,253	583,555,239	1,224,835	278,693	84,308
Resolution 2: Election of Sir John Key	345,071,900	326,938	1,569,714	583,520,484	1,415,421	143,828	28,587



## re-election of

Linda Jenkinson



## election of

Sir John Key



## General discussion and questions



# AIR NEW ZEALAND

