

# **NewPeak Metals Limited**

ABN 79 068 958 752

**Annual Report - 30 June 2022** 

# **NewPeak Metals Limited Corporate directory** 30 June 2022



Directors Nicholas Mather - Non-Executive Chairman

> David Mason - Non-Executive Director Brian Moller - Non-Executive Director Andrew Gladman - Non-Executive Director

Company secretary John Haley

Registered office and principal

place of business 111 Eagle Street

Brisbane

Level 27

QLD 4000

Phone: (07) 3303 0650

Share register Link Market Services Limited

> 10 Eagle Street Brisbane QLD 4000

Phone: 1300 554 474

Auditor **BDO Audit Pty Ltd** 

> Level 10 12 Creek Street Brisbane QLD 4000

Solicitors HopgoodGanim Lawyers

Level 8, Waterfront Place

1 Eagle Street Brisbane QLD 4000

Stock exchange listing NewPeak Metals Limited shares are listed on the Australian Securities Exchange (ASX code: NPM).

Additionally, the company has a secondary listing on the Frankfurt Stock Exchange, Frankfurter

Wertpapierbörse (FSE ticker: NPM and Wertpapierkennummer WKN: A2QCW3).

Website www.newpeak.com.au

Corporate Governance Statement www.newpeak.com.au/corporate-governance



The directors present their report, together with the financial statements, on the consolidated entity (referred to hereafter as the 'Group', 'consolidated entity' or 'NewPeak') consisting of NewPeak Metals Limited (referred to hereafter as the 'Company' or 'parent entity') and the entities it controlled at the end of, or during, the year ended 30 June 2022.

#### Directors

The following persons were directors of NewPeak Metals Limited during the whole of the financial year and up to the date of this report, unless otherwise stated:

Nicholas Mather David Mason Brian Moller Andrew Gladman

#### **Principal activities**

During the year the principal activity of the Group was holding strategic positions in several Gold properties in jurisdictions including Finland, New Zealand and Argentina, together with Tungsten projects in Sweden. There were no significant changes in the principal activities of the Group.

#### **Competent Persons Statement**

The information herein that relates to Exploration Targets and Exploration Results is based on information compiled by Mr Jason McNamara, who is a Fellow of The Australasian Institute of Mining and Metallurgy. Mr McNamara is a consultant to NewPeak Metals Limited.

Mr McNamara has more than twenty-five years experience which is relevant to the style of mineralisation and types of deposits being reported and the activity which he is undertaking to qualify as a Competent Person as defined in the 2012 Edition of the "Australasian Code for Reporting of Exploration Results, Minerals Resources and Ore Reserves" (the JORC Code). This public report is issued with the prior written consent of the Competent Person(s) as to the form and context in which it appears.

#### **Dividends**

There were no dividends paid, recommended or declared during the current or previous financial year.

#### **Review of operations**

The profit for the Group after providing for income tax amounted to \$61,879 (30 June 2021: loss of \$1,938,161).

The profit for the Group for the year ended 30 June 2022 includes the reversal of the provision for the impairment of investments in the associate, Lakes Blue Energy of \$5,469,237 and impairment of exploration costs of \$1,029,218 (2021: \$nil).

NewPeak Metals is a diversified junior explorer with strategies and plans to move it towards a mid-tier sized resource company. The company holds a suite of very promising Gold and Critical Minerals prospects globally. NewPeak's assets are held in the top mining jurisdictions internationally, including Argentina, Finland, New Zealand, Sweden and Australia. During the year, the company has been systematic in moving each project forward towards further development in their varying stages of maturity.

In the year, Mr David Mason retired as CEO of NewPeak Metals. He remains a significant shareholder and will provide continuity within the company as a Non-Executive Director. Mr Boyd White has been appointed as the interim CEO. Mr White has worked closely with the Board since 2016. He has an accomplished record in the mining and energy sectors for over 30 years holding executive roles nationally and internationally. The Board also welcomes Mr John Haley to the company, who has been appointed NewPeak's new Chief Financial Officer and Company Secretary.

In light of these changes, paired with the costly manner of the COVID era, NewPeak has made a pivot in strategy in the best interests of the company shareholders. The new strategy is to focus on its Argentina Gold assets, which have been assessed as the most prospective projects; and NewPeak will seek to JV its promising Gold projects in Finland, New Zealand, and Strategic Metals project in Sweden.

NewPeak is also a significant shareholder in Lakes Blue Energy (ASX:LKO), an Australian gas exploration company with diversified petroleum and gas assets in Queensland, Victoria, South Australia and Papua New Guinea.

NewPeak's current major projects and investments, the status of which is outlined within this report, include:

- Cachi Gold Project, Santa Cruz province, Argentina;
- Las Opeñas Gold Project, San Juan province, Argentina;
- Somero & Tampere Gold Projects, Finland;
- Strategic Metals Project, Sweden;
- Otago Gold Properties, New Zealand; and
- Lakes Blue Energy NL, Australia.

A detailed summary of the Company's corporate and project developments for the year is set out below.



# Corporate Developments

The Company successfully raised capital over the past twelve (12) months via a series of private placements undertaken in July 2021, February 2022 and May 2022. These placements raised a total of \$2.829m.

On 12 August 2021, the Company announced a Shareholder Share Placement Plan to raise \$1m with capacity to accept up to \$500,000 subject to demand. A prospectus for the raising was lodged on 18 August 2021. The Share Placement Plan raised a total of \$814,000 on 27 October 2021.

NewPeak Project Portfolio

- A. Strategy
- B. Cachi Gold Project, Argentina
- C. Las Opeñas Gold Project, Argentina
- D. Somero & Tampere Gold Project, Finland
- E. Strategic Metals Project, Sweden
- F. Otago Gold Properties, New Zealand G. Interest in ASX-listed Lakes Blue Energy NL, Australia

NewPeak's current suite of projects is shown in Figure 1.

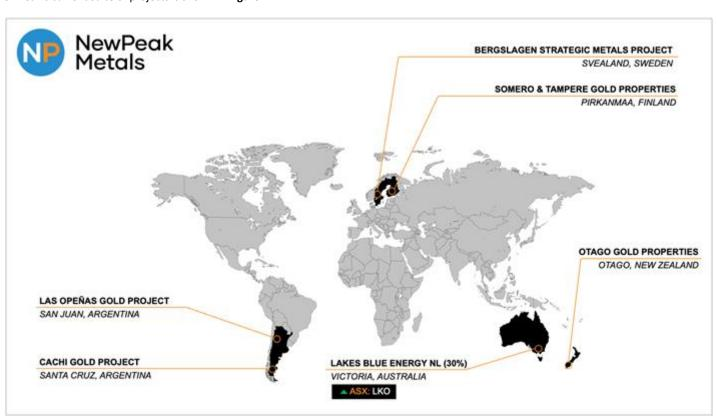


Figure 1 - Location of NewPeak Metals interests in world mineral properties and investments.

#### A. Strategy

NewPeak's 2022 goal is to focus on its most prospective exploration asset and seek partners for its other prospects:

- Implement a comprehensive exploration program for the Las Opeñas Gold project;
- Monetise its projects in NZ, Finland, Sweden and Cachi Gold in Argentina via joint ventures or sales;
- Source relevant funding in line with the Company's budget requirements; and
- Lakes Blue Energy NL advancing in value allowing the company options if future funding or value for its shareholders.



The Company has executed on this strategy and continues to work towards reaching one or more of the following milestones and objectives:

- Finland Gold seek joint venture partners to progress the exploration program.
- **Sweden Tungsten** further studies completed and seeking joint venture partners.
- Rationalise its New Zealand Gold exploration licences and seek joint venture partners.
- Argentina Las Opeñas Gold drilling planned in the first quarter of 2023 once funding secured.
- Argentina Las Cachi Gold maintaining a 35% interest in the project and seeking joint venture partners.
- Lakes Blue Energy was reinstated on the ASX in February 2022 and has some exciting gas development opportunities in Australia and PNG.

NewPeak's capital raising activities have been well supported throughout the year.

#### B. Cachi Gold Project, Argentina

NewPeak has several Gold properties in the Santa Cruz province of southern Argentina including Cachi, Halcon, Rosita Norte and Cañadon Agustin (Figure 2). The exploration of these properties is primarily in search of near surface epithermal vein systems. Across these properties the Cachi Gold Project is currently the most advanced and the major target of NewPeak. The Cachi Gold Project is a 46,892ha lease package located in the central-western region of Santa Cruz Province, Argentina, about 90 km north of the city of Gobernador Gregores and about 40 km west of the major arterial highway National Route N°12. The Cachi Gold Project is a vast Caldera hosted epithermal Gold vein system spanning over 10km across and 5km in width with over 15 high quality targets currently defined, which NewPeak is progressing through systematic exploration.

The Cachi Project has the potential to deliver a significant discovery similar to other projects in the geological region including Cerro Moro (Yamana), Cerro Negro (Newmont) and Cerro Vanguardia (AngloGold Ashanti).

The first phase of drilling proved that the Gold mineralisation found on surface, further extends at depth to over 200m. The results concluded that the Cachi Gold Project is a large epithermal system hosting both precious metals, including Gold and Silver, and base metals, such as Zinc and Lead.

The Company received the assay results from samples taken during the second phase of field exploration undertaken at Cachi during February 2022.

The samples were dispatched to the Alex Stewart Laboratories in Perito Moreno, Santa Cruz. Assaying methods requested included 30g Fire Assay with AAS finish for Gold analysis and 4 Acid Digest Multi-element analysis for 39 other elements which includes Silver. Notable rock chip results from the surface sampling across multiple areas at Cachi are:

- 6.62g/t Gold, 134g/t Silver, 7.4% Lead, 0.24% Copper and 0.22% Zinc from sample A10049 taken from the Patricia target
- 1.73g/t Gold from sample A05571 taken from the Simon target
- 1.02g/t Gold from sample A05582 taken from the Morena target
- 1.18g/t Gold from sample A05587 taken from the Morena target
- 1.06g/t Gold from sample A05600 taken from the Morena target
- 1.18g/t Gold, 8.96% Lead and 0.18% Copper from sample A10060 taken from the Patricia target

From the surface 124 samples collected, 43 samples are anomalous gold samples (>0.1 g/t Au) of which 6 samples are greater than 1g/t Au. The best sample returned from this phase of exploration was 6.6g/t Au from the Patricia target. This high-grade sample also returned 134g/t Silver, 7.4% Lead with minor copper and zinc.

These findings support the current strategy of focusing further exploration in this area with several vein systems in the SE part of the Cachi property remaining to be drill-tested.

NewPeak has decided to hold its ownership position at 35% and is working with its co-owner Tres Cerros Exploraciones S.R.L to seek a joint venture partner to advance the exploration of this prospective gold project.





Figure 2 - Cachi is located in the Deseado Massif in Santa Cruz Province, which is host to numerous multi-million-ounce, epithermal style Gold-Silver deposits. NewPeak's other leases are shown in white.

#### C. Las Opeñas Gold Project, Argentina

The Las Opeñas Gold Project is a 1,462ha lease located in the north-western region of San Juan Province, Argentina (**Figure 3**) at an elevation of 3,000m above sea level. The Project has excellent access, 60 km from the municipality of Rodeo, 200 km from the city of San Juan, and allows work throughout the year. Las Opeñas lies on the same structural trends of the Indio Belt which hosts several large deposits including the multi-million-ounce Gold deposits of Barrick Gold's Veladero and Pascua Lama.

NewPeak has focussed on the highly mineralised array of epithermal Gold and Silver veins, adjacent to a magmatic breccia system, named Belleza Target, likely to have formed from a deeper porphyry system which remains largely untested. The breccia has similar geological characteristics to Gold Field's Salares Nortes deposit in Chile which has several million ounces of Gold below 100m depth and a surface expression of only 200m by 300m.

An initial test phase drilling targeting the epithermal veins, was completed in 2019. This drilling resulted in confirmation of high-grade mineralized zones to moderate depths from surface. A second phase drilling program is being designed to further define the mineralisation of both the epithermal veins and the large Belleza breccia target. To support the design for the second phase drilling program, a successful Gradient Array Induced Polarisation Survey (GAIP) was undertaken. The GAIP survey focused on the Belleza Target and defined two large 600-800m long and 100-150m wide chargeability anomalies. One located in the North and one in the South.

Surface geological mapping and sampling were conducted across both chargeability zones to further assist planning for the drilling. The results of the surface sampling confirmed that Gold and base Metal mineralisation is strongest across the Northern anomaly returning a number of high grade rock chip results. The Northern anomaly displays the strongest surface indicators for precious metal and base metal mineralisation. In the Southern anomaly, the discovery of a new breccia zone and deeper geological chargeability response indicates the mineralisation still occurs, however may be deeper.

The Las Opeñas Gold Project has the potential to host a large intermediate sulphidation epithermal system of bulk tonnage Gold-Silver-Base Metal mineralisation, enhanced by structurally controlled high-grade precious metal mineralisation.

The Company is working on the planning of a circa 2,000 metre drilling campaign which is currently scheduled for the first quarter of 2023.





Figure 3 - Location map of Las Opeñas Gold Property

## D. Somero & Tampere Gold Projects, Finland

NewPeak has a suite of Gold projects in a region in Finland which currently hosts three Gold mines, Orivesi, Jokisivu and Kaapelinkulma, with a processing facility at Vammala (Figure 4), all operated by Dragon Mining Limited (HKEx: 1712). The two most advanced prospects in that suite are the Satulinmäki prospect and Hopeavouri prospect.

NewPeak undertook a drilling program at Satulinmäki consisting of 10 diamond drill holes for 1,955m. Drilling was focused on the main mineralisation zone identified in previous drilling, specifically referring to the NE-SW corridor. The aim of the drilling was to delineate apparent structurally controlled, high grade shoots within the southwest 300 x 200m portion of the corridor.

The final assay results from the drilling program were received in the year and they suggest the mineralisation is structurally controlled by a steeply dipping, broadly northeast striking foliation. The foliation hosts zones of varying intensity possibly representing shear zones. In conjunction with this is evidence of tight folding. A wide mineralised corridor has been defined by drilling to date, with zones of higher grades over short to medium intervals. The controls on these higher grade zones are not yet well understood but is believed to be related to the intensity of the shear zones and folding.

The best intersections from recent results include:

- 4m @ 5.64g/t Gold from 112m in drillhole SM0012 including 1m @ 19.75g/t Gold from 113m
- 12m @ 1.13g/t Gold from 196m in drillhole SM0014
- 4m @ 1.39g/t Gold from 257m in drillhole SM0010 including 1m @ 3.29g/t Gold from 260m
- 10m @ 1.03g/t Gold from 116.4m in drillhole SM0011

The Company engaged independent Swedish geological company Geovista to complete a NI 43-101 technical report of its Finnish prospects.

NewPeak has commenced the process of seeking joint venture partners to advance its Finland Gold project.



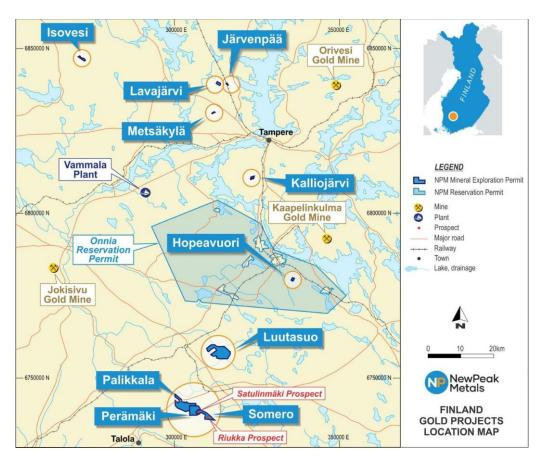


Figure 4 - NewPeak Metals Finland Gold permits.

# E. Strategic Metals Project, Sweden

In mid-2020, NewPeak acquired a portfolio of exploration permits in south-central Sweden, in the Bergslagen mining district near Grängesberg. The project was acquired as a Tungsten focused project, though significant levels of Copper, Lead, Zinc and Molybdenum were found in a sampling program, which has expanded the potential scope of the project. There are seven permits within the project: Yxsjöberg, Gubbo, Hörken, Högfors, Sandudden, Gänsen and Baggetorp covering a total area of 11,870Ha (Figure 5).

During the year work continued on the digitising of the historical Yxsjöberg mine area. This work is complementary to the drillhole data digitisation project competed previously. Both the drillhole and underground mine mapping data, will enable a 3D structural and geological model to be completed to identify to work required to advance the project towards resource definition. In conjunction with this work, the Company engaged independent Swedish geological company Geovista to complete a NI 43-101 technical report of its Sweden prospects.

NewPeak has commenced the process of seeking joint venture partners to advance its strategic metals project.



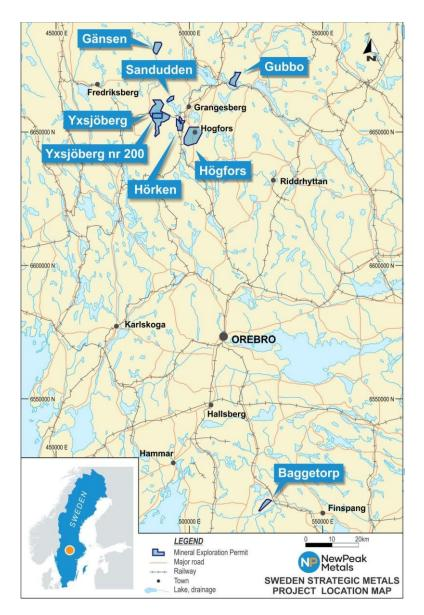


Figure 5 - Sweden Strategic Metals permit location map.

# F. Otago Gold Properties, New Zealand

NewPeak is rationalising its portfolio of mineral exploration permits in New Zealand. The Company is surrendering some permits and transferring others to its current joint venture partners.

It is anticipated that ultimately NewPeak will be left with what it considers to be the most prospective permits, being the Garibaldi permit (EPA 60677.01), which is currently under application and the Raggedy Range permit (EP 60733) which was recently awarded. Both sites are near Santana's Bendigo-Ophir project.

NewPeak was granted the exploration permit for Raggedy Range, which covers 448 hectares southeast of Santana's MEP 60311, in August 2022. The 8764-hectare Garibaldi application lies within an area offered by New Zealand Petroleum & Minerals as newly available acreage. It has been in consideration for about 18 months, and it is in the last stages of the evaluation process.

New Peak Metals holds or has applied for several gold tenements in the Otago region of New Zealand (Figure 6).



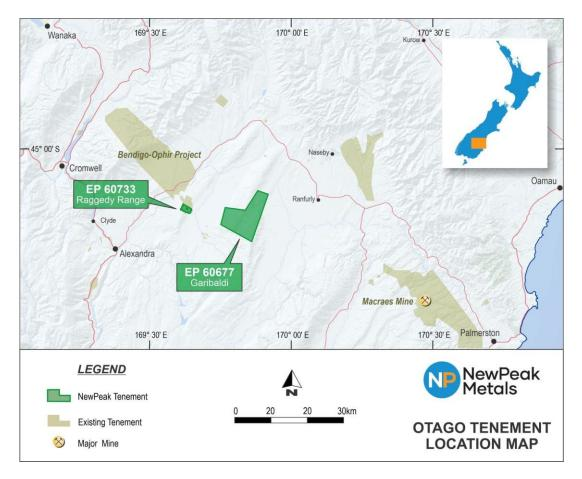


Figure 6 - Location of the Gold properties in Otago, New Zealand.

## G. Interest in Lakes Blue Energy NL (formerly Lakes Oil NL), Australia

NewPeak owns approximately 10 billion shares, or 22% of Lakes Blue Energy NL (ASX:LKO, previously Lakes Oil NL) ("LKO or Lakes Blue") which has a diversified portfolio of petroleum assets in Victoria, Queensland, South Australia and Papua New Guinea.

Lakes Blue recommenced trading on the ASX on 7 February 2022 and the Company has reinstated its LKO investment on to its balance sheet.

Lakes Blue released an Announcement to ASX relating to an agreement with TotalEnergies over PNG Petroleum Prospecting Licence 560. Refer to the ASX Announcement dated 12 July 2022 for full details as released by LKO. The highlights of the release were:

- Lakes Blue Energy has executed a Technical Cooperation Agreement with French Major, TotalEnergies, in respect of PNG Petroleum Prospecting Licence 560.
- Lakes Blue Energy will immediately commence outcrop rock and fluid sampling work.
- TotalEnergies will fully fund a staged exploration program in return for an option to acquire a 75% Participating Interest in the licence.
- Lakes Blue Energy will be carried for program costs including up to US\$30m for the first well drilled if TotalEnergies opts to enter into the license and proceeds to the drilling stage.
- Petroleum Prospecting Licence 560 contains the multi-Tcf Buna Prospect, one of the largest undrilled hydrocarbon structures in PNG.
- The main prospect Buna contains prospective resources of 3 tcf gas and seismic profiles reveal a number of flat spots interpreted to represent potential gas/liquid interfaces.

# Significant changes in the state of affairs

The company issued 3,149,588,736 new ordinary shares during the year, resulting in issued share capital increasing from \$36,296,146 to \$40,062,966 (refer note 15).

The company issued 1,430,000,010 options with an exercise date of 19 July 2023.

On 7 February 2022, an associate of the Company, Lakes Blue Energy NL, recommenced trading on the Australian Securities Exchange (ASX). Following Lakes Blue Energy NL's recommencement of trading on the ASX, the provision for the impairment of the investment held by NewPeak Metals Limited was partially reversed (refer note 10).



There were no other significant changes in the state of affairs of the Group during the financial year.

#### Matters subsequent to the end of the financial year

No matter or circumstance has arisen since 30 June 2022 that has significantly affected, or may significantly affect the Group's operations, the results of those operations, or the Group's state of affairs in future financial years.

#### Likely developments and expected results of operations

Not all information on likely developments in the operations of the Group and the expected results of operations has been included in this report because the directors believe it may result in unreasonable prejudice to the Group.

#### Material business risks

Ongoing funding requirements

The company's ability to raise further funding to meet both its operating and capital expenditure requirements depend upon a number of different factors. It is unlikely that the company will be able to obtain any debt financing. Were it able to secure such debt financing, the company would likely be required to accept restrictions on its operating activities. The company's operations are unlikely to generate any or sufficient cash flow to meet the company operating and capital expenditure needs in the near or medium terms.

Meanwhile the company's ability to raise further equity financing is very sensitive to negative market sentiment, and the recent global economic outlook may make it challenging for the company to raise new equity capital in the near future (particularly in light of the disruption to international trade and travel, and likely global economic contraction as a result of government and private sector reactions to the COVID 19 pandemic and the Russia/Ukraine conflict). Accordingly, there is no guarantee that the company will be able to secure additional funding on terms favourable to the company. Further the company notes that to the extent that the company can raise further additional equity, that financing will dilute existing Shareholders. If the company is unable to obtain additional financing as required, it may not have sufficient working capital to be able to meet its financial commitments as and when they arise, and will be unable to further progress its exploration programs.

COVID-19 Pandemic and natural disasters

The performance of the company will continue to be influenced by the overall condition of various markets for commodities that are the subject of the company's exploration and mining ambitions. In addition, the company's ability to continue operating is dependent on the health of the capital markets (both debt and equity) which the company needs to access in order to fund its ongoing operations. While these markets are always influenced by the general condition of the wider economy, the COVID-19 Pandemic has had a materially adverse effect on, and continues to have such an effect on these markets.

There is some continued uncertainty as to the future impact of the COVID-19 Pandemic including relation to government action, work stoppages, lockdowns, quarantines, travel restrictions and the impact on the Australian economy and securities markets, as well as those in countries where there may be a demand for the company's target commodities.

Operational risks

Prosperity for the company and its subsidiaries will depend largely upon an efficient and successful implementation of all the aspects of exploration, developments, business activities and management of commercial factors. The operations of the company and its subsidiaries may be disrupted by a variety of risks and hazards which are beyond the control of the company.

Exploration has been and will continue to be hampered on occasions by accidents, unforeseen cost changes, environmental considerations, unforeseen weather events, and other natural events including but not limited to the COVID-19 Pandemic.

Government policy and taxation

Changes in relevant taxation, interest rates, other legal, legislative and administrative regimes, and Government policies in Australia (at Federal and State level), may have an adverse effect on the assets, operations and ultimately the financial performance of company.

Commodity prices

The company's prospects and perceived value will be influenced from time to time by the prevailing short-term prices of the commodities targeted in exploration programs of the company and its subsidiaries. Commodity prices fluctuate and are affected by factors including supply and demand for mineral products, hedge activities associated with commodity markets, the costs of production and general global economic and financial market conditions. These factors may cause volatility which in turn, may affect the company's ability to finance its future exploration and/or bring the company's projects to market. As noted elsewhere above, the events relating to the COVID-19 Pandemic and the Russia/Ukraine war have had some impact on global demand for the company's target commodities. It is difficult if not impossible to accurately predict the direction of those markets in the short or medium terms.



Tenement risks All exploration permits in which company has an interest (directly or indirectly) will require compliance with certain

levels of expenditure and renewal from time to time. If for any reason expenditure requirements are not met or a licence or permit is not renewed then company may suffer damage and as a result may be denied the opportunity to

develop certain mineral resources.

Land access is critical for exploration and evaluation to succeed. Access to land for exploration purposes can be

affected by factors such as land ownership and Native title claims.

Environmental risks The various tenements which the company has interests in (whether directly or indirectly) are subject to laws and

regulations regarding environmental matters, which mean there are potential liability risks.

Exploration and production Tenements in which the company or its Related Bodies Corporate has an interest are at various stages of exploration.

There can be no assurance that exploration of the project areas will result in the discovery of an economic reserve.

Contractual risk The company's ability to efficiently conduct its operations in a number of respects depends upon a third-party product

and service providers and contracts have, in some circumstances, been entered into by the company and its subsidiaries in this regard. Any default under such contracts by a third party may adversely affect the company.

## **Environmental regulation**

Other than as part of the standard conditions attracting to its mining leases, the Group is not subject to any significant environmental regulation under Australian Commonwealth or State law.

#### Climate change risk

The Group does not consider that it currently has a material exposure to the risks associated with Climate Change. Accordingly, the Group does not consider it necessary to reflect any impact associated with Climate Change risks (eg. impairments, provisions) in its financial statements for the year ended 30 June 2022. The Group considers the following matters to be relevant to this conclusion:

- (i) the Group's activities are predominantly focussed on the discovery and definition phase of natural resource projects. The Group is not yet in a mine planning, development, construction or operational phase. Accordingly, having a predominantly greenfields exploration focus means that the Group currently has no significant man-made infrastructure that would be subject to the potential physical risks associated with Climate Change. Furthermore, the Group has a minimal carbon footprint and negligible emissions;
- (ii) the Group is not currently aware of any pending or proposed Climate Change related regulatory or legislative changes that would materially impact it, or its assets, at this time;
- (iii) the Group's exploration interests are predominantly focussed on minerals that are not expected to be impacted by the various categories of risk associated with Climate Change. These minerals include gold and tungsten, with potential credits for copper and zinc;
- (iv) other than as outlined above, the Group considers that it currently has limited exposure to the technological market and reputational risks associated with Climate Change.

# Information on directors

**Qualifications:** 

Name: Nicholas Mather
Title: Non-Executive Chairman

Experience and expertise: Nick Mather's special area of experience and expertise is the generation of and entry into undervalued

or unrecognized resource exploration opportunities. Nick has been involved in the junior resource sector at all levels for more than 25 years. In that time he has been instrumental in the delivery of major resource projects that have delivered significant gains to shareholders. As an investor, securing projects and financiers, leading exploration campaigns and managing emerging resource companies Nick brings a

wealth of valuable experience.

BSc (Hons, Geol), MAusIMM

Other current directorships: DGR Global Limited (since 26 October 2001)

Aus Tin Mining Limited (since 21 October 2010) Armour Energy Limited (since 18 December 2009)

Lakes Blue Energy NL (formerly Lakes Oil NL) (since 7 February 2012)

SolGold Plc, which is dual-listed on the London Stock Exchange and the Toronto Stock Exchange (since 11

May 2005)

Former directorships (last 3 years): Atlantic Lithium Limited (formerly IronRidge Resources Limited), which is listed on the London Stock

Exchange (AIM) (from 5 September 2007 to 28 June 2021)

Special responsibilities:ChairmanInterests in shares:96,858,076Interests in options:10,000,000Interests in rights:Nil



Name: Brian Moller

Title: Non-Executive Director

Qualifications: LLB (Hons)

Experience and expertise: Brian Moller is a corporate partner in the Brisbane based law firm HopgoodGanim. He was admitted as a

solicitor in 1981 and has been a partner since 1983. He practices almost exclusively in the corporate area with an emphasis on capital raising, mergers and acquisitions. Brian holds an LLB Hons from the University of Queensland and is a member of the Australian Mining and Petroleum Law Association. Brian acts for many public listed resource and industrial companies and brings a wealth of experience and expertise to

the board particularly in the corporate regulatory and governance areas.

Other current directorships: DGR Global Limited (since 2 October 2002)

Aus Tin Mining Limited (since 21 October 2010)
Platina Resources Limited (since 30 January 2007)

Tempest Minerals Limited – formerly Lithium Consolidated Mineral Exploration Limited (since 13 October

2016)

Lole Mining Limited (since 25 February 2022)

Former directorships (last 3 years): SolGold plc, which is dual-listed on the London Stock Exchange and the Toronto Stock Exchange (from 11

May 2005 to 15 December 2021)

Special responsibilities: Chair of the Audit and Risk Committee

Interests in shares: 82,633,524
Interests in options: 10,000,000
Interests in rights: Nil

Name: David Mason

Title: Non-Executive Director (Managing Director until 1 February 2022 and then Non-Executive Director

thereafter)

Qualifications: BSc (Hons), MBA, PGradDipBA, FAusIMM, MAICD

Experience and expertise: David Mason has a broad business, corporate and mining background achieved through working in the

exploration and mining industry for over 35 years throughout Australasia, Asia and Africa. David is a Director of Intra Energy Corporation Limited (ASX:IEC), a coal producer in East Africa. Prior to this, David had roles as Managing Director of Overseas & General Limited (ASX:OGL) an Indonesian mining company, and Operations Director of Haddington Resources (previously ASX:HDN) a diversified resource company, which took over the resource investment and mining service companies of Minvest International, a group he co-founded and managed. Mr Mason was formerly General Manager of the Swabara Group, which developed the Adaro Indonesia coal mine, the MHU coal mine, a suite of Indonesian exploration assets

and mining service companies.

Other current directorships: None Former directorships (last 3 years): None

Special responsibilities: Managing Director until 1 February 2022; and Member of the Audit and Risk Committee

Interests in shares:413,335,394Interests in options:10,000,000

Interests in rights: Nil



Name: Andrew Gladman
Title: Non-executive Director

Qualifications: MAppFin, BBus-Banking & Finance

Experience and expertise: Andrew Gladman has over 25

Andrew Gladman has over 25 years of experience in financial markets, corporate advisory and stockbroking with a passion for the resources space. He has been successful in raising capital for mining focused entities and is a long term believer that the sector offers opportunities that are currently underappreciated in an environment where momentum has become the dominant investment criteria.

Andrew began his career working for a Sydney based broking firm in 1994, proposing, opening and managing a Brisbane branch office for that firm in 1996 before joining Paul Morgan Securities in 1997, now Bell Potter Securities.

Andrew has run forums in Brisbane for the last 10 years bringing together Mining Companies and Investors, exposing him to over 300 companies on a one-on-one basis providing broad exposure and an extensive network in the sector including Retail/institutional investors, Commodity Traders/buyers,

Mining Service business and Corporates themselves.

Other current directorships: None Former directorships (last 3 years): None

Special responsibilities: Member of the Audit and Risk Committee

Interests in shares: 30,500,000
Interests in options: 10,000,000
Interests in rights: Nil

'Other current directorships' quoted above are current directorships for listed entities only and excludes directorships of all other types of entities, unless otherwise stated.

'Former directorships (last 3 years)' quoted above are directorships held in the last 3 years for listed entities only and excludes directorships of all other types of entities, unless otherwise stated.

#### **Company secretary**

Karl Schlobohm resigned as Company Secretary on 31 January 2022 and John Haley was appointed Company Secretary on the same date.

John is a Chartered Accountant and has 40 years of extensive Board, company secretarial and corporate finance experience, predominantly within the mining and resources industry. John also acts as the Company Secretary for ASX-listed Aus Tin Mining Limited.

# **Meetings of directors**

The number of meetings of the Company's Board of Directors ('the Board') held during the year ended 30 June 2022, and the number of meetings attended by each director were:

	Full Bo	Full Board		lanagement tee
	Attended	Held	Attended	Held
Brian Moller	7	7	2	2
Nicholas Mather	6	7	-	-
David Mason	6	7	2	2
Andrew Gladman	7	7	2	2

Held: represents the number of meetings held during the time the director held office.

#### Remuneration report (audited)

The remuneration report details the key management personnel remuneration arrangements for the Group, in accordance with the requirements of the Corporations Act 2001 and its Regulations.

Key management personnel are those persons having authority and responsibility for planning, directing and controlling the activities of the entity, directly or indirectly, including all directors.

<sup>\*</sup> Interests in the shares, options and rights of the company as at the date of resignation as a director.



The remuneration report is set out under the following main headings:

- Principles used to determine the nature and amount of remuneration
- Details of remuneration
- Service agreements
- Share-based compensation
- Additional information
- Additional disclosures relating to key management personnel

#### Principles used to determine the nature and amount of remuneration

The Group's remuneration strategy is designed to attract, motivate and retain employees and Non-Executive Directors by identifying and rewarding high performers and recognising the contribution of each employee to the continued growth and success of the Group.

The Board of Directors is responsible for determining and reviewing compensation arrangements for the Directors and the Executive team. The Board assesses the appropriateness of the nature and amount of remuneration of such officers on a periodic basis by reference to relevant employment market conditions with the overall objective of ensuring maximum stakeholder benefit from the retention of a high quality Board and Executive team. Such officers are given the opportunity to receive their base remuneration in a variety of forms including cash and fringe benefits. It is intended that the manner of payments chosen will be optimal for the recipient without creating undue cost for the Group. Further details on the remuneration of Directors and Executives are set out in this Remuneration Report.

The Group aims to reward the Executives with a level and mix of remuneration commensurate with their position and responsibilities within the Group. The Board's policy is to align Director and Executive objectives with shareholder and business objectives by providing a fixed remuneration component and offering long-term incentives.

In accordance with best practice corporate governance, the structure of Non-Executive Director and Executive remuneration is separate and distinct.

#### Non-executive directors remuneration

The Board seeks to set aggregate remuneration at a level which provides the Company with the ability to attract and retain Directors of the highest calibre, whilst incurring a cost which is acceptable to shareholders. The Company's specific policy for determining the nature and amount of remuneration of Board members of the Company is as follows.

The Constitution of the Company provides that the Non-executive Directors are entitled to remuneration as determined by the Company in general meeting to be apportioned among them in such manner as the Directors agree and, in default of agreement, equally. The aggregate remuneration currently determined by the Company is \$350,000 per annum. Additionally, Non-executive Directors are entitled to be reimbursed for properly incurred expenses.

If a Non-executive Director performs extra services, which in the opinion of the Directors are outside the scope of the ordinary duties of the Director, the Company may remunerate that Director by payment of a fixed sum determined by the Directors in addition to or instead of the remuneration referred to above. However, no payment can be made if the effect would be to exceed the maximum aggregate amount payable to Non-executive Directors. A Non-executive Director is entitled to be paid travelling and other expenses properly incurred by them in attending Director's or general meetings of the Company or otherwise in connection with the business of the Company.

Directors may have the opportunity to qualify for participation in the Company's Employee Share Option Plan (ESOP), subject to corporate governance considerations and the approval of shareholders.

The remuneration of Non-Executive Directors for the year ended 30 June 2022 is detailed in this Remuneration Report.

## Executive remuneration

The Company aims to reward the Executives with a level and mix of remuneration commensurate with their position and responsibilities within the Company and so as to:

- align the interests of Executives with those of shareholders;
- link reward with the strategic goals and performance of the Company; and
- ensure total remuneration is competitive by market standards.

The remuneration of the Executives may from time to time be fixed by the Board. The remuneration will comprise a fixed remuneration component and also may include offering specific short and long-term incentives, in the form of:

- performance based salary increases and/or bonuses; and/or
- the issue of options.

The remuneration of the Executives employed by the Company for the year ended 30 June 2022 is detailed in this Remuneration Report.

#### Consolidated entity performance and link to remuneration

During the financial year, the Company has generated losses as its principal activity was mineral exploration.



At 30 June 2022 the market price of the Company's ordinary shares was \$0.001 per share (30 June 2021: \$0.002 per share). No dividends were paid during the year ended 30 June 2022.

As the Company is still in the exploration and development stage, the link between remuneration, Company performance and shareholder wealth is tenuous. Share prices are subject to the influence of metals prices and market sentiment toward the sector, and as such increases or decreases may occur quite independent of Executive performance or remuneration.

#### Use of remuneration consultants

The Company did not engage remuneration consultants to prepare a formal remuneration report during the financial year ended 30 June 2022.

Voting and comments made at the company's 26 November 2021 Annual General Meeting ('AGM')

At the 26 November 2021 AGM, 97.48% of the votes received supported the adoption of the remuneration report for the year ended 30 June 2021. The Company did not receive any specific feedback at the AGM regarding its remuneration practices.

#### Details of remuneration

#### Amounts of remuneration

Details of the remuneration of key management personnel of the Group are set out in the following tables.

The key management personnel of the Group consisted of the following directors of NewPeak Metals Limited:

- Nicholas Mather
- Brian Moller
- David Mason Managing Director until 1 February 2022 and then Non-Executive Director thereafter
- Andrew Gladman

#### And the following persons:

- Boyd White Interim Chief Executive Officer (appointed 1 February 2022), Chief Development Executive (NewPeak Metals) and Managing Director of Dark Horse Energy Holdings Pty Ltd, a 100% owned subsidiary of the Company
- John Haley Company Secretary and Chief Financial Officer (appointed 31 January 2022)
- Karl Schlobohm Company Secretary and Interim Chief Financial Officer (appointed 10 November 2020, resigned 31 January 2022)
- Jason McNamara Principal Geologist (appointed 1 October 2020, resigned 7 March 2022)

	Short-term benefits	Post- employment benefits	Share-based payments	
2022	Cash salary and fees \$	Super- annuation \$	Equity- settled \$	Total \$
Non-Executive Directors:				
Nicholas Mather	50,000	-	-	50,000
Brian Moller	50,000	-	-	50,000
Andrew Gladman	50,000	-	-	50,000
David Mason <sup>(1)</sup>	20,833	-	-	20,833
Executive Directors:				
David Mason <sup>(1)</sup>	175,000	-	-	175,000
Other Key Management Personnel:				
Boyd White <sup>(2)</sup>	275,000	-	-	275,000
John Haley <sup>(3)</sup>	13,100	-	-	13,100
Karl Schlobohm <sup>(3)</sup>	27,554	-	-	27,554
Jason McNamara <sup>(4)</sup>	162,681	14,779		177,460
	824,168	14,779		838,947

- (1) David Mason was the Company's Managing Director until 1 February 2022 and then Non-Executive Director thereafter.
- (2) Boyd White was appointed as interim Chief Executive Officer on 1 February 2022.
- (3) Karl Schlobohm resigned as Company Secretary and Chief Financial Officer on 31 January 2022 and John Haley was appointed from this date.
- (4) Jason McNamara resigned on 7 March 2022.



		Post-		
	Short-term	employment	Share-based	
	benefits	benefits	payments	
	Cash salary	Super-	Equity-	
	and fees	annuation	settled	Total
2021	\$	\$	\$	\$
Non-Executive Directors:				
Nicholas Mather	46,667	-	-	46,667
Brian Moller	46,667	-	-	46,667
Andrew Gladman <sup>(1)</sup>	33,333	-	-	33,333
Jason Beckton <sup>(1)</sup>	9,998	-	-	9,998
Executive Directors:				
David Mason	280,000	-	-	280,000
Other Key Management Personnel:				
Boyd White	118,003	-	-	118,003
Karl Schlobohm <sup>(2)</sup>	46,666	-	-	46,666
Jason McNamara <sup>(3)</sup>	146,997	13,965	-	160,962
Priy Jayasuriya <sup>(4)</sup>	-	-	-	-
	728,331	13,965	-	742,296

- (1) Jason Beckton resigned on 9 October 2020 and Andrew Gladman was appointed on 21 October 2020.
- (2) Karl Schlobohm was appointed as Interim CFO on 20 November 2020, and is remunerated by DGR Global Ltd for acting in that role.
- (3) Jason McNamara was appointed on 1 October 2020.
- (4) Priy Jayasuriya resigned on 10 November 2020. He was remunerated by DGR Global Ltd.

In response to COVID-19 Directors and Key Management Personnel agreed to a 20% reduction in fees commencing 1 May 2020. The reduction remained in place for a six-month period.

The proportion of remuneration linked to performance and the fixed proportion of remuneration are as follows:

	Fixed remun	eration	At risk -	STI	At risk -	LTI
Name	2022	2021	2022	2021	2022	2021
Non-Executive Directors:						
Nicholas Mather	100%	100%	_	_	_	_
Brian Moller	100%	100%	_	_	_	_
Jason Beckton <sup>(1)</sup>	-	100%	-	-	-	-
Andrew Gladman	100%	100%	-	-	-	-
Executive Directors:						
David Mason	100%	100%	-	-	-	-
Other Key Management Personnel:						
Boyd White	100%	100%	-	-	-	-
John Haley <sup>(2)</sup>	100%	-	-	-	-	-
Karl Schlobohm	100%	100%	-	-	-	-
Priy Jayasuriya <sup>(3)</sup>	-	100%	-	-	-	-
Jason McNamara <sup>(4)</sup>	100%	100%	-	-	-	-

- (1) Jason Beckton resigned on 9 October 2020.
- (2) John Haley was appointed as Company Secretary and Chief Financial Officer on 31 January 2022.
- (3) Priy Jayasuriya was remunerated by DGR Global Limited. He resigned on 10 November 2020.
- (4) Jason McNamara resigned on 7 March 2022.



## Service agreements

It is the Board's policy that employment agreements are entered into with all Executives.

The terms of appointment for Non-Executive Directors are set out in letters of appointment.

Salaried Executives are entitled to their statutory entitlements of accrued annual leave and long service leave together with any superannuation on termination. No other termination payments are payable.

Employment contracts entered into with Executives contain the following key terms:

EventCompany PolicyPerformance based salary increases and/or bonusesBoard discretionShort and long-term incentives, such as optionsBoard discretionResignation/notice period3 monthsSerious misconductCompany may terminate at any time

Payouts upon resignation or termination, outside industrial regulations (i.e. 'golden handshakes')

None

Duration No fixed duration

On 1 March 2018, David Mason was appointed to act as the Company's Managing Director on a full-time basis for an annual salary of \$300,000. Short and long-term incentives may be payable based on performance at the sole discretion of the Board and there are no benefits payable on termination. On 1 February 2022, David resigned as the Company's Managing Director and was a Non-Executive Director thereafter with monthly Director's fees payable of \$4,167, being \$50,000 annually.

On 1 February 2022, Boyd White was appointed as interim Chief Executive Officer. Boyd is paid through an agreement for services with New Energy Capital for a monthly fee of \$25,000 which commenced in August 2021. Short and long-term incentives may be payable based on performance at the sole discretion of the Board and there are no benefits payable on termination or superannuation entitlements. 3 months' notice is required to be given for termination by Boyd White and 6 months' notice was to be given for termination by the Company.

On 31 January 2022, John Haley was appointed as Company Secretary and Chief Financial Officer. John is paid through a contract for services which commenced on 26 November 2021, with no fixed term duration, at a rate of \$100 per hour. The termination notice period is 2 months.

Jason McNamara was the previous Exploration Manager. Jason was employed on a full-time basis from 1 October 2020 for an annual salary of \$225,000 with the option to participate in the Company Employee Share Option Plan Scheme following the successful completion of the probation period. Jason was entitled to an annual performance bonus at the sole discretion of the Board. The termination notice period was 3 months' written notice. Jason resigned on 7 March 2022 and remains a consultant of the Company.

#### Share-based compensation

Issue of shares

There were no shares issued to directors and other key management personnel as part of compensation during the year ended 30 June 2022.

#### **Options**

During the financial year ended 30 June 2022 and 30 June 2021, there were no options granted as remuneration to key management personnel and there were no options over unissued shares at 30 June 2022 held by key management personnel that were granted as remuneration.

# Performance rights

There were no performance rights over ordinary shares issued to directors and other key management personnel as part of compensation that were outstanding as at 30 June 2022.

## **Additional information**

The factors that are considered to affect total shareholders return ('TSR') are summarised below:

	2022	2021	2020	2019	2018
Share price at financial year end (cents)	0.100	0.200	0.300	0.400	1.700
Basic earnings per share (cents per share)	0.040	(0.040)	(0.400)	(0.200)	(0.300)



# Additional disclosures relating to key management personnel

#### Shareholding

The number of shares in the Company held during the financial year by each director and other members of key management personnel of the Group, including their personally related parties, is set out below:

Ordinary shares	Balance at the start of the year	Granted as compensation	Options exercised	Net change other*	Balance at the end of the year
Directors					
Nicholas Mather	76,858,076	-	-	20,000,000	96,858,076
Brian Moller	62,633,524	-	-	20,000,000	82,633,524
David Mason	328,057,819	-	-	85,277,575	413,335,394
Andrew Gladman	10,500,000	-	-	20,000,000	30,500,000
Other Key Management Personnel					
Boyd White	117,594,270	-	-	-	117,594,270
Karl Schlobohm	73,689,009	-	-	(73,689,009)	-
John Haley	100,000	-	-	-	100,000
Jason McNamara		<u> </u>	<u>-</u>	<u> </u>	-
	669,432,698		-	71,588,566	741,021,264

<sup>\*</sup> Includes the net balance of shares acquired or sold on market or pursuant to the capital raisings during the year and / or held on appointment/resignation. A net change of 20,000,000 each for Nicholas Mather, Brian Moller, David Mason and Andrew Gladman was in relation to the Share Purchase Plan. During the year, David Mason acquired a further 10,694,242 ordinary shares in off-market transfers, and was issued 54,583,333 ordinary shares as part of a debt conversion for services rendered and pursuant to the Director's Fee Plan.

#### Option holding

The number of options over ordinary shares in the Company held during the financial year by each director and other members of key management personnel of the Group, including their personally related parties, is set out below:

Options over ordinary shares	Balance at the start of the year	Granted remuneration	Exercised	Expired/ forfeited/ other*	Balance at the end of the year
oparation or an arrange of the second of the second or an arrange of the second or a					
Directors					
Nicholas Mather	-	-	-	10,000,000	10,000,000
Brian Moller	-	-	-	10,000,000	10,000,000
David Mason	-	-	-	10,000,000	10,000,000
Andrew Gladman	-	-	-	10,000,000	10,000,000
Other Key Management Personnel					
Boyd White	-	-	-	-	-
John Haley	-	=	-	-	-
Jason McNamara					
			<u>-</u> .	40,000,000	40,000,000

<sup>\*</sup> Includes options granted on 27 October 2021 that were issued as free attaching options to participants of the Share Purchase Plan (SPP) that was announced on 12 August 2021 for registered shareholders.

# $Other\ transactions\ with\ key\ management\ personnel\ and\ their\ related\ parties$

Mr Brian Moller (a Director), is a partner in the Australian firm HopgoodGanim Lawyers. For the year ended 30 June 2022, \$87,078 (2021: \$36,762) was paid or payable to HopgoodGanim Lawyers for the provision of legal services to the Group. The services were based on normal commercial terms and conditions. The total current amount payable at year end was \$60,315 (2021: \$18,120).



The Group had a commercial arrangement with DGR Global Limited (common Directors include Nicholas Mather and Brian Moller), which ceased in January 2022, for the provision of various services, whereby DGR Global provided resources and services including the provision of its administration staff, its premises (for the purposes of conducting the Company's business operations), use of existing office furniture, equipment and stationery, together with general telephone, IT infrastructure, reception and other office facilities (Services). In consideration for the provision of the Services, the Group paid DGR Global a monthly administration fee. For the year ended 30 June 2022, \$175,000 (2021: \$300,000) was paid or payable to DGR Global Limited. The total current amount payable at year end was \$40,900 (2021: \$165,115).

A Director, Mr David Mason, provided loans of \$182,374 to the Group during the year ended 30 June 2020. Interest was payable at the rate of 9%p.a. on the loans provided and Mr Mason agreed for the loan and accrued interest to be repaid at such time as the Company had sufficient working capital. \$100,000 was repaid during the year ended 30 June 2021 and the remaining balance was repaid during the year ended 30 June 2022. The total balance outstanding at 30 June 2022 was \$nil (2021: \$77,994).

Aggregate amounts of each of the above types of other transactions with key management personnel and their related entities:

Statement of profit or loss and other comprehensive income:

Amounts recognised as expenses

Administration fees: \$175,000 (2021: \$300,000) Legal expenses: \$87,078 (2021: \$36,762) Interest expense: \$1,377 (2021: \$20,360)

Statement of financial position:

Amounts recognised as trade and other payables Trade payables: \$101,215 (2021: \$183,235)

Amounts recognised as borrowings Short term loans: \$nil (2021: \$77,994)

This concludes the remuneration report, which has been audited.

#### **Shares under option**

Unissued ordinary shares of NewPeak Metals Limited under option at the date of this report are as follows:

Grant date	Expiry date	Exercise Number price under option
27 October 2021	19 July 2023	\$0.00400 813,000,010
16 February 2022	19 July 2023	\$0.00400 615,000,000
24 May 2022	19 July 2023	\$0.00400 2,000,000

1,430,000,010

No person entitled to exercise the options had or has any right by virtue of the option to participate in any share issue of the Company or of any other body corporate.

#### Shares under performance rights

There were no unissued ordinary shares of NewPeak Metals Limited under performance rights outstanding at the date of this report.

# Shares issued on the exercise of options

There were no ordinary shares of NewPeak Metals Limited issued on the exercise of options during the year ended 30 June 2022 and up to the date of this report.

#### Shares issued on the exercise of performance rights

There were no ordinary shares of NewPeak Metals Limited issued on the exercise of performance rights during the year ended 30 June 2022 and up to the date of this report.

#### Indemnity and insurance of officers

The Company has indemnified the directors and executives of the Company for costs incurred, in their capacity as a director or executive, for which they may be held personally liable, except where there is a lack of good faith.



During the financial year, the Company paid a premium in respect of a contract to insure the directors and executives of the Company against a liability to the extent permitted by the Corporations Act 2001. The contract of insurance prohibits disclosure of the nature of the liability and the amount of the premium.

#### Indemnity and insurance of auditor

The Company has not, during or since the end of the financial year, indemnified or agreed to indemnify the auditor of the Company or any related entity against a liability incurred by the auditor.

During the financial year, the Company has not paid a premium in respect of a contract to insure the auditor of the Company or any related entity.

#### Proceedings on behalf of the Company

No person has applied to the Court under section 237 of the Corporations Act 2001 for leave to bring proceedings on behalf of the Company, or to intervene in any proceedings to which the Company is a party for the purpose of taking responsibility on behalf of the Company for all or part of those proceedings.

#### **Non-audit services**

There were no non-audit services provided during the financial year by the auditor.

## Officers of the Company who are former partners of BDO Audit Pty Limited

There are no officers of the Company who are former partners of BDO Audit Pty Limited.

#### Auditor's independence declaration

A copy of the auditor's independence declaration as required under section 307C of the Corporations Act 2001 is set out immediately after this directors' report.

#### **Auditor**

BDO Audit Pty Limited continues in office in accordance with section 327 of the Corporations Act 2001.

This report is made in accordance with a resolution of directors, pursuant to section 298(2)(a) of the Corporations Act 2001.

On behalf of the directors

David Mason Director

30 September 2022 Brisbane





Tel: +61 7 3237 5999 Fax: +61 7 3221 9227 www.bdo.com.au Level 10, 12 Creek St Brisbane QLD 4000 GPO Box 457 Brisbane QLD 4001 Australia

# DECLARATION OF INDEPENDENCE BY T J KENDALL TO THE DIRECTORS OF NEWPEAK METALS LIMITED

As lead auditor of NewPeak Metals Limited for the year ended 30 June 2022, I declare that, to the best of my knowledge and belief, there have been:

- 1. No contraventions of the auditor independence requirements of the *Corporations Act 2001* in relation to the audit; and
- 2. No contraventions of any applicable code of professional conduct in relation to the audit.

This declaration is in respect of NewPeak Metals Limited and the entities it controlled during the year.

T J Kendall Director

**BDO Audit Pty Ltd** 

-in goudall

Brisbane, 30 September 2022

# NewPeak Metals Limited Contents 30 June 2022



Statement of profit or loss and other comprehensive income	23
Statement of financial position	24
Statement of changes in equity	25
Statement of cash flows	26
Notes to the financial statements	27
Directors' declaration	52
Independent auditor's report to the members of NewPeak Metals Limited	53
Shareholder information	57

## **General information**

The financial statements cover NewPeak Metals Limited as a Group consisting of NewPeak Metals Limited and the entities it controlled at the end of, or during, the year. The financial statements are presented in Australian dollars, which is NewPeak Metals Limited's functional and presentation currency.

NewPeak Metals Limited is a listed public company limited by shares, incorporated and domiciled in Australia. Its registered office and principal place of business is:

Level 27 111 Eagle Street Brisbane QLD 4000

A description of the nature of the Group's operations and its principal activities are included in the directors' report, which is not part of the financial statements.

The financial statements were authorised for issue, in accordance with a resolution of directors, on 30 September 2022. The directors have the power to amend and reissue the financial statements.

# NewPeak Metals Limited Statement of profit or loss and other comprehensive income For the year ended 30 June 2022



		Consolida	ited
	Note	2022	2021
		\$	\$
Share of losses of associates accounted for using the equity method	10	(2,712,667)	_
Other income	4	35,665	30,008
Interest revenue		18	347
Reversal of impairment – investment in associate	10	5,469,237	-
Expenses			
Consultancy fees		(309,120)	(135,017)
Directors fees including Managing Director		(346,325)	(289,165)
Employee benefits expense		(198,011)	(137,733)
Exploration costs written-off	11	(147,751)	(350,982)
Depreciation expense		(10,712)	(5,356)
General administrative overheads		(153,181)	(104,022)
Impairment of exploration costs	11	(1,029,218)	_
Insurances		(41,500)	(48,410)
Loss on equity settled liability		-	(58,908)
Legal expenses		(7,052)	(80,543)
Management fees	26	(175,000)	(300,000)
Marketing and promotion		(38,768)	(178,457)
Project generation		-	(31,216)
Regulatory and compliance expenses		(209,293)	(139,267)
Rehabilitation		(203,233)	(20,714)
Finance costs	5	(64,443)	(88,726)
		(2,730,374)	(1,968,516)
Total expenses	-	(2,730,374)	(1,900,510)
Profit/(loss) before income tax expense		61,879	(1,938,161)
Income tax expense	6		
Profit/(loss) after income tax expense for the year attributable to the owners of NewPeak Metals			
Limited		61,879	(1,938,161)
Other comprehensive income			
Items that may be reclassified subsequently to profit or loss			
Foreign currency translation	-	(394,465)	(57,643)
Other comprehensive income for the year, net of tax	_	(394,465)	(57,643)
Total community income for the year attributable to the groupers of New Pool, Motale Limited		(222 596)	(1.005.904)
Total comprehensive income for the year attributable to the owners of NewPeak Metals Limited	=	(332,586)	(1,995,804)
		Cents	Cents
Basic earnings per share	32	0.001	(0.041)
Diluted earnings per share	32	0.001	(0.041)
•			



	Consolid	ated
Note	2022	2021
	\$	\$
Assets		
Current assets		
Cash and cash equivalents 7	314,486	566,453
Other receivables 8	60,009	107,781
Total current assets	374,495	674,234
Non-current assets		
Investments accounted for using the equity method 10	2,756,570	-
Property, plant and equipment	36,104	46,815
Exploration and evaluation 11	6,223,361	5,463,734
Other non-current assets 9	73,903	51,128
Total non-current assets	9,089,938	5,561,677
Total assets	9,464,433	6,235,911
Liabilities		
Current liabilities		
Trade and other payables 12	567,427	689,291
Borrowings 13	-	77,994
Employee benefits 14		5,854
Total current liabilities	567,427	773,139
Non-current liabilities		
Provisions	1,931	1,931
Total non-current liabilities	1,931	1,931
Total liabilities	569,358	775,070
Net assets	8,895,075	5,460,841
Equity		
Issued capital 15	40,062,966	36,296,146
Other equity 16	373,333	373,333
Reserves 17	(1,633,949)	(1,239,484)
Accumulated losses	(29,907,275)	(29,969,154)
Total equity	8,895,075	5,460,841

# NewPeak Metals Limited Statement of changes in equity For the year ended 30 June 2022



Consolidated	Issued capital \$	Other equity \$	Reserves \$	Accumulated losses \$	Total equity \$
Balance at 1 July 2020	30,986,595	373,333	(1,181,841)	(28,030,993)	2,147,094
Loss after income tax expense for the year Other comprehensive income for the year, net of tax		- -	- (57,643)	(1,938,161)	(1,938,161) (57,643)
Total comprehensive income for the year	-	-	(57,643)	(1,938,161)	(1,995,804)
Transactions with owners in their capacity as owners: Contributions of equity, net of transaction costs (note 15)	5,309,551	<u> </u>	<u> </u>	<u> </u>	5,309,551
Balance at 30 June 2021	36,296,146	373,333	(1,239,484)	(29,969,154)	5,460,841
Consolidated	Issued capital \$	Other equity \$	Reserves \$	Accumulated losses \$	Total equity \$
Consolidated  Balance at 1 July 2021	capital	equity		losses	• •
	capital \$	equity \$	\$	losses \$	\$
Balance at 1 July 2021  Profit after income tax expense for the year	capital \$	equity \$	\$ (1,239,484)	losses \$ (29,969,154)	\$ 5,460,841 61,879
Balance at 1 July 2021  Profit after income tax expense for the year Other comprehensive income for the year, net of tax	capital \$	equity \$	\$ (1,239,484) - (394,465)	losses \$ (29,969,154) 61,879	\$ 5,460,841 61,879 (394,465)

# **NewPeak Metals Limited** Statement of cash flows For the year ended 30 June 2022



		Consolidated	
	Note	2022	2021
		\$	\$
Cook flows from an author activities			
Cash flows from operating activities		10 110	(20,000)
Receipts from customers (inclusive of GST)		10,119	(29,000)
Payments to suppliers and employees (inclusive of GST)		(946,542)	(579,793)
Joint venture partnership distributions received		(5,524)	<del>-</del>
Interest received		18	347
Interest and other finance costs paid	_	(63,066)	(68,366)
Net cash used in operating activities	31 _	(1,004,995)	(676,812)
Cash flows from investing activities			
Payments for asset acquisitions		-	(75,000)
Payments for property, plant and equipment		-	(52,171)
Payments for exploration and evaluation assets		(2,291,061)	(3,009,542)
Payments for security deposits		(22,775)	(8,265)
rayments for security deposits	<del>-</del>	(22,773)	(0,200)
Net cash used in investing activities	_	(2,313,836)	(3,144,978)
Cash flows from financing activities			
Proceeds from issue of shares		3,509,000	4,119,975
Share issue transaction costs	15	(362,765)	(267,673)
Repayment of borrowings	31	(79,371)	(100,000)
	_	• • • • • • • • • • • • • • • • • • • •	
Net cash from financing activities	_	3,066,864	3,752,302
Net decrease in cash and cash equivalents		(251,967)	(69,488)
Cash and cash equivalents at the beginning of the financial year	_	566,453	635,941
Cash and cash equivalents at the end of the financial year	7	314,486	566,453
cash and cash equivalents at the end of the illiancial year	, <u> </u>	314,480	300,433



# Note 1. Significant accounting policies

The principal accounting policies adopted in the preparation of the financial statements are set out either in the respective notes or below. These policies have been consistently applied to all the years presented, unless otherwise stated.

## New or amended Accounting Standards and Interpretations adopted

The Group has adopted all of the new or amended Accounting Standards and Interpretations issued by the Australian Accounting Standards Board ('AASB') that are mandatory for the current reporting period. Adoption of these new and amended accounting standards and interpretations did not have a material impact to the financial statements.

Any new or amended Accounting Standards or Interpretations that are not yet mandatory have not been early adopted.

#### Going concern

For the year ended 30 June 2022, the consolidated entity incurred a loss after income tax of \$5,407,358 after excluding the reversal of the impairment of the investment in the associate and the consolidated entity incurred net cash outflows from operating activities of \$1,004,995. At 30 June 2022, the consolidated entity had cash and cash equivalents of \$314,486 and net current liabilities of \$192,932.

These conditions give rise to a material uncertainty which may cast significant doubt over the consolidated entity's ability to continue as a going concern.

The ability of the consolidated entity to continue as a going concern is dependent upon the consolidated entity being able to manage its liquidity requirements by taking some or all of the following actions:

- (1) Raising additional capital or securing other forms of financing, as and when necessary to meet the levels of expenditure required for the consolidated entity to continue to earn into the mineral properties in which it has an interest (earn in expenditure) and to meet the consolidated entity's working capital requirements;
- (2) Reducing its level of capital expenditure through farm-outs and/or joint ventures; and
- (3) Reducing its working capital expenditure.

Notwithstanding the above, the Directors have concluded that the going concern basis of preparation of the financial statements is appropriate and any uncertainty regarding going concern is mitigated by the following:

- Proven ability of the consolidated entity to raise the necessary funding or settle debts via the issuance of shares, as evidenced by the raising of \$3,509,000 in cash (before share issue transaction costs) raised by way of a private placement and share purchase plan during the 30 June 2022 financial year as well as the conversion into shares of \$500,875 in debts.
- NewPeak Metals Limited's 10,008,714,010 shareholding in Lakes Blue Energy was released from escrow on 7 August 2022. The closing share price of Lakes Blue Energy on this date was \$0.0010, valuing Newpeak Metals Limited's shares at \$10,008,714.

Based on the above, the Directors are of the opinion that at the date of signature of the financial report there are reasonable and supportable grounds to believe that the consolidated entity will be able to meet its liabilities from its assets in the ordinary course of business, for a period of not less than 12 months from the date of this financial report and has accordingly prepared the financial report on a going concern basis.

Should the consolidated entity be unable to continue as a going concern, it may be required to realise its assets and liabilities other than in the ordinary course of business, and at amounts that differ from those stated in the financial statements. The financial statements do not include any adjustments relating to the recoverability and classification of recorded asset amounts, or to the amount and classification of liabilities that might be required should the consolidated entity not be able to continue as a going concern.

# **Basis of preparation**

These general purpose financial statements have been prepared in accordance with Australian Accounting Standards and Interpretations issued by the Australian Accounting Standards Board ('AASB') and the Corporations Act 2001, as appropriate for for-profit oriented entities. These financial statements also comply with International Financial Reporting Standards as issued by the International Accounting Standards Board ('IASB').

#### Historical cost convention

The financial statements have been prepared under the historical cost convention.

## Critical accounting estimates

The preparation of the financial statements requires the use of certain critical accounting estimates. It also requires management to exercise its judgement in the process of applying the Group's accounting policies. The areas involving a higher degree of judgement or complexity, or areas where assumptions and estimates are significant to the financial statements, are disclosed in note 2.

#### Parent entity information

In accordance with the Corporations Act 2001, these financial statements present the results of the Group only. Supplementary information about the parent entity is disclosed in note 27.



## Note 1. Significant accounting policies (continued)

#### Principles of consolidation

The consolidated financial statements incorporate the assets and liabilities of all subsidiaries of NewPeak Metals Limited ('Company' or 'parent entity') as at 30 June 2022 and the results of all subsidiaries for the year then ended. NewPeak Metals Limited and its subsidiaries together are referred to in these financial statements as the 'Group' or 'consolidated entity'.

Subsidiaries are all those entities over which the Group has control. The Group controls an entity when the Group is exposed to, or has rights to, variable returns from its involvement with the entity and has the ability to affect those returns through its power to direct the activities of the entity. Subsidiaries are fully consolidated from the date on which control is transferred to the Group. They are de-consolidated from the date that control ceases.

Intercompany transactions, balances and unrealised gains on transactions between entities in the Group are eliminated. Unrealised losses are also eliminated unless the transaction provides evidence of the impairment of the asset transferred. Accounting policies of subsidiaries have been changed where necessary to ensure consistency with the policies adopted by the Group or consolidated Entity.

The acquisition of subsidiaries is accounted for using the acquisition method of accounting. A change in ownership interest, without the loss of control, is accounted for as an equity transaction, where the difference between the consideration transferred and the book value of the share of the non-controlling interest acquired is recognised directly in equity attributable to the parent.

Where the Group loses control over a subsidiary, it derecognises the assets including goodwill, liabilities and non-controlling interest in the subsidiary together with any cumulative translation differences recognised in equity. The Group recognises the fair value of the consideration received and the fair value of any investment retained together with any gain or loss in profit or loss.

#### Foreign currency translation

The financial statements are presented in Australian dollars, which is NewPeak Metals Limited's functional and presentation currency.

#### Foreign currency transactions

Foreign currency transactions are translated into Australian dollars using the exchange rates prevailing at the dates of the transactions. Foreign exchange gains and losses resulting from the settlement of such transactions and from the translation at financial year-end exchange rates of monetary assets and liabilities denominated in foreign currencies are recognised in profit or loss.

# Foreign operations

The assets and liabilities of foreign operations are translated into Australian dollars using the exchange rates at the reporting date. The revenues and expenses of foreign operations are translated into Australian dollars using the average exchange rates, which approximate the rates at the dates of the transactions, for the period. All resulting foreign exchange differences are recognised in other comprehensive income through the foreign currency reserve in equity.

The foreign currency reserve is recognised in profit or loss when the foreign operation or net investment is disposed of.

# Revenue recognition

#### Interest

Interest revenue is recognised as interest accrues using the effective interest method. This is a method of calculating the amortised cost of a financial asset and allocating the interest income over the relevant period using the effective interest rate, which is the rate that exactly discounts estimated future cash receipts through the expected life of the financial asset to the net carrying amount of the financial asset.

## Current and non-current classification

Assets and liabilities are presented in the statement of financial position based on current and non-current classification.

An asset is classified as current when: it is either expected to be realised or intended to be sold or consumed in the Group's normal operating cycle; it is held primarily for the purpose of trading; it is expected to be realised within 12 months after the reporting period; or the asset is cash or cash equivalent unless restricted from being exchanged or used to settle a liability for at least 12 months after the reporting period. All other assets are classified as non-current.

A liability is classified as current when: it is either expected to be settled in the Group's normal operating cycle; it is held primarily for the purpose of trading; it is due to be settled within 12 months after the reporting period; or there is no unconditional right to defer the settlement of the liability for at least 12 months after the reporting period. All other liabilities are classified as non-current.

Deferred tax assets and liabilities are always classified as non-current.



#### Note 1. Significant accounting policies (continued)

#### **Associates**

Associates are entities over which the Group has significant influence but not control or joint control. Investments in associates are accounted for using the equity method. Under the equity method, the share of the profits or losses of the associate is recognised in profit or loss and the share of the movements in equity is recognised in other comprehensive income. Investments in associates are carried in the statement of financial position at cost plus post-acquisition changes in the Group's share of net assets of the associate. Goodwill relating to the associate is included in the carrying amount of the investment and is neither amortised nor individually tested for impairment. Dividends received or receivable from associates reduce the carrying amount of the investment.

When the Group's share of losses in an associate equals or exceeds its interest in the associate, including any unsecured long-term receivables, the Group does not recognise further losses, unless it has incurred obligations or made payments on behalf of the associate.

The Group discontinues the use of the equity method upon the loss of significant influence over the associate and recognises any retained investment at its fair value. Any difference between the associate's carrying amount, fair value of the retained investment and proceeds from disposal is recognised in profit or loss.

Where there is an indicator of impairment, the carrying amount of the investment is tested for impairment by comparing its recoverable amount with its carrying value. Impairment losses are recognised in the statement of profit or loss and other comprehensive income. A reversal of a previously recognised impairment loss is recognised only to the extent that the investment's carrying value does not exceed the carrying amount that would have been determined (including consideration of any equity accounted losses), if no impairment loss had been recognised.

#### Investments and other financial assets

Investments and other financial assets are initially measured at fair value. Transaction costs are included as part of the initial measurement, except for financial assets at fair value through profit or loss. Such assets are subsequently measured at either amortised cost or fair value depending on their classification. Classification is determined based on both the business model within which such assets are held and the contractual cash flow characteristics of the financial asset unless an accounting mismatch is being avoided.

Financial assets are derecognised when the rights to receive cash flows have expired or have been transferred and the Group has transferred substantially all the risks and rewards of ownership. When there is no reasonable expectation of recovering part or all of a financial asset, it's carrying value is written off.

#### Financial assets at amortised cost

A financial asset is measured at amortised cost only if both of the following conditions are met: (i) it is held within a business model whose objective is to hold assets in order to collect contractual cash flows; and (ii) the contractual terms of the financial asset represent contractual cash flows that are solely payments of principal and interest.

#### Impairment of financial assets

The Group recognises a loss allowance for expected credit losses on financial assets which are either measured at amortised cost or fair value through other comprehensive income. The measurement of the loss allowance depends upon the Group's assessment at the end of each reporting period as to whether the financial instrument's credit risk has increased significantly since initial recognition, based on reasonable and supportable information that is available, without undue cost or effort to obtain.

Where there has not been a significant increase in exposure to credit risk since initial recognition, a 12-month expected credit loss allowance is estimated. This represents a portion of the asset's lifetime expected credit losses that is attributable to a default event that is possible within the next 12 months. Where a financial asset has become credit impaired or where it is determined that credit risk has increased significantly, the loss allowance is based on the asset's lifetime expected credit losses. The amount of expected credit loss recognised is measured on the basis of the probability weighted present value of anticipated cash shortfalls over the life of the instrument discounted at the original effective interest rate.

For financial assets mandatorily measured at fair value through other comprehensive income, the loss allowance is recognised in other comprehensive income with a corresponding expense through profit or loss. In all other cases, the loss allowance reduces the asset's carrying value with a corresponding expense through profit or loss.

#### Impairment of non-financial assets

Non-financial assets are reviewed for impairment whenever events or changes in circumstances indicate that the carrying amount may not be recoverable. An impairment loss is recognised for the amount by which the asset's carrying amount exceeds its recoverable amount.

Recoverable amount is the higher of an asset's fair value less costs of disposal and value-in-use. The value-in-use is the present value of the estimated future cash flows relating to the asset using a pre-tax discount rate specific to the asset or cash-generating unit to which the asset belongs. Assets that do not have independent cash flows are grouped together to form a cash-generating unit.



## Note 1. Significant accounting policies (continued)

## Goods and Services Tax ('GST') and other similar taxes

Revenues, expenses and assets are recognised net of the amount of associated GST, unless the GST incurred is not recoverable from the tax authority. In this case it is recognised as part of the cost of the acquisition of the asset or as part of the expense.

Receivables and payables are stated inclusive of the amount of GST receivable or payable. The net amount of GST recoverable from, or payable to, the tax authority is included in other receivables or other payables in the statement of financial position.

Cash flows are presented on a gross basis. The GST components of cash flows arising from investing or financing activities which are recoverable from, or payable to the tax authority, are presented as operating cash flows.

Commitments and contingencies are disclosed net of the amount of GST recoverable from, or payable to, the tax authority.

#### New Accounting Standards and Interpretations not yet mandatory or early adopted

Australian Accounting Standards and Interpretations that have recently been issued or amended but are not yet mandatory, have not been early adopted by the Group for the annual reporting period ended 30 June 2022. The impact of these new or amended Accounting Standards and Interpretations will not be material to the financial statements.

#### Note 2. Critical accounting judgements, estimates and assumptions

The preparation of the financial statements requires management to make judgements, estimates and assumptions that affect the reported amounts in the financial statements. Management continually evaluates its judgements and estimates in relation to its exploration and evaluation assets, and investments in an associate. Management bases its judgements, estimates and assumptions on historical experience and on other various factors, including expectations of future events, management believes to be reasonable under the circumstances. The resulting accounting judgements and estimates will seldom equal the related actual results. The judgements, estimates and assumptions that have a significant risk of causing a material adjustment to the carrying amounts of assets within the next financial year are discussed below.

#### Key judgements – exploration & evaluation assets

The Group performs regular reviews on each area of interest to determine the appropriateness of continuing to carry forward costs in relation to that area of interest. These reviews are based on detailed surveys and analysis of drilling results performed to reporting date.

The Directors have assessed that for the exploration and evaluation assets recognised at 30 June 2022, the facts and circumstances do not suggest that the carrying amount of an asset may exceed its recoverable amount. In considering this the Directors have had regard to the facts and circumstances that indicate a need for impairment as noted in Accounting Standard AASB 6 Exploration for and Evaluation of Mineral Resources.

Exploration and evaluation assets at 30 June 2022 were \$6,223,361 (2021: \$5,463,734). During the year, the Directors have assessed that costs totalling \$147,751 (2021: \$350,982) should not be carried forward in accordance with the accounting policy in note 11 and have been written off. Additionally, the Company fully impaired its New Zealand tenements totalling \$1,029,218. The company has been engaged in negotiations to sell or joint venture the company's New Zealand tenements.

#### Key estimates – investment in the associates

The Group assesses impairment at each reporting date by evaluating conditions specific to the Group that may lead to impairment of assets. Where an impairment trigger exists, the recoverable amount of the asset is determined. Where applicable, value-in-use or fair value calculations performed in assessing recoverable amounts incorporate a number of key estimates. Refer to note 10 for details of estimates related to the impairment of the investment accounted for using the equity method.

#### Key judgements - significant influence over Lakes Blue Energy NL

At 30 June 2022, the Group held 22.10% (2021: 28.18%) of the issued ordinary shares of Lakes Blue Energy NL and management considered whether the Group had control over Lakes Blue Energy NL and accordingly whether Lakes Blue Energy NL should be consolidated into the Group. Several factors including but not limited to the relative proportion of other large shareholders, composition of the Board and the ability to direct decisions arrived at during Board meetings were considered. Based on the factors considered, it was concluded that the Group does not control Lakes Blue Energy NL but rather has the ability to exert significant influence. Accordingly, the Group's investment in Lakes Blue Energy NL has been accounted for under the equity accounting method.



## Note 3. Operating segments

#### Identification of reportable operating segments

The consolidated entity has identified its operating segments based on the internal reports that are reviewed and used by the parent entity's Board of Directors (chief operating decision-makers) in assessing performance and determining the allocation of resources. The consolidated entity is managed primarily on a geographic basis that is the location of the respective areas of interest (tenements) in Australia & New Zealand, the Americas, and Europe. Operating segments are determined on the basis of financial information reported to the Board which is at the consolidated entity level. The consolidated entity does not have any products/services it derives revenue from.

NewPeak Metals Limited operates predominantly in one business being in the mining industry, and three geographic locations, being Australia and New Zealand, the Americas and Europe. No sales revenue from this activity has been earned to date as NewPeak Metals Limited is still in the exploration and evaluation stage. All significant operating decisions are based upon analysis of the consolidated entity as one segment. The financial results from the segment are equivalent to the financial statements of the consolidate entity as a whole.

#### Intersegment receivables, payables and loans

Intersegment loans are initially recognised at the consideration received. Intersegment loans receivable and loans payable that earn or incur non-market interest are not adjusted to fair value based on market interest rates. Intersegment loans are eliminated on consolidation.

## Operating segment information

	Australia and				
	New Zealand	Americas	Europe	Eliminations*	Total
Consolidated - 2022	\$	\$	\$	\$	\$
Operating result	396,199	(94,223)	(240,097)	<u> </u>	61,879
Profit before income tax expense					61,879
Income tax expense				_	
Profit after income tax expense					61,879
Assets					
Segment assets	21,019,267	4,775,353	1,533,161	(17,863,348)	9,464,433
Total assets					9,464,433
Total assets includes:					
Acquisition of non-current assets	331,893	855,068	1,144,100	<u> </u>	2,331,061
Liabilities					
Segment liabilities	6,598,544	7,613,037	4,221,125	(17,863,348)	569,358
Total liabilities	0,330,344	7,013,037	7,221,123	(17,003,540)	569,358
* These eliminations relate to intercompany loans.  Consolidated - 2021	Australia and New Zealand	Americas	Europe	Eliminations*	Total \$
Consolidated - 2021	\$	\$	\$	Ş	Ş
Operating result	(1,514,094)	(50,049)	(374,018)		(1,938,161)
Loss before income tax expense					(1,938,161)
Income tax expense				_	
Loss after income tax expense					(1,938,161)
Assets					
Segment assets**	16,447,873	4,202,919	721,382	(15,136,263)	6,235,911
Total assets			<u>,                                      </u>		6,235,911
Total assets includes:					
Acquisition of non-current assets	863,414	1,574,693	971,408	<u>-</u>	3,409,515
Liabilities					
Segment liabilities	5,775,322	7,154,180	2,981,831	(15,136,263)	775,070
Total liabilities	3,113,322	,,134,100	2,301,031	(10,100,200)	, , , , , , , ,
					775,070



# Note 3. Operating segments (continued)

- \* These eliminations relate to intercompany loans.
- \*\* The segment assets have been restated for the reclassification of the exploration and evaluation assets and security deposits relating to Excarb Pty Ltd from the Australia and New Zealand segment to the Americas segment. This has resulted in a decrease in the Australia and New Zealand segment assets of \$1,682,765 and an increase in the Americas segment assets of the same amount.

#### Note 4. Other income

	Consolida	Consolidated	
	2022 \$	2021 \$	
Net foreign exchange gain	971	30,008	
Net gain on equity settled liabilities *	34,694		
Other income	35,665	30,008	

<sup>\*</sup> The net gain on equity settled liabilities represents the excess of the carrying amount of the financial liability over the fair value of the equity instruments issued to settle the liability, at the date of settlement.

#### Note 5. Expenses

Note 5. Expenses		
	Consolid	ated
	2022 \$	2021 \$
Profit/(loss) before income tax includes the following specific expenses:		
Finance costs		
Interest and finance charges paid/payable on borrowings and convertible notes	64,443	88,726
Superannuation expense		
Defined contribution superannuation expense	14,022	5,321
Note 6. Income tax		
	Consolid	ated
	2022	2021
	\$	\$
Numerical reconciliation of income tax expense and tax at the statutory rate Profit/(loss) before income tax expense	61,879	(1,938,161)
Tax at the statutory tax rate of 25% (2021: 26%)	15,470	(503,922)
Tax effect amounts which are not deductible/(taxable) in calculating taxable income:		
Other	14,358	8,116
	29,828	(495,806)
Current year tax losses not recognised	-	466,269
Prior year tax losses not recognised now recouped	143,109	-
Prior year temporary differences not recognised now recognised	(172,937)	-
Derecognition of temporary differences	-	17,031
Impact of tax rate change	<u> </u>	12,506
Income tax expense	<u> </u>	-



# Note 6. Income tax (continued)

Deferred	tax
----------	-----

Dejerred tax	Opening balance \$	Net charged to profit or loss \$	Net charged to equity \$	Closing balance \$
30 June 2022 Recognised deferred tax assets Unused tax losses	26,463	590,466	_	616,929
Deductible temporary differences		2,907 593,373	-	2,907 619,836
Recognised deferred tax liabilities Assessable temporary differences Investment in associates	(26,463)	(29,230) (564,143)	- -	(55,693) (564,143)
	(26,463)	(593,373)	-	(619,836)
Net deferred tax recognised			-	
Deferred tax	Opening balance \$	Net charged to profit or loss	Net charged to equity	Closing balance \$
30 June 2021 Recognised deferred tax assets Unused tax losses	56,000	(29,537)	-	26,463
Recognised deferred tax liabilities Assessable temporary differences	(56,000)	29,537		(26,463)
Net deferred tax recognised	<del>-</del>	<u>-</u>	-	

The following is the potential benefit of the unrecognised deferred tax assets:

	Consolid	ated
	2022 \$	2021 \$
Unrecognised tax losses	16,217,568	19,453,156
Unrecognised temporary differences	1,551,427	2,243,173
Unrecognised capital losses	85,438	85,438
	17,854,433	21,781,767
Potential tax benefit @ 25% (2021: 26%)	4,463,608	5,445,442

# Accounting policy for income tax

The income tax expense or benefit for the period is the tax payable on that period's taxable income based on the applicable income tax rate for each jurisdiction, adjusted by the changes in deferred tax assets and liabilities attributable to temporary differences, unused tax losses and the adjustment recognised for prior periods, where applicable.

Deferred tax assets and liabilities are recognised for temporary differences at the tax rates expected to be applied when the assets are recovered or liabilities are settled, based on those tax rates that are enacted or substantively enacted, except for:

- When the deferred income tax asset or liability arises from the initial recognition of goodwill or an asset or liability in a transaction that is not a business combination and that, at the time of the transaction, affects neither the accounting nor taxable profits; or
- When the taxable temporary difference is associated with interests in subsidiaries, associates or joint ventures, and the timing of the reversal can be controlled and it is probable that the temporary difference will not reverse in the foreseeable future.

Deferred tax assets are recognised for deductible temporary differences and unused tax losses only if it is probable that future taxable amounts will be available to utilise those temporary differences and losses.



# Note 6. Income tax (continued)

The carrying amount of recognised and unrecognised deferred tax assets are reviewed at each reporting date. Deferred tax assets recognised are reduced to the extent that it is no longer probable that future taxable profits will be available for the carrying amount to be recovered. Previously unrecognised deferred tax assets are recognised to the extent that it is probable that there are future taxable profits available to recover the asset.

Deferred tax assets and liabilities are offset only where there is a legally enforceable right to offset current tax assets against current tax liabilities and deferred tax assets against deferred tax liabilities; and they relate to the same taxable authority on either the same taxable entity or different taxable entities which intend to settle simultaneously.

#### Note 7. Cash and cash equivalents

	Consol	idated
	2022 \$	2021 \$
Current assets		
Cash at bank	314,486	566,453

# Accounting policy for cash and cash equivalents

Cash and cash equivalents includes cash on hand, deposits held at call with financial institutions, other short-term, highly liquid investments with original maturities of three months or less that are readily convertible to known amounts of cash and which are subject to an insignificant risk of changes in value.

## Note 8. Other receivables

	Consolida	ated
	2022 \$	2021 \$
Current assets		
Other receivables	11,079	21,198
Prepayments	-	29,000
GST receivable	48,930	57,583
	60,009	107,781

# Accounting policy for other receivables

Other receivables are recognised at amortised cost, less any allowance for expected credit losses.

## Note 9. Other non-current assets

	Consol	idated
	2022 \$	<b>2021</b> \$
Non-current assets		
Security deposits	73,903	51,128



#### Note 10. Investments accounted for using the equity method

	Consolidated	
	2022 \$	2021 \$
Non-current assets		
Investment in Lakes Blue Energy NL (formerly Lakes Oil NL) Less: provision for impairment	2,756,570 	7,390,480 (7,390,480)
	2,756,570	-
Reconciliation Reconciliation of the carrying amounts at the beginning and end of the current and previous financial year are set out below:		
Opening carrying amount	-	-
Loss after income tax	(2,712,667)	-
Reversal of impairment of investment in Lakes Blue Energy NL (formerly Lakes Oil NL)	5,469,237	
Closing carrying amount	2,756,570	

#### Interests in associates

Interests in associates are accounted for using the equity method of accounting. Information relating to associates that are material to the Group are set out below:

		Ownership interest		
	Principal place of business /	2022	2021	
Name	Country of incorporation	%	%	
Lakes Blue Energy NL	Australia	22.10%	28.18%	

## Reversal of impairment and fair value of investment

At 30 June 2021, due to the imposed suspension from official quotation of Lakes Blue Energy NL (Lakes, ASX: LKO) from the Australian Securities Exchange (ASX) and therefore being no active market for the securities of Lakes Blue Energy NL at that time, the Group was unable to use the quoted market price as the level 1 fair value hierarchy. Management determined the value in use of the investment using estimates of its share of the present value of the estimated future cash flows expected to be generated by Lakes Blue Energy NL and the present value of the estimated future cash flows expected to arise from dividends to be received from the investment and from its ultimate disposal. Both methods gave the same result and the Group continued to recognise a provision for impairment for the full carrying value of its investment at 30 June 2021.

On 7 February 2022, Lakes recommenced trading on the Australian Securities Exchange (ASX). At the point of recommencement of trading on the ASX, NewPeak Metals Limited held 10,008,714,010 (23.62%) of the issued share capital of Lakes, with a fair value of \$10,008,714. The closing share price of Lakes on this date was \$0.0010. NewPeak Metals Limited entered into a voluntary escrow on these shares, which were released from escrow on 7 August 2022.

Following the recommencement of trading of Lakes on the ASX, management reassessed the carrying amount of NewPeak Metals Limited's investment in Lakes, which had been previously fully impaired in the year ended 30 June 2020. This reassessment of the carrying amount of the investment has resulted in the reversal of the impairment. The reversal of the impairment of Lakes Blue Energy NL was limited to the carrying value of the investment had the impairment not been made, taking into account NewPeak Metals Limited's share of Lake's losses subsequent to the date of impairment and up until 7 February 2022. The carrying amount of the investment at 7 February 2022 was assessed to be \$5,469,237. The balance of the impairment provision of \$1,921,243 which was not reversed, has been offset against the carrying amount of the investment.

The share price of Lakes at 30 June 2022 was \$0.001 which valued the shares held by NewPeak Metals Limited at \$10,008,714. Therefore no impairment of the investment was required at 30 June 2022.



# Note 10. Investments accounted for using the equity method (continued)

Summarised financial information		
	2022	2021
	\$	\$
Summarised statement of financial position	2 020 612	1 152 051
Current assets	3,038,612	1,152,951
Non-current assets	13,931,355	23,479,587
Total assets	16,969,967	24,632,538
Current liabilities	9,450,019	1,625,820
Non-current liabilities	1,058,326	9,946,930
Total liabilities	10,508,345	11,572,750
Net assets	6 461 622	12 050 700
Net assets	6,461,622	13,059,788
Summarised statement of profit or loss and other comprehensive income		
Interest and other income	36,713	189,776
Expenses	(14,279,020)	(4,395,256)
LAPERISES	(14,273,020)	(4,333,230)
Loss before income tax	(14,242,307)	(4,205,480)
Other comprehensive income		_
	(4.4.0.40.00=)	(4.00= 400)
Total comprehensive income	(14,242,307)	(4,205,480)
Reconciliation of the Group's carrying amount		
Opening carrying amount	_	_
Reversal of impairment	5,469,237	_
Share of loss after income tax	(2,712,667)	_
Share of 1035 after income tax	(2,712,007)	<del>-</del>
Closing carrying amount	2,756,570	_

# Contingent liabilities

The associate had no contingent liabilities as at 30 June 2022 and 30 June 2021.

#### Commitments

The associate had no commitments as at 30 June 2022 and 30 June 2021.

# Note 11. Exploration and evaluation

	Consolida	Consolidated	
	2022 \$	<b>2021</b> \$	
Non-current assets Exploration and evaluation assets - at cost Less: Impairment	7,218,255 (994,894)	5,463,734 	
	6,223,361	5,463,734	



## Note 11. Exploration and evaluation (continued)

#### Reconciliations

Reconciliations of the written down values at the beginning and end of the current and previous financial year are set out below:

Consolidated	\$
Balance at 1 July 2020	2,487,584
Additions	3,334,515
Asset acquisitions - Las Opeñas Gold Project	75,000
Exchange differences	(82,383)
Write off of assets	(350,982)
Balance at 30 June 2021	5,463,734
Additions	2,291,061
Asset acquisitions - Las Opeñas Gold Project*	40,000
Exchange differences	(394,465)
Impairment of assets**	(1,029,218)
Write off of assets	(147,751)
Balance at 30 June 2022	6,223,361

- \* On 22 January 2019, the Company announced the intention to acquire up to 100% of the Las Opeñas Gold Project through a series of staged cash and share payments over 3.5 years, weighted towards the end of the period and earning equity progressively, totalling USD880,000 and 90 million NewPeak Metals Limited shares. During the year ended 30 June 2022, 40 million shares (2021: 30 million) were issued as partial consideration for this stepped acquisition, resulting in an addition to exploration and evaluation assets of \$40,000 (2021: \$75,000). At 30 June 2022, the Company owned 51% of the Las Opeñas Gold Project.
- \*\* Represents the impairment of the company's New Zealand tenements. The company has been engaged in negotiations to sell or joint venture the company's New Zealand tenements. The Directors have resolved not to expend any further funds on these tenements.

# Accounting policy for exploration and evaluation assets

Exploration and evaluation expenditure in relation to separate areas of interest for which rights of tenure are current is carried forward as an asset in the statement of financial position where it is expected that the expenditure will be recovered through the successful development and exploitation of an area of interest, or by its sale; or exploration activities are continuing in an area and activities have not reached a stage which permits a reasonable estimate of the existence or otherwise of economically recoverable reserves. Where a project or an area of interest has been abandoned, the expenditure incurred thereon is written off in the year in which the decision is made.

A regular review has been undertaken on each area of interest to determine the appropriateness of continuing to carry forward costs in relation to that area of interest.

A provision is raised against exploration and evaluation expenditure where the Directors are of the opinion that the carried forward net cost may not be recoverable or the right of tenure in the area lapses. The increase in the provision is charged against the results for the year. Accumulated costs in relation to an abandoned area are written off in full against profit in the year in which the decision to abandon the area is made.

When production commences, the accumulated costs for the relevant area of interest are amortised over the life of the area according to the rate of depletion of the economically recoverable reserves.

Costs of site restoration are provided over the life of the area from when exploration commences and are included in the costs of that stage. Site restoration costs include the dismantling and removal of mining plant, equipment and building structure, waste removal, and rehabilitation of the site in accordance with clauses of mining permits. Such costs have been determined using estimates of future costs, current legal requirements and technology on an undiscounted basis.



# Note 12. Trade and other payables

	Consolida	ated
	2022 \$	2021 \$
Current liabilities		
Trade payables	414,044	585,535
Accrued expenses	129,208	103,756
Other payables	24,175	
	567,427	689,291

Refer to note 19 for further information on financial instruments.

# Accounting policy for trade and other payables

These amounts represent liabilities for goods and services provided to the consolidated entity prior to the end of the financial year and which are unpaid. Due to their short-term nature they are measured at amortised cost and are not discounted. The amounts are unsecured and are usually paid within 30 - 60 days of recognition.

# Note 13. Borrowings

	Consolidated	
	2022	2021
	\$	\$
Current liabilities		
Unsecured:		
Short term loans	-	77,994
Movements in the carrying value of borrowings		
	Consolida	ated
	2022	2021
	\$	\$
Opening balance	77,994	182,374
Repayments during the year	(79,371)	(100,000)
Accrued interest	1,377	20,360
Foreign exchange gain	<u> </u>	(24,740)
Closing balance		77,994

# Accounting policy for borrowings

Loans and borrowings are initially recognised at fair value, net of transaction costs. They are subsequently measured at amortised cost using the effective interest method. Interest was payable at the rate of 9% per annum on the loan provided. The loan was repaid in full in the year ended 30 June 2022.

# Note 14. Employee benefits

	Consoli	dated
	2022 \$	2021 \$
Current liabilities Annual leave Long service leave	- - -	3,404 2,450
		5,854



# Note 14. Employee benefits (continued)

Accounting policy for employee benefits

## Short-term employee benefits

Liabilities for wages and salaries, including non-monetary benefits, annual leave and long service leave expected to be settled wholly within 12 months of the reporting date are measured at the amounts expected to be paid when the liabilities are settled.

#### Defined contribution superannuation expense

Contributions to defined contribution superannuation plans are expensed in the period in which they are incurred.

#### Note 15. Issued capital

	Consolidated			
	2022	2021	2022	2021
	Shares	Shares	\$	\$
Ordinary shares - fully paid	8,853,750,034	5,704,161,298	40,062,966	36,296,146

# Movements in ordinary share capital

Details	Date	Shares	Issue price	\$
Balance	1 July 2020	2,944,062,950		30,986,595
Share purchase plan (b)	21 July 2020	1,021,333,365	\$0.00150	1,532,000
Debt conversion (c)	24 July 2020	59,940,200	\$0.00200	119,880
Debt conversion (c)	24 July 2020	531,928	\$0.00200	1,064
Debt conversion (c)	24 July 2020	10,500,001	\$0.00200	21,000
Share placement (a)	9 September 2020	196,000,000	\$0.00175	343,000
Debt conversion (c)	22 September 2020	80,000,000	\$0.00300	240,000
Debt conversion (c)	22 September 2020	3,386,643	\$0.00300	10,160
Debt conversion (c)	2 October 2020	49,407,422	\$0.00300	148,222
Share placement (a)	10 November 2020	300,000,000	\$0.00300	900,000
Debt conversion (c)	13 November 2020	3,000,000	\$0.00300	9,000
Debt conversion (c)	4 February 2021	124,308,427	\$0.00300	372,925
Shares issued to acquire exploration permits (note 28)	23 February 2021	78,507,056	\$0.00310	240,232
Shares issued to acquire exploration permits (note 28)	1 March 2021	3,183,306	\$0.00310	9,741
Share placement (a)	2 March 2021	800,000,000	\$0.00200	1,600,000
Acquisition of Las Opeñas Gold Project (note 11)	3 June 2021	30,000,000	\$0.00250	75,000
Share issue costs			_	(312,673)
Balance	30 June 2021	5,704,161,298		36,296,146
Share placement (a)	19 July 2021	1,083,333,335	\$0.00150	1,625,000
Shares issued as partial consideration for professional services	19 July 2021 19 July 2021	6,335,530	\$0.00130	12,500
Shares issued as partial consideration for professional services	18 August 2021	26,461,850	\$0.00197	52,924
Shares issued as partial consideration for professional services	19 August 2021	7,143,140	\$0.00200	14,286
Share purchase plan (b)	27 October 2021	542,666,613	\$0.00250	814,000
Debt conversion (c)	22 November 2021	54,583,333	\$0.00150	81,875
Debt conversion (c)	21 December 2021	185,064,935	\$0.00154	285,000
Acquisition of Las Opeñas Gold Project (note 11)	22 December 2021	40,000,000	\$0.00134	40,000
Share placement (a)	16 February 2022	1,200,000,000	\$0.00100	1,200,000
Share placement (a)	24 May 2022	4,000,000	\$0.00100	4,000
Share issue costs	a, 2022	1,000,000	φο.σσ2σσ	(362,765)
			-	(302), 33)
Balance	30 June 2022	8,853,750,034	=	40,062,966

# Ordinary shares

Ordinary shares entitle the holder to participate in dividends and the proceeds on the winding up of the Company in proportion to the number of and amounts paid on the shares held. The fully paid ordinary shares have no par value and the Company does not have a limited amount of authorised capital.



## Note 15. Issued capital (continued)

On a show of hands every member present at a meeting in person or by proxy shall have one vote and upon a poll each share shall have one vote.

#### (a) Share placements

#### 2022

On 19 July 2021, the company placed 1,083,333,335 ordinary shares at \$0.0015 per share with sophisticated and professional investors and raised \$1,625,000 before costs

On 16 February 2022, the company placed 1,200,000,000 ordinary shares at \$0.0010 per share with sophisticated and professional investors and raised \$1,200,000 before costs.

On 24 May 2022, the company placed 4,000,000 ordinary shares at \$0.0010 per share with sophisticated and professional investors and raised \$4,000 before costs.

#### 2021

On 9 September 2020, the company placed 196,000,000 ordinary shares at \$0.00175 per share with qualified institutional and sophisticated investors and raised \$343,000 before costs.

On 10 November 2020, the company placed 300,000,000 ordinary shares at \$0.003 per share with qualified institutional and sophisticated investors and raised \$900,000 before costs.

On 2 March 2021, the company placed 800,000,000 ordinary shares at \$0.002 per share with qualified institutional and sophisticated investors and raised \$1,600,000 before costs.

#### (b) Share purchase plan

#### 2022

A total of 542,666,613 \$0.0015 ordinary shares were issued under a Share Purchase Plan (SPP) that raised a total of \$814,000 representing \$680,000 in cash and \$134,000 in debt converted.

## 2021

A total of 1,021,333,365 \$0.0015 ordinary shares were issued under a Share Purchase Plan (SPP) that raised a total of \$1,532,000 representing \$1,277,000 in cash and \$255,000 in debt converted. These debts all related to conversions by Directors and senior executives of accrued remuneration, services and expenses.

## (c) Debt conversion

The fair value of the shares issued to settle outstanding debts is based on the market value of the shares at the date of issue.

#### 2022

## 22 November 2021

- 54,583,333 \$0.0015 ordinary shares issued to the company's Managing Director under the Directors' Fee Plan approved by shareholders at the company's 2020 AGM. The shares issued were for partial satisfaction of debts owed to the Managing Director and resulted in a gain on conversion of \$27,292.

#### 21 December 2021

- 185,064,935 \$0.00154 ordinary shares issued to satisfy \$285,000 of debt owed to DGR Global Limited. The debt conversion resulted in a gain on equity-settled liability of \$7,403.



## Note 15. Issued capital (continued)

#### 2021

## 24 July 2020

- 59,940,200 \$0.002 ordinary shares issued on conversion of outstanding wages and supplier payments, and shares issued to SPP advisor
- 531,928 \$0.002 ordinary shares issued on conversion of outstanding supplier payments for professional services
- 10,500,001 \$0.002 ordinary shares issued on conversion of outstanding supplier payments for professional services

#### 22 September 2020

- 80,000,000 \$0.003 ordinary shares issued to satisfy \$240,000 of debt owed to DGR Global Ltd
- 3,386,643 \$0.003 ordinary shares issued to pay for professional/legal services rendered

#### 2 October 2020

- 49,407,422 \$0.003 ordinary shares issued for services rendered for commercial managerial and project management related services

#### 13 November 2020

- 3,000,000 \$0.003 ordinary shares issued as partial consideration for the management of the company's share placement

#### 4 February 2021

- 65,115,837 \$0.003 ordinary shares issued to satisfy \$195,347 of debt owed to DGR Global Ltd
- 59,192,590 \$0.003 ordinary shares issued to satisfy \$177,578 of debt owed to a company director David Mason

#### Share buy-back

There is no current on-market share buy-back.

#### Capital risk management

When managing capital, management's objective is to ensure the consolidated entity continues as a going concern as well as to maintain optimal returns to shareholders and benefits for other stakeholders. Management also aims to maintain a capital structure to ensure the lowest costs of capital available to the consolidated entity.

Capital is regarded as total equity, as recognised in the statement of financial position, plus net debt. Net debt is calculated as total borrowings less cash and cash equivalents.

The consolidated entity is not exposed to externally imposed capital requirements.

The Group would look to raise capital when an opportunity to invest in a business or company was seen as value adding relative to the current Company's share price at the time of the investment. The Group is not actively pursuing additional investments in the short term as it continues to integrate and grow its existing businesses in order to maximise synergies.

The capital risk management policy remains unchanged from the 2021 Annual Report.

#### Accounting policy for issued capital

Ordinary shares are classified as equity.

Incremental costs directly attributable to the issue of new shares or options are shown in equity as a deduction, net of tax, from the proceeds.

# Note 16. Other equity

	Consc	olidated
	2022	2021
	\$	\$
Convertible notes	373,333	373,333

In prior years, the Company renegotiated the terms of a Convertible Loan Agreement such that the repayment date was extended to 1 May 2022 and was repayable at the Company's election in cash or shares (via a fixed conversion price of \$0.003 per share) or a mixture of both. As the obligation to issue shares was fixed if the loan is converted into shares on maturity, the Convertible Loan was reclassified to equity in accordance with AASB 132 Financial Instruments: Presentation. A further extension of the notes was renegotiated to the date that the shareholders approve the conversion of the notes at an extraordinary general meeting which is expected to be held in the year ending 30 June 2023.



#### Note 17. Reserves

	Consolida	Consolidated	
	2022 \$	2021 \$	
Financial assets at fair value through other comprehensive income reserve	(264,905)	(264,905)	
Foreign currency reserve	(2,901,353)	(2,506,888)	
Share-based payments reserve	1,532,309	1,532,309	
	(1,633,949)	(1,239,484)	

Financial assets at fair value through other comprehensive income reserve

The reserve is used to recognise increments and decrements in the fair value of financial assets at fair value through other comprehensive income.

#### Foreign currency reserve

The reserve is used to recognise exchange differences arising from the translation of the financial statements of foreign operations to Australian dollars.

#### Share-based payments reserve

The reserve is used to recognise the value of equity benefits provided to employees and directors as part of their remuneration, and other parties as part of their compensation for services.

#### Movements in reserves

Movements in each class of reserve during the current and previous financial year are set out below:

Consolidated	Financial assets at fair value \$	Foreign currency reserve \$	Share-based payment reserve \$	Total \$
Balance at 1 July 2020 Foreign currency translation	(264,905)	(2,449,245) (57,643)	1,532,309	(1,181,841) (57,643)
Balance at 30 June 2021 Foreign currency translation	(264,905)	(2,506,888) (394,465)	1,532,309	(1,239,484) (394,465)
Balance at 30 June 2022	(264,905)	(2,901,353)	1,532,309	(1,633,949)

#### Note 18. Dividends

There were no dividends paid, recommended or declared during the current or previous financial year. There are no franking credits available to shareholders of the company (2021: none).

#### Note 19. Financial instruments

#### Financial risk management objectives

In common with all other businesses, the Group is exposed to risks that arise from its use of financial instruments. This note describes the Group's objectives, policies and processes for managing those risks and the methods used to measure them. Further quantitative information in respect of these risks is presented throughout these financial statements.

There have been no substantive changes in the Group's exposure to financial instrument risks, its objectives, policies and processes for managing those risks or the methods used to measure them from previous years unless otherwise stated in this note.

The Group's financial instruments consist mainly of deposits with banks, receivables, security deposits, borrowings and payables.

The Board has overall responsibility for the determination of the Group's risk management objectives and policies and, whilst retaining ultimate responsibility for them, it has delegated the authority for designing and operating processes that ensure the effective implementation of the objectives and policies to the Group's finance function. The Group's risk management policies and objectives are therefore designed to minimise the potential impacts of these risks on the results of the Group where such impacts may be material.



## Note 19. Financial instruments (continued)

The overall objective of the Board is to set polices that seek to reduce risk as far as possible without unduly affecting the Group's competitiveness and flexibility. Further details regarding these policies are set out below.

## Market risk

#### Foreign currency risk

The Group is not exposed to any significant foreign currency risk.

#### Price risk

The Group is not exposed to any significant price risk.

It should be noted that the investment in the associate is not included in the above analysis as it is outside the scope of Accounting Standard AASB 9 *Financial Instruments*, as it is accounted for in accordance with Accounting Standard AASB 128 *Investments in Associates and Joint Ventures*.

#### Interest rate risk

The Group is not exposed to any significant interest rate risk.

#### Credit risk

Credit risk is the risk that the other party to a financial instrument will fail to discharge their obligation resulting in the Group incurring a financial loss. This usually occurs when debtors fail to settle their obligations owing to the Group. The Group's objective is to minimise the risk of loss from credit risk exposure.

The maximum exposure to credit risk, excluding the value of any collateral or other security, at reporting date to recognised financial assets, is the carrying amount, net of any provisions for impairment of those assets, as disclosed in the statement of financial position and notes to the financial statements.

Credit risk is reviewed regularly by the Board. It arises from exposure to receivables as well as through deposits with financial institutions.

The Group does not have any material credit risk exposure to any single debtor or group of debtors under financial instruments entered into by the Group and at balance date.

The Group's cash at bank is held between Macquarie Bank Limited (credit rating: BBB) and Westpac Banking Corporation Limited (credit rating: AA-).

## Liquidity risk

Liquidity risk is the risk that the Group may encounter difficulties raising funds to meet financial obligations as they fall due. The objective of managing liquidity risk is to ensure, as far as possible, that the Group will always have sufficient liquidity to meets its liabilities when they fall due, under both normal and stressed conditions.

Liquidity risk is reviewed regularly by the Board.

The Group manages liquidity risk by monitoring forecast cash flows and liquidity ratios such as working capital. The Group did not have any financing facilities available at reporting date.

# Remaining contractual maturities

The following tables detail the Group's remaining contractual maturity for its financial instrument liabilities. The tables have been drawn up based on the undiscounted cash flows of financial liabilities based on the earliest date on which the financial liabilities are required to be paid. The tables include both interest and principal cash flows disclosed as remaining contractual maturities and therefore these totals may differ from their carrying amount in the statement of financial position.

Consolidated - 2022	< 6 months \$	6 - 12 months \$	1 - 5 years \$	> 5 years \$	Remaining contractual maturities \$
Non-derivatives					
Non-interest bearing					
Trade and other payables	567,427				567,427
Total non-derivatives	567,427				567,427



## Note 19. Financial instruments (continued)

Consolidated - 2021	< 6 months \$	6 - 12 months \$	1 - 5 years \$	> 5 years \$	Remaining contractual maturities \$
Non-derivatives					
Non-interest bearing					
Trade and other payables	689,291	-	-	-	689,291
Interest-bearing - fixed rate					
Borrowings	-	85,310	-	-	85,310
Total non-derivatives	689,291	85,310	-	-	774,601

The cash flows in the maturity analysis above are not expected to occur significantly earlier than contractually disclosed above.

#### Fair value of financial instruments

Unless otherwise stated, the carrying amounts of financial instruments reflect their fair value.

#### Note 20. Fair value measurement

#### Fair value hierarchy

The Group's assets and liabilities can be measured using a three level hierarchy, if measured at fair value, based on the lowest level of input that is significant to the entire fair value measurement, being:

- Level 1: Quoted prices (unadjusted) in active markets for identical assets or liabilities that the entity can access at the measurement date
- Level 2: Inputs other than quoted prices included within Level 1 that are observable for the asset or liability, either directly or indirectly
- Level 3: Unobservable inputs for the asset or liability

The following table presents the Group's assets and liabilities which are not carried at fair value at 30 June wherein their carrying values do not approximate their fair value at 30 June 2022:

	Level 1 \$	Level 2 \$	Level 3 \$	Carrying value \$
2022 Investments accounted for using the equity method	10,008,714	-		- 2,756,570
2021 Investments accounted for using the equity method	_	-		

At 30 June 2021, due to the imposed and continued suspension from official quotation of Lakes Blue Energy NL from the Australian Securities Exchange (ASX) and therefore being no active market for the securities of Lakes Blue Energy NL, the Group was unable to use the quoted market price as the level 1 fair value hierarchy. Management have determined the value in use of the investment using estimates of its share of the present value of the estimated future cash flows expected to be generated by Lakes Blue Energy NL and the present value of the estimated future cash flows expected to arise from dividends to be received from the investment and from its ultimate disposal. Both methods give the same result and the Group has recognised a provision for impairment for the full carrying value of its investment (refer note 10).

## Note 21. Key management personnel disclosures

#### Compensation

The aggregate compensation made to directors and other members of key management personnel of the Group is set out below:

	Consolid	lated
	2022	2021
	\$	\$
Short-term employee benefits	824,168	728,331
Post-employment benefits	14,779	13,965
	838,947	742,296



## Note 22. Remuneration of auditors

During the financial year the following fees were paid or payable for services provided by BDO Audit Pty Limited, the auditor of the Company:

	Consoli	Consolidated	
	<b>2022</b> \$	2021 \$	
Audit services - BDO Audit Pty Limited			
Audit or review of the financial statements	62,500	55,781	

#### Note 23. Contingent assets

There are no contingent assets at 30 June 2022 and 30 June 2021.

# Note 24. Contingent liabilities

As consideration for the acquisition of Kultatie Holding Oy and Kultatie Oy (note 28), NewPeak Metals Limited (NewPeak) has agreed to pay a milestone payment of \$1,500,000 in cash upon NewPeak delivering a JORC Indicated category resource of a minimum of 500,000 ounces of gold equivalent.

Other than this, there are no other contingent liabilities at 30 June 2022 and 30 June 2021.

## **Note 25. Commitments**

	Consolidated	
	2022	2021
	\$	\$
Future Exploration Commitments		
Committed at the reporting date but not recognised as liabilities, payable:		
Within one year	857,973	2,248,174
One to five years	3,431,890	4,082,830
	4,289,863	6,331,004

The Group has certain obligations to expend minimum amounts on exploration in tenement areas. These obligations may be varied from time to time and are expected to be fulfilled in the normal course of operations of the Group.

To keep tenements in good standing, work programs should meet certain minimum expenditure requirements. If the minimum expenditure requirements are not met, the Group has the option to negotiate new terms or relinquish the tenements. The Group also has the ability to meet expenditure requirements by joint venture or farm-in agreements.

## Note 26. Related party transactions

Parent entity

NewPeak Metals Limited is the parent entity.

**Subsidiaries** 

Interests in subsidiaries are set out in note 29.

Associates

Interests in associates are set out in note 10.

Key management personnel

Disclosures relating to key management personnel are set out in note 21 and the remuneration report included in the directors' report.



## Note 26. Related party transactions (continued)

Transactions with related parties

The following transactions occurred with related parties:

	Consolid	ated
	2022	2021
	\$	\$
Payment for goods and services:		
Administration fees: Payments for services - DGR Global Ltd (a)	175,000	300,000
Legal expenses: Payment for services - HopgoodGanim Lawyers (b)	87,078	36,762
Payment for other expenses:		
Interest paid/payable to a director (c)	1,377	20,360
Other transactions:		
Subscription for new ordinary shares by key management personnel under the Share Purchase Plan (note 15)	120,000	-

- (a) The Group had a commercial arrangement with DGR Global Limited (common Directors include Nicholas Mather and Brian Moller), which ceased in January 2022, for the provision of various services, whereby DGR Global provided resources and services including the provision of its administration staff, its premises (for the purposes of conducting the Company's business operations), use of existing office furniture, equipment and stationery, together with general telephone, IT infrastructure, reception and other office facilities (Services). In consideration for the provision of the Services, the Group paid DGR Global a monthly administration fee.
- (b) Mr Brian Moller (a Director), is a partner in the Australian firm HopgoodGanim Lawyers. HopgoodGanim Lawyers provides legal services to the Group and the fees are based on normal commercial terms and conditions.
- (c) Mr David Mason (a Director) provided an unsecured loan to the company amounting to \$182,374 during the year ended 30 June 2020. Interest was payable at the rate of 9% per annum on the loan provided. Mr Mason agreed for the loan and accrued interest to be repaid at such time the Company had sufficient working capital. \$100,000 was repaid during the year ended 30 June 2021 and the remainder was repaid during the year ended 30 June 2022.

# Receivable from and payable to related parties

The following balances are outstanding at the reporting date in relation to transactions with related parties:

	Consolidated	
	<b>2022</b> \$	<b>2021</b> \$
Current payables:		
Trade payables - DGR Global Ltd	40,900	165,115
Trade payables - HopgoodGanim Lawyers	60,315	18,120

The outstanding balances at each relevant period end are unsecured, interest free and settlement occurs in cash.

# Loans to/from related parties

The following balances are outstanding at the reporting date in relation to loans with related parties:

	Consol	idated
	2022 \$	2021 \$
Current borrowings: Loan from director (note 13)	-	77,994



# Note 27. Parent entity information

Set out below is the supplementary information about the parent entity.

Statement of profit or loss and other comprehensive income

	Parent	
	2022 \$	2021 \$
Loss after income tax	(741,014)	(1,560,611)
Total comprehensive income	(741,014)	(1,560,611)
Statement of financial position		
	Parer	nt
	2022 \$	2021 \$
Total current assets	231,940	390,970
Total assets	9,430,160	6,546,242
Total current liabilities	506,394	648,278
Total liabilities	508,324	650,208
Net assets	8,921,836	5,896,034
Equity		
Issued capital	40,062,966	36,296,146
Other equity	373,333	373,333
Financial assets at fair value through other comprehensive income reserve	(264,905)	(264,905)
Share-based payments reserve	1,532,309	1,532,309
Accumulated losses	(32,781,867)	(32,040,849)
Total equity	8,921,836	5,896,034

Guarantees entered into by the parent entity in relation to the debts of its subsidiaries

The parent entity had no guarantees in relation to the debts of its subsidiaries as at 30 June 2022 and 30 June 2021.

# Contingent liabilities

The parent entity had no contingent liabilities as at 30 June 2022 and 30 June 2021.

# Capital commitments - Property, plant and equipment

The parent entity had no capital commitments for property, plant and equipment as at 30 June 2022 and 30 June 2021.

#### Significant accounting policies

The accounting policies of the parent entity are consistent with those of the Group, as disclosed in note 1, except for the following:

- Investments in subsidiaries are accounted for at cost, less any impairment, in the parent entity.
- Investments in associates are accounted for at cost, less any impairment, in the parent entity.
- Dividends received from subsidiaries are recognised as other income by the parent entity and its receipt may be an indicator of an impairment of the investment.

# Note 28. Asset acquisitions

# 30 June 2021



# Note 28. Asset acquisitions (continued)

On 19 February 2021, NewPeak finalised the terms and conditions for the acquisition of Exploration Permits in Southern Finland from Sunstone Metals Limited (Sunstone) (ASX:STM). Under the Agreement for Sale of Shares, NewPeak acquired 100% of the shares in Kultatie Holding Oy which owns 100% of the rights to the Palikkala and Luutasuo exploration permits and 83% of the shares in Kultatie Oy. Kultatie Oy owns 100% of the rights to the Somero and Peramaki exploration permits. The other 17% of Kultatie Oy is owned by Nortec Minerals Corp. a Canadian company listed on the TSX Venture Exchange.

As consideration for the acquisition, NewPeak agreed to pay:

- (1) \$75,000 cash to Sunstone on completion;
- (2) \$250,000 of NewPeak shares at a 30-day VWAP calculated at completion;
- (3) A Milestone payment of \$1,500,000 in cash upon NewPeak delivering a JORC Indicated category resource of a minimum of 500,000 ounces gold equivalent; and
- (4) Replacement of the existing environmental bond of €13,000 associated with the approved permits.

NewPeak paid the cash consideration of \$75,000 on completion and issued a total of 81,690,362 ordinary shares to Sunstone in February 2021 and March 2021.

With reference to AASB 3 *Business combinations*, it had been determined that the acquisition of Kultatie Holding Oy and Kultatie Oy was not a business combination and was accounted for as an asset acquisition. The cost of the acquisition, including the consideration paid, transaction costs, and liabilities assumed, was allocated across the relative fair value of the assets acquired.

#### Note 29. Interests in subsidiaries

The consolidated financial statements incorporate the assets, liabilities and results of the following subsidiaries in accordance with the accounting policy described in note 1:

		Ownership i	nterest
	Principal place of business /	2022	2021
Name	Country of incorporation	%	%
Excarb Pty Ltd	Australia	100%	100%
Dark Horse Energy Holdings Pty Ltd	Australia	100%	100%
Dark Horse Lithium Holdings Pty Ltd	Australia	100%	100%
Excarb S.A.	Argentina	100%	100%
NewPeak NZ Ltd	New Zealand	100%	100%
NewPeak Finland Ltd	Finland	100%	100%
Kultatie Holding Oy	Finland	100%	100%
Kultatie Oy	Finland	83%	83%
NewPeak Sweden Ltd	Sweden	100%	100%

Unless otherwise stated, the subsidiaries have share capital consisting solely of ordinary shares that are held directly by the consolidated entity, and the proportion of ownership interests is equal to the proportion of voting rights held by the consolidated entity.

#### Note 30. Events after the reporting period

No matter or circumstance has arisen since 30 June 2022 that has significantly affected, or may significantly affect the Group's operations, the results of those operations, or the Group's state of affairs in future financial years.



# Note 31. Cash flow information

Reconciliation of profit/(loss) after income tax to net cash used in operating activities

	Consolidated	
	2022	2021
	\$	\$
Profit/(loss) after income tax expense for the year	61,879	(1,938,161)
Adjustments for:		
Depreciation	10,712	5,356
Impairment of exploration costs	1,029,218	-
Write off of exploration expenditure	147,751	350,982
Share of loss - associates	2,707,143	-
Reversal of impairment of investments Shares issued in settlement of liabilities	(5,469,237)	1 122 276
Finance costs - non-cash	580,585 1,377	1,132,276 20,360
Titlatice Costs - Hori-casti	1,377	20,300
Change in operating assets and liabilities:		
Decrease/(increase) in other receivables	47,772	(62,539)
Decrease in other operating assets	5,524	-
Decrease in trade and other payables	(121,865)	(190,940)
Increase/(decrease) in employee benefits	(5,854)	5,854
Net cash used in operating activities	(1,004,995)	(676,812)
Non-cash investing and financing activities		
	Consolid	
	2022	2021
	\$	\$
Shares issued in settlement of liabilities	580,585	1,132,276
Shares issued to acquire Las Opeñas Gold Project	40,000	75,000
Shares issued to acquire Kultatie Holding Oy and Kultatie Oy	-	249,973
Shares issued for share issue costs	<del>-</del> -	312,673
	620,585	1,769,922
Changes in liabilities arising from financing activities		
	cı	hort term loans
Consolidated	31	\$
		Ψ
Balance at 1 July 2020		182,374
Net cash used in financing activities		(100,000)
Interest accrued		20,360
Exchange differences	_	(24,740)
Balance at 30 June 2021		77,994
Net cash used in financing activities		(79,371)
Interest accrued		1,377
Balance at 30 June 2022		-
	=	



#### Note 32. Earnings per share

	Consolidated	
	2022 \$	2021 \$
Profit/(loss) after income tax attributable to the owners of NewPeak Metals Limited	61,879	(1,938,161)
	Number	Number
Weighted average number of ordinary shares used in calculating basic earnings per share	7,723,441,253	4,772,589,219
Weighted average number of ordinary shares used in calculating diluted earnings per share	7,723,441,253	4,772,589,219
	Cents	Cents
Basic earnings per share	0.001	(0.041)
Diluted earnings per share	0.001	(0.041)

Options granted are not included in the determination of diluted earnings per share as they are considered to be anti-dilutive. Options may become dilutive in the future.

Accounting policy for earnings per share

#### Basic earnings per share

Basic earnings per share is calculated by dividing the profit attributable to the owners of NewPeak Metals Limited, excluding any costs of servicing equity other than ordinary shares, by the weighted average number of ordinary shares outstanding during the financial year, adjusted for bonus elements in ordinary shares issued during the financial year.

#### Diluted earnings per share

Diluted earnings per share adjusts the figures used in the determination of basic earnings per share to take into account the after income tax effect of interest and other financing costs associated with dilutive potential ordinary shares and the weighted average number of shares assumed to have been issued for no consideration in relation to dilutive potential ordinary shares.

## Note 33. Share-based payments

#### (a) Recognised share-based payments

There was no share based payment expenses recognised during financial year ended 30 June 2022 (2021: \$nil).

(b) Types of share-based payment plans

# Director & Employee share option plan (ESOP)

Share options are granted to employees and Directors. The employee and Director share option plan is designed to align participants' interests with those of shareholders by increasing the value of the Company's shares. There are generally no vesting conditions attached to the options granted under the ESOP.

When a participant ceases employment or Directorship prior to the vesting of their share options, the share options are forfeited after 90 days unless cessation of employment or Directorship is due to termination for cause or death, whereupon they are forfeited immediately. The Company prohibits KMP from entering into arrangements to protect the value of unvested ESOP awards.

The contractual life of each option granted may be up to three (3) years. There are no cash settlement alternatives. Each option can be exercised from vesting date to expiry date for one share with the exercise price payable in cash.

(c) Summaries of options granted as compensation

There were no options outstanding at 30 June 2021. The following options granted as compensation were outstanding at 30 June 2022:

\* 15,000,000 options were granted on 16 February 2022 to the broker of the private placement that was announced on 8 February 2022. The fair value of the options at grant date was \$nil per option.



# Note 33. Share-based payments (continued)

2022

Grant date	Expiry date	Exercise price	Balance at the start of the year	Granted	Exercised	Expired/ forfeited/ other	Balance at the end of the year
16/02/2022	19/07/2023	\$0.00400		15,000,000	<u>-</u>	-	15,000,000
		=		15,000,000		<del>-</del> -	15,000,000
Weighted average exercise price			\$0.00000	\$0.00400	\$0.00000	\$0.00000	\$0.00400

The weighted average remaining contractual life of options outstanding at the end of the financial year was 1.05 years.

(d) Summary of performance shares granted

There were no performance shares issued during the year (2021: nil).

Accounting policy for share-based payments

Equity-settled and cash-settled share-based compensation benefits are provided to employees.

Equity-settled transactions are awards of shares, or options over shares, that are provided to employees in exchange for the rendering of services. Cash-settled transactions are awards of cash for the exchange of services, where the amount of cash is determined by reference to the share price.

The cost of equity-settled transactions are measured at fair value on grant date. Fair value is independently determined using either the Binomial or Black-Scholes option pricing model that takes into account the exercise price, the term of the option, the impact of dilution, the share price at grant date and expected price volatility of the underlying share, the expected dividend yield and the risk free interest rate for the term of the option, together with non-vesting conditions that do not determine whether the Group receives the services that entitle the employees to receive payment. No account is taken of any other vesting conditions.

The cost of equity-settled transactions are recognised as an expense with a corresponding increase in equity over the vesting period. The cumulative charge to profit or loss is calculated based on the grant date fair value of the award, the best estimate of the number of awards that are likely to vest and the expired portion of the vesting period. The amount recognised in profit or loss for the period is the cumulative amount calculated at each reporting date less amounts already recognised in previous periods.

The cost of cash-settled transactions is initially, and at each reporting date until vested, determined by applying either the Binomial or Black-Scholes option pricing model, taking into consideration the terms and conditions on which the award was granted. The cumulative charge to profit or loss until settlement of the liability is calculated as follows:

- during the vesting period, the liability at each reporting date is the fair value of the award at that date multiplied by the expired portion of the vesting period.
- from the end of the vesting period until settlement of the award, the liability is the full fair value of the liability at the reporting date.

All changes in the liability are recognised in profit or loss. The ultimate cost of cash-settled transactions is the cash paid to settle the liability.

Market conditions are taken into consideration in determining fair value. Therefore any awards subject to market conditions are considered to vest irrespective of whether or not that market condition has been met, provided all other conditions are satisfied.

If equity-settled awards are modified, as a minimum an expense is recognised as if the modification has not been made. An additional expense is recognised, over the remaining vesting period, for any modification that increases the total fair value of the share-based compensation benefit as at the date of modification.

If the non-vesting condition is within the control of the Group or employee, the failure to satisfy the condition is treated as a cancellation. If the condition is not within the control of the Group or employee and is not satisfied during the vesting period, any remaining expense for the award is recognised over the remaining vesting period, unless the award is forfeited.

If equity-settled awards are cancelled, it is treated as if it has vested on the date of cancellation, and any remaining expense is recognised immediately. If a new replacement award is substituted for the cancelled award, the cancelled and new award is treated as if they were a modification.

# NewPeak Metals Limited Directors' declaration 30 June 2022



## In the directors' opinion:

- the attached financial statements and notes comply with the Corporations Act 2001, the Accounting Standards, the Corporations Regulations 2001 and other mandatory professional reporting requirements;
- the attached financial statements and notes comply with International Financial Reporting Standards as issued by the International Accounting Standards Board as described in note 1 to the financial statements;
- the attached financial statements and notes give a true and fair view of the Group's financial position as at 30 June 2022 and of its performance for the financial year ended on that date; and
- there are reasonable grounds to believe that the Company will be able to pay its debts as and when they become due and payable.

The directors have been given the declarations required by section 295A of the Corporations Act 2001.

Signed in accordance with a resolution of directors made pursuant to section 295(5)(a) of the Corporations Act 2001.

On behalf of the directors

David Mason Director

30 September 2022 Brisbane



Tel: +61 7 3237 5999 Fax: +61 7 3221 9227 www.bdo.com.au Level 10, 12 Creek St Brisbane QLD 4000 GPO Box 457 Brisbane QLD 4001 Australia

# INDEPENDENT AUDITOR'S REPORT

To the members of NewPeak Metals Limited

# Report on the Audit of the Financial Report

## Opinion

We have audited the financial report of NewPeak Metals Limited (the Company) and its subsidiaries (the Group), which comprises the consolidated statement of financial position as at 30 June 2022, the consolidated statement of profit or loss and other comprehensive income, the consolidated statement of changes in equity and the consolidated statement of cash flows for the year then ended, and notes to the financial report, including a summary of significant accounting policies and the directors' declaration.

In our opinion the accompanying financial report of the Group, is in accordance with the *Corporations Act 2001*, including:

- (i) Giving a true and fair view of the Group's financial position as at 30 June 2022 and of its financial performance for the year ended on that date; and
- (ii) Complying with Australian Accounting Standards and the Corporations Regulations 2001.

# Basis for opinion

We conducted our audit in accordance with Australian Auditing Standards. Our responsibilities under those standards are further described in the *Auditor's responsibilities for the audit of the Financial Report* section of our report. We are independent of the Group in accordance with the *Corporations Act 2001* and the ethical requirements of the Accounting Professional and Ethical Standards Board's APES 110 *Code of Ethics for Professional Accountants (including Independence Standards)* (the Code) that are relevant to our audit of the financial report in Australia. We have also fulfilled our other ethical responsibilities in accordance with the Code.

We confirm that the independence declaration required by the *Corporations Act 2001*, which has been given to the directors of the Company, would be in the same terms if given to the directors as at the time of this auditor's report.

We believe that the audit evidence we have obtained is sufficient and appropriate to provide a basis for our opinion.



# Material uncertainty related to going concern

We draw attention to Note 1 in the financial report which describes the events and/or conditions which give rise to the existence of a material uncertainty that may cast significant doubt about the group's ability to continue as a going concern and therefore the group may be unable to realise its assets and discharge its liabilities in the normal course of business. Our opinion is not modified in respect of this matter.

# Key audit matters

Key audit matters are those matters that, in our professional judgement, were of most significance in our audit of the financial report of the current period. These matters were addressed in the context of our audit of the financial report as a whole, and in forming our opinion thereon, and we do not provide a separate opinion on these matters. In addition to the matter described in the *Material uncertainty* related to going concern section, we have determined the matters described below to be the key audit matters to be communicated in our report.

# Recoverability of exploration and evaluation assets

## Key audit matter

Refer to Note 11 in the financial report The Group has capitalised exploration and evaluation assets in relation to the application of the Group's accounting policy for exploration and evaluation assets. The recoverability of exploration and evaluation assets is a key audit matter due to:

- The significance of the total balance; and
- The level of procedures undertaken to evaluate management's application of the requirements of AASB 6 Exploration for and Evaluation of Mineral Resources ('AASB 6') in light of any indicators of impairment that may be present.

## How the matter was addressed in our audit

Our procedures included, but are not limited to the following:

- Obtaining evidence that the Group has valid rights to explore in the areas represented by the capitalised exploration and evaluation expenditure by obtaining supporting documentation such as licence agreements and also considering whether the Group maintains the tenements in good standing;
- Tested a sample of capitalised exploration expenditure during the year to ensure it meets the recognition criteria under AASB 6;
- Making enquiries of management with respect to the status
  of ongoing exploration programs in the respective areas of
  interest and assessing the Group's cash flow forecast for
  the level of budgeted spend on exploration projects and
  held discussions with management as to their intentions
  and strategy;
- Enquiring of management, reviewing ASX announcements and reviewing directors' minutes to ensure that the Group had not decided to discontinue activities in any applicable areas of interest and to assess whether there are any other facts or circumstances that existed to indicate impairment testing was required.



# Classification and carrying value of investments accounted for using the equity method

# Key audit matter

# Refer to Note 10 of the financial report.

The Group holds investments in associates accounted for using the equity method.

The classification of each asset as an associate and measurement thereof is a key audit matter due to:

- the level of judgement management were required to make in assessing the classification of the investment;
- the significance of the closing balance;
- the significance of the share of loss of associates.

#### How the matter was addressed in our audit

Our audit procedures, amongst others, included:

- Evaluating management's assessment of whether significant influence existed;
- Agreeing the Group's share of associate losses to the audited financial reports of the associate's and assessing the adequacy of the disclosures;
- Reviewing the financial information of the associate including assessing whether the accounting policies of the associates were consistent with Newpeak Metals Limited;
- Recalculating the impairment recorded by reference to the fair value of the investments based on quoted prices in active markets;
- Reviewing the adequacy of the disclosures of in the financial report.

# Other information

The directors are responsible for the other information. The other information comprises the information in the Group's annual report for the year ended 30 June 2022, but does not include the financial report and the auditor's report thereon.

Our opinion on the financial report does not cover the other information and we do not express any form of assurance conclusion thereon.

In connection with our audit of the financial report, our responsibility is to read the other information and, in doing so, consider whether the other information is materially inconsistent with the financial report or our knowledge obtained in the audit or otherwise appears to be materially misstated.

If, based on the work we have performed, we conclude that there is a material misstatement of this other information, we are required to report that fact. We have nothing to report in this regard.

## Responsibilities of the directors for the Financial Report

The directors of the Company are responsible for the preparation of the financial report that gives a true and fair view in accordance with Australian Accounting Standards and the *Corporations Act 2001* and for such internal control as the directors determine is necessary to enable the preparation of the financial report that gives a true and fair view and is free from material misstatement, whether due to fraud or error.



In preparing the financial report, the directors are responsible for assessing the ability of the group to continue as a going concern, disclosing, as applicable, matters related to going concern and using the going concern basis of accounting unless the directors either intend to liquidate the Group or to cease operations, or has no realistic alternative but to do so.

# Auditor's responsibilities for the audit of the Financial Report

Our objectives are to obtain reasonable assurance about whether the financial report as a whole is free from material misstatement, whether due to fraud or error, and to issue an auditor's report that includes our opinion. Reasonable assurance is a high level of assurance, but is not a guarantee that an audit conducted in accordance with the Australian Auditing Standards will always detect a material misstatement when it exists. Misstatements can arise from fraud or error and are considered material if, individually or in the aggregate, they could reasonably be expected to influence the economic decisions of users taken on the basis of this financial report.

A further description of our responsibilities for the audit of the financial report is located at the Auditing and Assurance Standards Board website at:

https://www.auasb.gov.au/admin/file/content102/c3/ar1\_2020.pdf

This description forms part of our auditor's report.

# Report on the Remuneration Report

## Opinion on the Remuneration Report

We have audited the Remuneration Report included on pages 13 to 19 of the directors' report for the year ended 30 June 2022.

In our opinion, the Remuneration Report of NewPeak Metals Limited, for the year ended 30 June 2022, complies with section 300A of the *Corporations Act 2001*.

# Responsibilities

The directors of the Company are responsible for the preparation and presentation of the Remuneration Report in accordance with section 300A of the *Corporations Act 2001*. Our responsibility is to express an opinion on the Remuneration Report, based on our audit conducted in accordance with Australian Auditing Standards.

**BDO Audit Pty Ltd** 

my youdall

BDO

T J Kendall Director

Brisbane, 30 September 2022

# NewPeak Metals Limited Shareholder information 30 June 2022



The shareholder information set out below was applicable as at 12 September 2022.

# Distribution of equitable securities

Analysis of number of equitable security holders by size of holding:

	Ordinary:	Ordinary shares	
		% of total	
	Number	shares	
	of holders	issued	
1 to 1,000	45	-	
1,001 to 5,000	8	-	
5,001 to 10,000	58	0.01	
10,001 to 100,000	506	0.31	
100,001 and over	2,280	99.68	
	2,897	100.00	
Holding less than a marketable parcel	1,385_	2.47	

# **Equity security holders**

Twenty largest quoted equity security holders

The names of the twenty largest security holders of quoted equity securities are listed below:

	Ordinary:	shares
		% of total
		shares
	Number held	issued
DGR Global Limited	755,896,372	8.54
BNP Paribas Nominees Pty Ltd Acf Clearstream	459,681,991	5.19
Mr David Joseph Mason	349,918,929	3.95
Ms Chunyan Niu	290,482,488	3.28
Mr Neil Francis Stuart	207,596,478	2.34
Fairground Pty Ltd	178,601,771	2.02
Orca Capital Gmbh	154,495,178	1.74
HSBC Custody Nominees (Australia) Limited	118,845,043	1.34
Citicorp Nominees Pty Limited	112,693,208	1.27
Vitalstatistix Pty Limited - The Geriatrix A/C	101,810,942	1.15
Mr Marcelo Sanchez & Mr Ramiro Sanchez Del Gesso	96,054,267	1.08
Alkat Pty Limited - Bowen Welsh	90,000,000	1.02
Brian Moller	82,114,357	0.93
Sunstone Metals Limited	81,690,362	0.92
Havelock Mining Investment Ltd	79,054,545	0.89
White Lotus Solutions Pty Ltd - White Family Super Fund A/C	70,000,000	0.79
R R Lawson & Co Pty Limited - Lawson Super Fund A/C	69,000,000	0.78
Rothstein Pty Limited - The Roth A/C	63,416,465	0.72
Mrs Shiva Dustdar	60,000,000	0.68
Samuel Holdings Pty Ltd - Samuel Discretionary A/C	57,841,416	0.65
	3,479,193,812	39.28

Unquoted equity securities

There are no unquoted equity securities.



## **Substantial holders**

Substantial holders in the Company are set out below:

	Ordinary shares	
	Number held	% of total shares issued
DGR Global Limited	755,896,372	8.54
BNP Paribas Nominees Pty Ltd Acf Clearstream	459,681,991	5.19

## Voting rights

The voting rights attached to ordinary shares are set out below:

# Ordinary shares

On a show of hands every member present at a meeting in person or by proxy shall have one vote and upon a poll each share shall have one vote.

There are no other classes of equity securities.

# **Tenements**

As at the date of this report, the Group has an interest in the following tenements.

# Argentina

Tenement	Tenement name	Project	Current holder	% interest	Expiry date
437.209/TCE/17	Cachi Norte	CACHI	Tres Cerros Exploraciones SRL	35	17/11/2024
431.870/CL/15	Cachi	CACHI	Tres Cerros Exploraciones SRL	35	03/12/2023
401.671/MS/07	Sierra Morena Sur	CACHI	Tres Cerros Exploraciones SRL	35	Mine Category; no expiration
440.582/E/19	Tejedor	CACHI	EXCARB S.A.	100	No date until granted
440.580/E/19	Las Lajas 1	CACHI	EXCARB S.A.	100	No date until granted
440.581/E/19	Las Lajas 2	CACHI	EXCARB S.A.	100	No date until granted
422.545/LEE/10	Cañadón Agustín	PROAR	EXCARB S.A.	100	No date until granted
427.016/DG/11	La Linda	PROAR	EXCARB S.A.	100	Mine Category; no expiration
427.952/DG/11	La Rosita Norte	PROAR	EXCARB S.A.	100	Mine Category; no expiration
1124623-T-12	Las Opeñas	LAS OPEÑAS	Genesis Minerals ARG	51	Mine Category; no expiration
14-bis-H-46	San Judas Tadeo	LAS OPEÑAS	Sebastian Peluc	100	Mine Category; no expiration
Finland					
Tenement	Tenement Name	Project	Current Holder	% interest	Expiry date
ML2014:0098-02	Hopeavouri	Hopeavouri	NewPeak Finland Oy	100	01/09/2024
ML2016:0011-01	Hopeavouri 4	Hopeavouri	NewPeak Finland Oy	100	Awaiting granting
ML2016:0009-01	Järvenpää 1	Järvenpää	NewPeak Finland Oy	100	Awaiting granting
ML2016:0013-01	Lavajärvi 1	Lavajärvi	NewPeak Finland Oy	100	Awaiting granting
ML2016:0014-01	Metsäkylä 1	Metsäkylä	NewPeak Finland Oy	100	Awaiting granting
ML2016:0010-01	Isovesi 1	Isovesi	NewPeak Finland Oy	100	01/09/2024
ML2016:0012-01	Kalliojärvi 1	Kalliojärvi	NewPeak Finland Oy	100	01/09/2024
ML2018:0118	Somero	Somero	Kultatie Oy (Nortec JV)	100	24/06/2022. Extension application filed
ML2017:0068	Palikkala	Somero	Kultatie Holding Oy	100	12/11/2022
ML2018:0001	Perämäki	Somero	Kultatie Oy (Nortec JV)	100	Awaiting granting
ML2018:0083	Luutasuo	Forssa	Kultatie Holding Oy	100	Awaiting granting

# NewPeak Metals Limited Shareholder information 30 June 2022



# Sweden

Tenement	Tenement name	Project	Current holder	% interest	Expiry date
2018:15	Gubbo	Tungsten	NewPeak Sweden Oy	100	19/01/2026
2018:18	Gänsen	Tungsten	NewPeak Sweden Oy	100	31/01/2026
2018:26	Högfors	Tungsten	NewPeak Sweden Oy	100	12/02/2026
2018:17	Hörken	Tungsten	NewPeak Sweden Oy	100	29/01/2026
2018:39	Sandudden	Tungsten	NewPeak Sweden Oy	100	07/03/2026
2018:21	Yxsjöberg	Tungsten	NewPeak Sweden Oy	100	01/02/2026
2019:38	Yxsjöberg nr 200	Tungsten	NewPeak Sweden Oy	100	27/03/2024
2018:38	Baggetorp	Tungsten	Sotkamo Silver AB	100	06/03/2026
New Zealand					
Tenement EP 60733 EPA 60677.01	<i>Tenement name</i> Raggedy Range Garibaldi	<i>Project</i> Gold (Au) Gold (Au)	Current holder NPM NZ NPM NZ	% interest 100 100	Expiry date 04/08/2027 Under application